REPORT NUMBER: NCAP-CAL-20-016

NEW CAR ASSESSMENT PROGRAM (NCAP) FRONTAL BARRIER IMPACT TEST

Toyota Motor Manufacturing, Indiana, INC 2020 Toyota Highlander Five Door SUV

NHTSA No: M20205100

PREPARED BY: CALSPAN CORPORATION P.O. BOX 400 BUFFALO, NEW YORK 104625



November 6, 2020

FINAL REPORT

PREPARED FOR:

U. S. DEPARTMENT OF TRANSPORTATION
NATIONAL HIGHWAY TRAFFIC SAFETY ADMINISTRATION
OFFICE OF CRASHWORTHINESS STANDARDS
1200 NEW JERSEY AVE SE, ROOM W43-410
WASHINGTON, D.C. 20590

This final test report was prepared for the U.S. Department of Transportation, National Highway Traffic Administration, in response to Contract Number 693JJ919D000005.

This publication is distributed by the U.S. Department of Transportation, National Highway Traffic Safety Administration, in the interest of information exchange. The opinions, findings and conclusions expressed in this publication are those of the author(s) and not necessarily those of the Department of Transportation or the National Highway Traffic Safety Administration. The United States Government assumes no liability for its contents or use thereof.

If trade or manufacturers' names or products are mentioned it is only because they are considered essential to the object of the publication and should not be construed as an endorsement. The United States Government does not endorse products or manufacturers.

| Prepared by: | | | November 6, 2020 |
|-----------------|--|---------|------------------|
| | Matthew Pronko, Test Engineer | | |
| Approved by: | Vanessa Hansen | Date: _ | November 6, 2020 |
| | Vanessa Hansen, Operations Manager | | |
| | | | |
| | | | |
| EINAL DEDO | RT ACCEPTANCE BY OCWS: | | |
| FINAL REPOR | ACCEPTANCE BY OCWS. | | |
| | | | |
| | | | |
| Division Chief, | New Car Assessment Program | | |
| NHTSA, Office | e of Crashworthiness Standards | | |
| | | | |
| Date: | | | |
| | | | |
| | | | |
| | | | |
| | ar Assessment Program e of Crashworthiness Standards | | |
| MITIOA, OIIICE | oi Orashworthingss Standards | | |
| Б., | | | |
| Date: | | | |

TECHNICAL REPORT DOCUMENTATION PAGE

| 1. Report No. | 2. Government Accession No. | 3. Recipient's Catalog No. | | |
|--|-----------------------------|--|--|--|
| NCAP-CAL-20-016 | | | | |
| 4. Title and Subtitle | | 5. Report Date | | |
| Final Report of New Car Assessi | ment Program | November 6, 2020 | | |
| Frontal Impact Testing of a | | 6. Performing Organization Code | | |
| 2020 Toyota Highlander SUV | | CAL | | |
| NHTSA No.: M20205100 | | One | | |
| 7. Author(s) | | 8. Performing Organization Report No. | | |
| Matthew Pronko, Test Engineer | | CAL-DOT-2020-0016 | | |
| Vanessa Hansen, Operations Ma | anager | | | |
| 9. Performing Organization Name a | nd Address | 10. Work Unit No. | | |
| Calspan Corporation | | | | |
| Transportation Test Operation | ns | 11. Contract or Grant No. | | |
| P.O. Box 400 | | 693JJ919D000005 | | |
| Buffalo, New York 104625 | | | | |
| 12. Sponsoring Agency Name and | Address | 13. Type of Report and Period Covered: | | |
| U.S. Department of Transportation | on | Final Test Report | | |
| National Highway Traffic Safety Administration | | August 10, 2020 - November 6, 2020 | | |
| Office of Crashworthiness Stand | | | | |
| 1200 New Jersey Ave., SE, Room | m W43-410 | 14. Sponsoring Agency Code | | |
| Washington, D.C. 20590 | | NRM-110 | | |

15. Supplementary Notes

16. Abstract

A 56.30 km/h (35 mph), NCAP frontal rigid barrier impact test was conducted on a 2020 Toyota Highlander SUV in accordance with the specifications of the Office of Crashworthiness Standards Laboratory Procedure for NCAP Full Frontal Rigid Barrier Impact Testing. This test was conducted to obtain data related to FMVSS Nos. 208, 212, 219 (partial), 301, and 305 performance. The test was conducted at Calspan Corporation's Transportation Test Operations facility in Buffalo, New York on August 10, 2020.

The impact velocity of the vehicle was 56.25 km/h, and the ambient temperature at the barrier face at the time of impact was 21°C. The target vehicle post-test maximum crush was 434 mm at C4 to the right side of the front bumper. The test vehicle's occupant performance data is as follows:

| Measurement Description | Units | | r ATD No. 142) | Passenger ATD (Serial No. 139) | | |
|---|-------|-----------|-------------------|-----------------------------------|-----------|--|
| · | | Threshold | Result | Threshold | Result | |
| Head Injury Criteria (HIC ₁₅) | | 700 | 292.498 | 700 | 328.030 | |
| Maximum Chest Compression | mm | 63 | -29.280 | 52 | -15.301 | |
| Nij | | 1 | 0.382 | 1 | 0.284 | |
| Neck Tension | N | 4,170 | 1542.619 | 2,620 | 798.060 | |
| Neck Compression | N | 4,000 | -245.639 | 2,520 | -402.015 | |
| Left Femur Force | Ν | 10,008 | -1428.248 | 6,805 | -2426.356 | |
| Right Femur Force | N | 10,008 | -1082.209 | 6,805 | -1437.981 | |

17. Key Words 18. Distribution Statement 56.3 km/h (35 mph) Full Frontal Rigid Barrier Impact Test Copies of this report are available from: New Car Assessment Program (NCAP) National Highway Traffic Safety Administration **Technical Information Services Division** 1200 New Jersey Ave, SE Washington, DC 20590 19. Security Class. (of this report) 20. Security Class. (of this page) 21. No. of Pages 22. Price **UNCLASSIFIED UNCLASSIFIED** 169

Form DOT F1700.7 (8-69)

TABLE OF CONTENTS

| <u>Section</u> | | <u>Page</u> |
|----------------------|--|-------------|
| 1 | Purpose and Summary of the Test | 1-1 |
| 2 | Occupant and Vehicle Information / Data Sheets | 2-1 |
| | | |
| <u>Data</u> Sheet | | <u>Page</u> |
| 1 | General Test and Vehicle Parameter Data | 2-2 |
| 2 | Seat Adjustment, Fuel System, and Steering Wheel Data | 2-6 |
| 3 | Dummy Longitudinal Clearance Dimensions | 2-8 |
| 4 | Dummy Lateral Clearance Dimensions | 2-9 |
| 5 | Seat Belt Positioning Data | 2-10 |
| 6 | High-Speed Camera Locations and Data | 2-11 |
| 7 | Vehicle Accelerometer Locations | 2-13 |
| 8 | Photographic Reference Target Locations | 2-14 |
| 9 | Load Cell Locations on Fixed Barrier | 2-15 |
| 10 | Test Vehicle Summary of Results | 2-16 |
| 11 | Post-Test Observations | 2-17 |
| 12 | Vehicle Profile Measurements | 2-18 |
| 13 | Accident Investigation Division Data | 2-20 |
| 14 | Vehicle Intrusion Measurements | 2-21 |
| 15 | Summary of Indicant FMVSS No.212 and FMVSS No.219 (Partial) Data | 2-23 |
| 16 | FMVSS 301 Barrier Impact & Static Rollover Results | 2-25 |
| 17 | Dummy/Vehicle Temperature Stabilization Chart | 2-26 |
| | | |
| <u>Appendix</u> | | <u>Page</u> |
| Α | Photographs | A-1 |
| В | Dummy Response Data Traces | B-1 |
| С | Dummy Calibration and Performance Verification Data | C-1 |
| D | Test Equipment and Instrumentation Calibration | D-1 |

SECTION 1

PURPOSE AND SUMMARY OF TEST

PURPOSE

This 56.3 km/h frontal barrier impact test is part of the Vehicle Barrier Impact Testing Program sponsored by the National Highway Traffic Safety Administration (NHTSA) under Contract No. 693JJ919D000005. The purpose of this test was to obtain vehicle crashworthiness and occupant restraint system performance data for consumer information purposes.

The 56.3 km/h frontal barrier impact test was conducted in accordance with the Office of Crashworthiness Standards Laboratory Procedure for NCAP Full Frontal Rigid Barrier Impact Testing.

SUMMARY

A load cell barrier consisting of 128 load cells was impacted by a 2020 Toyota Highlander SUV at a velocity of 56.25 km/h. The test was performed at Calspan Corporation's Transportation Test Operations facility in Buffalo, New York on August 10, 2020. Pre- and post-test photographs of the vehicle and dummies to document the test can be found in Appendix A. One real-time camera and 16 high-speed cameras were used to document the frontal barrier impact event. Camera locations and other pertinent camera information can be found in Data Sheet 6 of this report.

One Part 572E, 50th percentile male anthropomorphic test device (ATD), was placed in the driver seating position and one Part 572O 5th percentile female ATD was placed in the right-front passenger seating position according to dummy placement instructions specified in the Laboratory Procedure for NCAP Full Frontal Rigid Barrier Impact Testing. Both ATDs were fully instrumented with head, chest and pelvis tri-axial accelerometers, chest displacement potentiometers, upper neck transducers, femur load cells, and lower leg instrumentation. Seat belt load cells were not installed on the driver's and passenger's lap and shoulder belts to measure dummy torso and pelvic section loading per OEM request. The driver (position 1) ATD (Serial No. 142) and the right-front passenger (position 2) ATD (Serial No. 139) were qualified prior to this test. Certification details, along with instrumentation calibration data, can be found in Appendix C of this report.

The 486 channels of data were recorded on an on-board data acquisition system. Appendix B contains the vehicle, load cell barrier and dummy response data traces.

There was 100 percent windshield retention and no intrusion into the protected zone of the windshield during the event. There was a total of 0.0 grams of stoddard solvent leakage after the event or during any phase of the static rollover. The maximum static crush of the vehicle was 434 mm and both driver and passenger side doors remained closed during the impact event and were operable after the impact.

The driver's visible contact points were as follows: The driver's head contacted the frontal airbag and then the head restraint. The upper torso contacted the frontal airbag. Both knees contacted the knee air bag.

The passenger's visible contact points were as follows: The passenger's head contacted the frontal airbag and then the head restraint. The upper torso contacted the frontal airbag. Both knees contacted the glove box.

The occupant data is summarized below.

| ATD Position | HIC ₁₅ | Nij | Neck Tension (N) | Neck Comp. (N) | 3ms Chest Clip (Gs) | Chest Disp. (mm) | Left Femur (N) | Right Femur (N) |
|------------------------------|-------------------|-------|------------------------|-------------------|------------------------------|------------------------|----------------------|-----------------------|
| Driver (50 th) | 292.498 | 0.382 | 1542.619 | -245.639 | 47.248 | -29.280 | -1428.248 | -1082.209 |
| Passenger (5 th) | 328.030 | 0.284 | 798.060 | -402.015 | 48.577 | -15.301 | -2426.356 | -1437.981 |

GENERAL COMMENTS:

- 1. P1 (Driver) serial number 142
- 2. P2 (Passenger) serial number 139
- 3. Seatbelt load cells were not used for Driver or Passenger

Data Anomalies:

 Driver Left Foot AFT Z Acceleration – Accelerometer was inadvertently mounted in the Yaxis

SECTION 2

OCCUPANT AND VEHICLE INFORMATION / DATA SHEETS

This section contains information reporting for the following Data Sheets:

Data Sheet No. 1 – General Test and Vehicle Parameter Data

Data Sheet No. 2 - Seat Adjustment, Fuel System, and Steering Wheel Data

Data Sheet No. 3 – Dummy Longitudinal Clearance Dimensions

Data Sheet No. 4 – Dummy Lateral Clearance Dimensions

Data Sheet No. 5 – Seat Belt Positioning Data

Data Sheet No. 6 - High-Speed Camera Locations and Data

Data Sheet No. 7 – Vehicle Accelerometer Locations

Data Sheet No. 8 – Photographic Reference Target Locations

Data Sheet No. 9 - Load Cell Locations on Fixed Barrier

Data Sheet No. 10 – Test Vehicle Summary of Results

Data Sheet No. 11 – Post-Test Observations

Data Sheet No. 12 - Vehicle Profile Measurements

Data Sheet No. 13 – Accident Investigation Division Data

Data Sheet No. 14 – Vehicle Intrusion Measurements

Data Sheet No. 15 - Summary of Indicant FMVSS No. 212 and FMVSS No. 219 (Partial)

Data Sheet No. 16 – FMVSS 301 Barrier Impact and Static Rollover Results

Data Sheet No. 17 – Dummy/Vehicle Temperature Stabilization Chart

DATA SHEET NO. 1 GENERAL TEST AND VEHICLE PARAMETER DATA

Test Vehicle:2020 Toyota Highlander SUVNHTSA No.:M20205100Test Program:NCAP Frontal Barrier Impact TestTest Date:8/10/2020

TEST VEHICLE INFORMATION AND OPTIONS

| NHTSA No. | M20205100 |
|-----------------------------|-------------------|
| Model Year | 2020 |
| Make | Toyota |
| Model | Highlander |
| Body Style | SUV |
| VIN | 5TDCZRBH7LS505321 |
| Body Color | Silver |
| Odometer Reading (km /mi) | 62 miles |
| Engine Displacement (L) | 3.5 |
| Type / No. Cylinders | V6 |
| Engine Placement | Transverse |
| Transmission Type | Automatic |
| Transmission Speeds | 8-Speed |
| Overdrive | Yes |
| Final Drive | All Wheel Drive |
| Roof Rack | No |
| Sunroof / T-Top | No |
| Running Boards | No |
| Tilt Steering Wheel | Yes |
| Power Seats | Yes |
| Anti-Lock Brakes (ABS) | Yes |
| Automatic Door Locks (ADLs) | Yes |

| Traction Control System (TCS) | Yes |
|---------------------------------|-----|
| Power Steering | Yes |
| Power Window Auto-Reverse | No |
| Driver Frontal Airbag | Yes |
| Driver Curtain Airbag | Yes |
| Driver Head/Torso Airbag | No |
| Driver Torso Airbag | No |
| Driver Torso/Pelvis Airbag | Yes |
| Driver Pelvis Airbag | No |
| Driver Knee Airbag | Yes |
| Front Pass. Frontal Airbag | Yes |
| Front Pass. Curtain Airbag | Yes |
| Front Pass. Head/Torso Airbag | No |
| Front Pass. Torso Airbag | No |
| Front Pass. Torso/Pelvis Airbag | Yes |
| Front Pass. Pelvis Airbag | No |
| Front Pass. Knee Airbag | No |
| Driver Pretensioner | Yes |
| Driver Load Limiter | Yes |
| Front Pass. Pretensioner | Yes |
| Front Pass. Load Limiter | Yes |
| Passenger Cushion Airbag | Yes |

Does owner's manual provide instructions to turn off automatic door locks?

Yes

DATA FROM CERTIFICATION LABEL

| Manufactured By | Toyota Motor Manufacturing, Indiana, INC. | | | |
|---------------------|---|--|--|--|
| Date of Manufacture | 02/20 | | | |

| GVWR (kg) | 2690 |
|-----------------|------|
| GAWR Front (kg) | 1635 |
| GAWR Rear (kg) | 1635 |

VEHICLE SEATING AND WEIGHT CAPACITY DATA

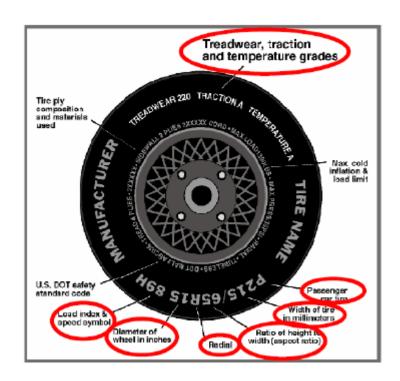
| Measured Parameter | Front | Rear | Third | Total |
|-------------------------|--------|-------|-------|-------|
| Type of Seats | Bucket | Bench | Bench | |
| Number of Occupants | 2 | 3 | 3 | 8 |
| Capacity Wt. (VCW) (kg) | | | | 622* |
| Cargo Wt. (RCLW) (kg) | | | | 93.68 |

^{*}Vehicle had a load reduction of 8kg

DATA SHEET NO. 1 ... (CONTINUED) GENERAL TEST AND VEHICLE PARAMETER DATA

Test Vehicle:2020 Toyota Highlander SUVNHTSA No.:M20205100Test Program:NCAP Frontal Barrier Impact TestTest Date:8/10/2020

Collect items circled in red, tire manufacturer, and tire name.



VEHICLE TIRE INFORMATION

| Measured Parameter | Front | Rear |
|-----------------------------|-------------------------------|-------------------------------|
| Maximum Tire Pressure (kPa) | 350 | 350 |
| Cold Pressure (kPa) | 250 | 250 |
| Recommended Tire Size | 235/65R18 | 235/65R18 |
| Tire Size on Vehicle | 235/65R18 | 235/65R18 |
| Tire Manufacturer | Bridgestone | Bridgestone |
| Tire Model | Alenza | Alenza |
| Treadwear | 500 | 500 |
| Traction | A | A |
| Temperature Grades | A | A |
| Tire Plies Sidewall | 2 Polyester | 2 Polyester |
| Tire Plies Body | 2 Polyester, 2 Steel, 1 Nylon | 2 Polyester, 2 Steel, 1 Nylon |
| Load Index / Speed Symbol | 106V | 106V |
| Tire Material | Rubber | Rubber |
| DOT Safety Code Left | IW2LMALA14419 | IW2LMALA14619 |
| DOT Safety Code Right | IW2LMALA10120 | IW2LMALA10120 |

DATA SHEET NO. 1 ... (CONTINUED) GENERAL TEST AND VEHICLE PARAMETER DATA

Test Vehicle:2020 Toyota Highlander SUVNHTSA No.:M20205100Test Program:NCAP Frontal Barrier Impact TestTest Date:8/10/2020

TEST VEHICLE WEIGHTS

| | Unito | Units As Delivered Weights (UVW) | | As Tested Weights (ATW) | | | |
|--------|--------|----------------------------------|-----------|-------------------------|------------|-----------|-------|
| | Ullits | Front Axle | Rear Axle | Total | Front Axle | Rear Axle | Total |
| Left | kg | 552 | 436 | | 612 | 491 | |
| Right | kg | 546 | 414 | | 547 | 511 | |
| Ratio | % | 56 | 44 | | 54 | 46 | |
| Totals | kg | 1098 | 850 | 1948 | 1159 | 1002 | 2161 |

TARGET TEST WEIGHT CALCULATION

| Measured Parameter | Units | Value | |
|---|-------|---------|---------|
| Total Delivered Weight (UVW) | kg | 1948 | (A) |
| Weight of 1 P572E ATD & 1 P572O ATD | kg | 142 | (B) |
| Rated Cargo / Luggage Weight (RCLW) | kg | 77.68 | (C) |
| Calculated Vehicle Target Weight (TVTW) | kg | 2167.68 | (A+B+C) |

TEST VEHICLE ATTITUDES AND CG

| Condition | Units | LF | RF | LR | RR | CG (aft of front axle) |
|--------------|-------|-----|-----|-----|-----|------------------------|
| As Delivered | mm | 886 | 887 | 900 | 908 | 1245 |
| As Tested | mm | 877 | 880 | 870 | 879 | 1323 |
| Post-Test | mm | 860 | 885 | 863 | 888 | |

GENERAL TEST VEHICLE DATA

| Measurement Description | Units | Value |
|---|-------|-------|
| Total Vehicle Wheel Base | mm | 2854 |
| Total Vehicle Length at Left Side | mm | 4889 |
| Total Vehicle Length at Centerline | mm | 4948 |
| Total Vehicle Length at Right Side | mm | 4889 |
| Weight of Ballast in Cargo Area | kg | 35.5 |
| Weight of Vehicle Components Removed | kg | 43 |
| Amount of Stoddard Solvent in Fuel Tank | L | 63.3 |

LIST OF COMPONENTS REMOVED TO MEET TEST WEIGHT:

| Trunk carpeting, jack, third row seats | | |
|--|--|--|
| | | |
| | | |

DATA SHEET NO.1 ... (CONTINUED) **GENERAL TEST AND VEHICLE PARAMETER DATA**

2020 Toyota Highlander SUV NHTSA No.: M20205100 Test Vehicle: Test Program: NCAP Frontal Barrier Impact Test 8/10/2020 Test Date:

TARGET VEHICLE STRUCTURAL MEASUREMENT

| No. | Description | Pre-Test |
|-----|---------------------------------------|----------|
| 1 | Total Length | 4948 |
| 2 | Total Width | 1907 |
| 3* | Bumper Top Height | 640 |
| 4* | Bumper Bottom Height | 506 |
| 5* | Longitudinal Member Top Height | 632 |
| 6 | Distance Between Longitudinal Members | 1044 |
| 7 | Longitudinal Member Width | 47 |
| 8* | Engine Top Height | 963 |
| 9* | Engine Bottom Height | 228 |
| 10 | Engine and Gearbox Width | 507 |
| 11 | Front Bumper-Engine Distance | 655 |
| 12* | Front Shock Absorber Fixing Height | 1002 |
| 13* | Bonnet Leading Edge Height | 1027 |
| 14 | Front Shock Absorber Fixing Width | 1237 |
| 15 | Front Bumper – Front Axle Distance | 984 |
| 16 | Front Axle – A Pillar Distance | 524 |
| 17 | A-Pillar – B-Pillar Distance | 1075 |
| 18 | B-Pillar – Rear Axle Distance | 1256 |
| 19 | B-Pillar – C-Pillar Distance | 1050 |
| 20* | Roof Sill Bottom Height | 1601 |
| 21* | Roof Sill Top Height | 1652 |
| 22* | Floor Sill Bottom Height | 394 |
| 23* | Floor Sill Top Height | 478 |

*Height Measurements are taken from the ground Note: All measurements are in millimeters

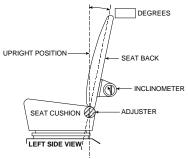
DATA SHEET NO. 2 SEAT ADJUSTMENT, FUEL SYSTEM, AND STEERING WHEEL DATA

Test Vehicle:2020 Toyota Highlander SUVNHTSA No.:M20205100Test Program:NCAP Frontal Barrier Impact TestTest Date:8/10/2020

NOMINAL DESIGN RIDING POSITION

The driver's seat back was set to the manufacturer's designated angle. The passenger's seat back was positioned in a similar manner as the driver's seat back. Seat back angles are measured at the headrest post bezel using a digital inclinometer.

| Seating Position | Degrees |
|---------------------------|---------|
| Driver Seat Back Angle | 1.2 |
| Passenger Seat Back Angle | 1.1 |



FRONT SEAT ASSEMBLY

SEAT FORE / AFT POSITIONS

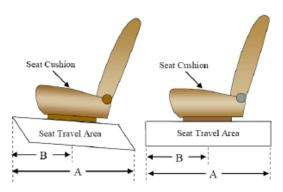
The driver's seat was positioned at the mid-point of fore/aft travel at its lowest position. The passenger's seat was positioned at the most forward position of fore/aft travel. Zero is defined as the forward most position.

| Seating Position | Total Fore / Aft Travel | Placed in Position # |
|------------------|-------------------------|----------------------|
| Driver Seat | 285 | 143 |
| Passenger Seat | 240 (0-24) | 0 |

SEAT BELT UPPER ANCHORAGE

The driver's seat belt anchorage was positioned according to the manufacturer's designated positioning for a 50th percentile adult male ATD. The passenger's seat belt anchorage was positioned according to the manufacturer's designated positioning for a 5th percentile adult female ATD. For this test zero is defined as the uppermost position.

| Seating Position | Total # of Positions | Placed in Position # |
|------------------|----------------------|----------------------|
| Driver Seat | 4 (0-3) | 0 |
| Passenger Seat | 4 (0-3) | 0 |



DATA SHEET NO. 2 ... (CONTINUED) SEAT ADJUSTMENT, FUEL SYSTEM, AND STEERING WHEEL DATA

Test Vehicle: 2020 Toyota Highlander SUV NHTSA No.: M20205100

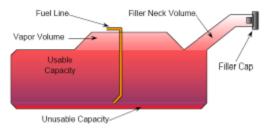
Test Program: NCAP Frontal Barrier Impact Test Test Date: 8/10/2020

FUEL TANK CAPACITY

| Description | Liters |
|------------------------------------|---------------|
| Usable Capacity of "Standard Tank" | 68.13 |
| Usable Capacity of "Optional Tank" | N/A |
| 92%-94% of Usable Capacity | 62.68 - 64.04 |
| Actual Amount of Solvent Used | 63.3 |
| 1/3 of Usable Capacity | 22.6 |

FUEL PUMP

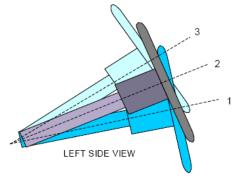
The vehicle is equipped with an electric fuel pump. The fuel filler neck is on the left side of the vehicle. The pump creates positive pressure in the fuel lines, pushing the gasoline to the engine. See form 1 for more information.



VEHICLE FUEL TANK ASSEMBLY

STEERING COLUMN ADJUSTMENT

Steering wheel and column adjustments are made so that the steering wheel hub is at the geometric center of the locus it describes when moved through its full range of motion. For angular measurements, a digital inclinometer was used to measure a plate which was placed across the steering wheel rim. A tape measure was used to measure the telescoping steering wheel travel.



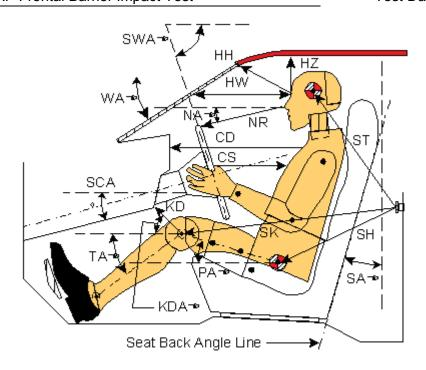
STEERING COLUMN ASSEMBLY

STEERING COLUMN POSITIONS

| Description | Degrees | Fore / Aft Position (mm) |
|-----------------------------------|---------|--------------------------|
| Lowermost position No. 1 | 22.0 | |
| Geometric center position No. 2 | 24.0 | |
| Uppermost position No. 3 | 26.2 | |
| Telescoping Steering Wheel Travel | | 58 |
| Test Position | 24.0 | 29 |

DATA SHEET NO. 3 DUMMY LONGITUDINAL CLEARANCE DIMENSIONS

Test Vehicle:2020 Toyota Highlander SUVNHTSA No.:M20205100Test Program:NCAP Frontal Barrier Impact TestTest Date:8/10/2020

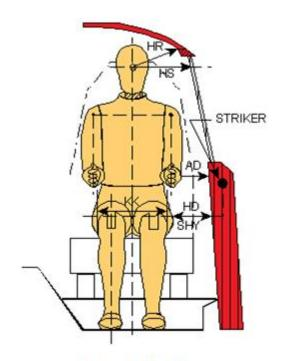


Left Side View

| Codo | Macaurament Decarintian | Driver (S | SN: 142) | Passengei | · (SN: 139) |
|------------------|------------------------------------|-------------|-----------|-------------|-------------|
| Code | Measurement Description | Length (mm) | Angle (°) | Length (mm) | Angle (°) |
| WA ^o | Windshield Angle | | 30.2 | | |
| SWAº | Steering Wheel Angle | | 23.7 | | |
| SCA ^o | Steering Column Angle | | 66.3 | | |
| SAº | Seat Back Angle (on headrest post) | | 1.2 | | 1.1 |
| HZ | Head to Roof (Z) | 230 | 90 | 245 | 0 |
| НН | Head to Header | 375 | 31.2 | 334 | 51.4 |
| HW | Head to Windshield | 668 | 0 | 657 | 0 |
| NR | Nose to Rim / Dash | 410 | 12.4 | 457 | 21.8 |
| CD | Chest to Dash | 544 | | 395 | |
| CS | Chest to Steering Hub | 315 | 2.1 | | |
| RA | Rim to Abdomen | 208 | 0 | | |
| KDL | Left Knee to Dash | 206 | 23.2 | 115 | 8.2 |
| KDR | Right Knee to Dash | 188 | 16.4 | 115 | 26.4 |
| PAº | Pelvic Angle | | 22.2 | | 19.3 |
| TAº | Tibia Angle | | 35.1 | | 53.2 |
| SK | Striker to Knee | 586 | 11.7 | 693 | 13.2 |
| ST | Striker to Head | 438 | 80.2 | 438 | 53.7 |
| SH | Striker to H-Point | 294 | 51.4 | 415 | 31.8 |

DATA SHEET NO. 4 DUMMY LATERAL CLEARANCE DIMENSIONS

Test Vehicle:2020 Toyota Highlander SUVNHTSA No.:M20205100Test Program:NCAP Frontal Barrier Impact TestTest Date:8/10/2020

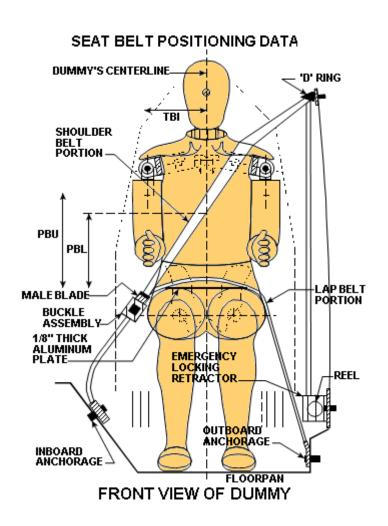


Front View

| Code | Description | Driver (mm) | Passenger (mm) |
|------|----------------------------------|----------------|-------------------|
| AD | Arm to Door | 150 | 101 |
| HD | H-Point to Door | 175 | 188 |
| HR | Head to Side Header | 248 | 288 |
| HS | Head to Side Window | 378 | 395 |
| KK | Knee to Knee | 330 | 165 |
| SHY | Striker to H-Point (Y Direction) | 265 | 305 |
| AA | Ankle to Ankle | 328 | 166 |

DATA SHEET NO. 5 SEAT BELT POSITIONING DATA

Test Vehicle: 2020 Toyota Highlander SUV NHTSA No.: M20205100
Test Program: NCAP Frontal Barrier Impact Test Test Date: 8/10/2020



SEAT BELT POSITIONING MEASUREMENTS

| Measurement Description | Units | Driver | Passenger |
|--|-------|--------|-----------|
| PBU — Top surface of reference to belt upper edge | mm | 365 | 315 |
| PBL — Top surface of reference to belt lower edge | mm | 270 | 235 |

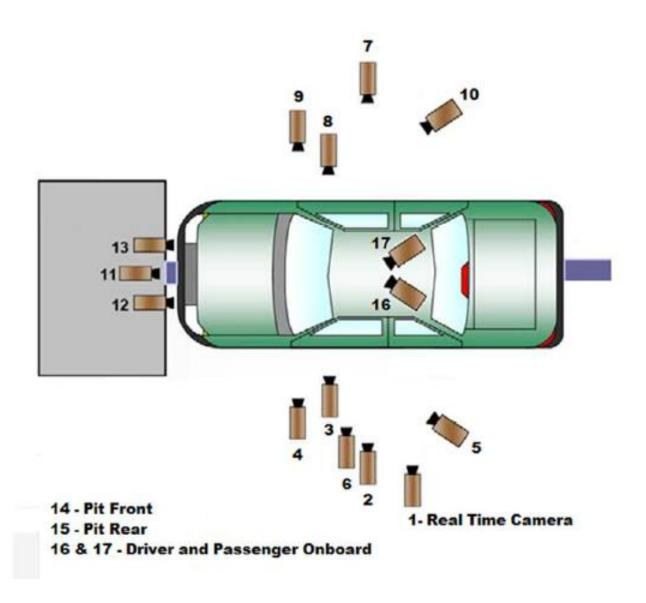
BELT LENGTH DATA

| Measurement Description | Units | Driver | Passenger |
|--|-------|--------|-----------|
| Shoulder belt length as measured on ATD | mm | 838 | 930 |
| Lap Belt Length as measured on ATD | mm | 700 | 760 |
| Remainder of belt on reel | mm | 962 | 910 |
| Total belt length for continuous webbing systems | mm | 2500 | 2600 |

DATA SHEET NO. 6 HIGH-SPEED CAMERA LOCATIONS AND DATA

Test Vehicle:2020 Toyota Highlander SUVNHTSA No.:M20205100Test Program:NCAP Frontal Barrier Impact TestTest Date:8/10/2020

CAMERA POSITIONS FOR FRONTAL IMPACTS



DATA SHEET NO. 6 ... (CONTINUED) HIGH-SPEED CAMERA LOCATIONS AND DATA

Test Vehicle:2020 Toyota Highlander SUVNHTSA No.:M20205100Test Program:NCAP Frontal Barrier Impact TestTest Date:8/10/2020

CAMERA LOCATIONS

| No. | Camera View | Location (mm) | | | Lens | Speed |
|-----|-------------------------------------|---------------|-------|-------|------|-------|
| NO. | Calliera view | Χ | Υ | Z | (mm) | (fps) |
| 1 | Real-Time Left Overall | - | - | - | | 60 |
| 2 | Left Overall | -2465 | -7805 | -1363 | 25 | 1000 |
| 3 | Driver Close-Up | -1779 | -7335 | -1457 | 50 | 1000 |
| 4 | Left Front Half | -1228 | -7042 | -1420 | 28 | 1000 |
| 5 | Left Angle | -4775 | -5059 | -2549 | 50 | 1000 |
| 6 | Steering Column | -1722 | -7603 | -2458 | 50 | 1000 |
| 7 | Right Overall | -2186 | 8355 | -1463 | 24 | 1000 |
| 8 | Passenger Close-Up | -1581 | 7407 | -1387 | 50 | 1000 |
| 9 | Right Front Half | -1126 | 6903 | -1425 | 28 | 1000 |
| 10 | Right Angle | -4774 | 4898 | -2556 | 50 | 1000 |
| 11 | Windshield | 1116 | 0 | -3471 | 12.5 | 1000 |
| 12 | Driver Windshield | 741 | -341 | -2732 | 25 | 1000 |
| 13 | Passenger Windshield | 741 | 437 | -2732 | 25 | 1000 |
| 14 | Pit Front | -1183 | 0 | 2614 | 12.5 | 1000 |
| 15 | Pit Rear | -2969 | 0 | 2686 | 12.5 | 1000 |
| 16 | Onboard Driver Airbag (Optional) | | | | 8 | 1000 |
| 17 | Onboard Passenger Airbag (Optional) | | | | 8 | 1000 |

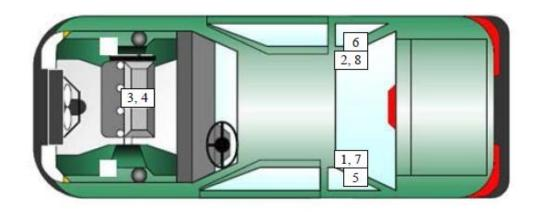
* COORDINATES: +X =forward of impact plane

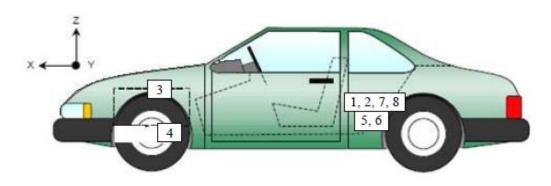
+Y = right of monorail center

+Z = into ground

DATA SHEET NO. 7 VEHICLE ACCELEROMETER LOCATIONS

Test Vehicle: 2020 Toyota Highlander SUV NHTSA No.: M20205100
Test Program: NCAP Frontal Barrier Impact Test Test Date: 8/10/2020





VEHICLE ACCELEROMETER PRE-TEST LOCATIONS

| No. | Accelerometer Location - | | Measurements (mm) | | |
|-----|--|------|-------------------|------|--|
| NO. | Acceleronieter Location | Χ | Y | Z | |
| 1 | Left Rear Accelerometer – X Direction | 2061 | -383 | 205 | |
| 2 | Right Rear Accelerometer – X Direction | 2060 | 382 | 206 | |
| 3 | Engine Top X | 3993 | 175 | -306 | |
| 4 | Engine Bottom X | 4153 | 239 | 442 | |
| 5 | Left Rear Accelerometer – Z Direction | 2061 | -383 | 205 | |
| 6 | Right Rear Accelerometer – Z Direction | 2060 | 382 | 206 | |
| 7 | Left Rear Accelerometer – X Direction Redundant | 2061 | -394 | 205 | |
| 8 | Right Rear Accelerometer – X Direction Redundant | 2060 | 372 | 204 | |

Reference Points: X – Rear Surface of Vehicle (+ forward)

Y – Vehicle Centerline (+ to right)

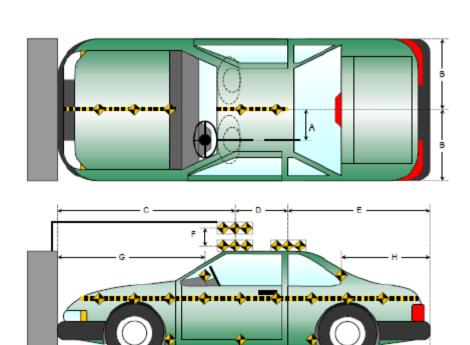
Z – Ground Plane (+ down)

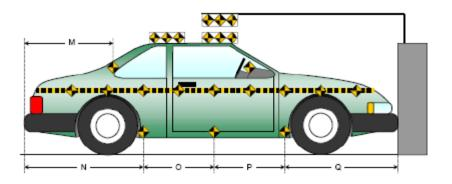
DATA SHEET NO. 8 PHOTOGRAPHIC REFERENCE TARGET LOCATIONS

Test Vehicle:2020 Toyota Highlander SUVNHTSA No.:M20205100Test Program:NCAP Frontal Barrier Impact TestTest Date:8/10/2020

| Item | Value |
|------|-------|
| Α | 357 |
| В | 954 |
| С | 2718 |
| D | 607 |
| Е | 1623 |
| F | 190 |
| G | 1779 |
| Τ | 1318 |
| | 1506 |
| J | 919 |
| K | 915 |
| L | 1608 |
| М | 1316 |
| Ν | 1608 |
| 0 | 923 |
| Р | 908 |
| Q | 1509 |

All units in millimeters





DATA SHEET NO. 9 LOAD CELL LOCATIONS ON FIXED BARRIER

Test Vehicle:2020 Toyota Highlander SUVNHTSA No.:M20205100Test Program:NCAP Frontal Barrier Impact TestTest Date:8/10/2020

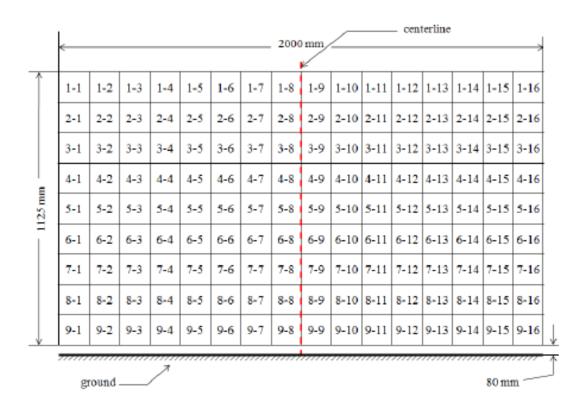


Figure 1 - Load Cell Locations on a 128-Load Cell Barrier with Plywood Height Extension* Please note above diagram is not actual representation of load cell barrier used.

DATA SHEET NO. 10 TEST VEHICLE SUMMARY OF RESULTS

Test Vehicle:2020 Toyota Highlander SUVNHTSA No.:M20205100Test Program:NCAP Frontal Barrier Impact TestTest Date:8/10/2020

INSTRUMENTATION

| Instrumentation | Number of Channels Collected |
|----------------------------------|------------------------------|
| Driver Dummy Accelerometers | 47 |
| Passenger Dummy Accelerometers | 47 |
| Vehicle Structure Accelerometers | 8 |
| Load Cell Barrier | 384 |
| Total | 486 |

CAMERA COVERAGE

| Type of Camera | Number Used in this Test |
|----------------------------|--------------------------|
| High-Speed Vehicle Onboard | 2 |
| High-Speed Offboard | 14 |
| Real-Time Panning | 1 |
| Total | 17 |

DATA SHEET NO. 11 POST-TEST OBSERVATIONS

Test Vehicle:2020 Toyota Highlander SUVNHTSA No.:M20205100Test Program:NCAP Frontal Barrier Impact TestTest Date:8/10/2020

TEST DUMMY INFORMATION AND CONTACT LOCATIONS

| Description | Driver | Passenger |
|-------------------------|-----------------------------------|------------------------------------|
| Dummy Type / Serial No. | P572E 50 th Male / 142 | P5720 5 th Female / 139 |
| Head Contact | Frontal Airbag & Headrest | Frontal Airbag & Headrest |
| Upper Torso Contact | Frontal Airbag | Frontal Airbag |
| Lower Torso Contact | None | None |
| Left Knee Contact | Knee Airbag | Glove Box |
| Right Knee Contact | Knee Airbag | Glove Box |

DOOR OPENING AND SEAT TRACK INFORMATION

| Description | Driver | Passenger | Other |
|--|----------------------|----------------------|----------------------|
| Locked / Unlocked Doors | Unlocked | Unlocked | |
| Front Door Opening | Closed & Operational | Closed & Operational | |
| Rear Door Opening | Closed & Operational | Closed & Operational | |
| Trunk/Hatch/Tailgate Opening | | | Closed & Operational |
| Seat Track Shift (mm) | 0 | 0 | |
| Seat Back Movement from Initial Position | None | None | |

^{**}NOTE: Indicate "No", "N/A, or "Yes" described

POST-TEST STRUCTURAL OBSERVATIONS

| Critical Areas of Performance | Observations and Conclusions | | |
|-------------------------------|--|--|--|
| Windshield Damage | Corners of hood penetrated windshield, cracks throughout | | |
| Window Damage | None | | |
| Other | None | | |

VEHICLE REBOUND FROM BARRIER

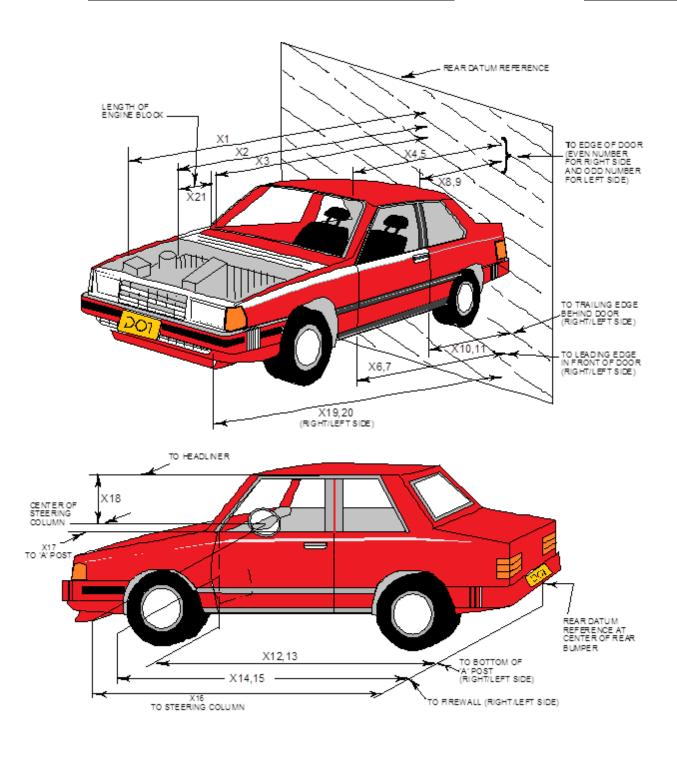
| Measured Parameter | Units | Value |
|--------------------|-------|-------|
| Left Side | mm | 1018 |
| Center | mm | 1055 |
| Right Side | mm | 1120 |
| Average | mm | 1064 |

SUPPLEMENTAL RESTRAINT SYSTEM INFORMATION

| Restraint Type | Driver | | Passenger | |
|-------------------------------------|-----------|----------|-----------|----------|
| Restraint Type | Installed | Deployed | Installed | Deployed |
| Front Airbag | Yes | Yes | Yes | Yes |
| Side Airbag 1 - Curtain | Yes | Yes | Yes | Yes |
| Side Airbag 2 - Torso/Pelvis Airbag | Yes | No | Yes | No |
| Knee Airbag | Yes | Yes | No | N/A |
| Seat Belt Pretensioner | Yes | Yes | Yes | Yes |
| Seat Belt Load Limiter | Yes | Yes | Yes | Yes |
| Other – Seat Cushion Airbag | | | Yes | Yes |

DATA SHEET NO. 12 VEHICLE PROFILE MEASUREMENTS

Test Vehicle: 2020 Toyota Highlander SUV NHTSA No.: M20205100
Test Program: NCAP Frontal Barrier Impact Test Test Date: 8/10/2020



DATA SHEET NO. 12 ... (CONTINUED) VEHICLE PROFILE MEASUREMENTS

Test Vehicle:2020 Toyota Highlander SUVNHTSA No.:M20205100Test Program:NCAP Frontal Barrier Impact TestTest Date:8/10/2020

| No. | Measurement Description | Pre-Test | Post-Test | Difference |
|-----|---|----------|-----------|------------|
| 1 | Total Length of Vehicle at Centerline | 4948 | 4531 | -417 |
| 2 | Rear Surface of Vehicle (RSOV) to Front of Engine | 4293 | 4102 | -191 |
| 3 | RSOV to Firewall | 3948 | 3926 | -22 |
| 4 | RSOV to Upper Leading Edge of Right Door | 3447 | 3447 | 0 |
| 5 | RSOV to Upper Leading Edge of Left Door | 3448 | 3446 | -2 |
| 6 | RSOV to Lower Leading Edge of Right Door | 3390 | 3387 | -3 |
| 7 | RSOV to Lower Leading Edge of Left Door | 3389 | 3391 | 2 |
| 8 | RSOV to Upper Trailing Edge of Right Door | 2370 | 2369 | -1 |
| 9 | RSOV to Upper Trailing Edge of Left Door | 2372 | 2368 | -4 |
| 10 | RSOV to Lower Trailing Edge of Right Door | 2380 | 2377 | -3 |
| 11 | RSOV to Lower Trailing Edge of Left Door | 2381 | 2381 | 0 |
| 12 | RSOV to Bottom of "A" Post of Right Side | 3434 | 3431 | -3 |
| 13 | RSOV to Bottom of "A" Post of Left Side | 3435 | 3433 | -2 |
| 14 | RSOV to Firewall, Right Side | 3768 | 3748 | -20 |
| 15 | RSOV to Firewall, Left Side | 3768 | 3746 | -22 |
| 16 | RSOV to Steering Column | 2983 | 3046 | 63 |
| 17 | Center of Steering Column to "A" Post | 295 | 294 | -1 |
| 18 | Center of Steering Column to Headliner | 453 | 463 | 10 |
| 19 | RSOV to Right Side of Front Bumper | 4918 | 4495 | -423 |
| 20 | RSOV to Left Side of Front Bumper | 4916 | 4550 | -366 |
| 21 | Length of Engine Block | 262 | 262 | 0 |
| RD | RSOV to Right Side of Dash Panel | 3194 | 3195 | 1 |
| CD | RSOV to Center of Dash Panel | 3125 | 3118 | -7 |
| LD | RSOV to Left Side of Dash Panel | 3193 | 3194 | 1 |

*UR= Unrecoverable data point All Dimensions in mm

DATA SHEET NO. 13 ACCIDENT INVESTIGATION DIVISION DATA

Test Vehicle:2020 Toyota Highlander SUVNHTSA No.:M20205100Test Program:NCAP Frontal Barrier Impact TestTest Date:8/10/2020

VEHICLE INFORMATION

VIN: 5TDCZRBH7LS505321 Wheelbase (mm): 2854
Vehicle Size Category: MPV Test Weight (kg): 2161

ACCELEROMETER DATA

Accelerometer Locations:

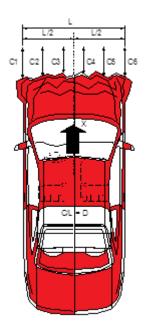
Cal. Procedure / Interval:
Integration Algorithm:
Linearity:
Impact Velocity (km/h):
Velocity Change (km/h):
Time of Separation (ms):

Please See Data Sheet No. 7
Calspan Procedure / 6 month
Trapezoidal

56.25
Calspan Procedure / 6 month
Trapezoidal

56.25
Calspan Procedure / 6 month
Trapezoidal

115



CRUSH PROFILE

Collision Deformation Classification: 12FDEW2
Midpoint of Damage: C4
Damage Region Length (mm): 1541
Impact Mode: Frontal

| No. | Measurement Description | Units | Pre-Test | Post-Test | Difference |
|-----|----------------------------|-------|----------|-----------|------------|
| C1 | Crush Zone 1 at Left Side | mm | 4715 | 4465 | 250 |
| C2 | Crush Zone 2 at Left Side | mm | 4904 | 4533 | 371 |
| C3 | Crush Zone 3 at Left Side | mm | 4937 | 4523 | 414 |
| C4 | Crush Zone 4 at Right Side | mm | 4938 | 4504 | 434 |
| C5 | Crush Zone 5 at Right Side | mm | 4904 | 4473 | 431 |
| C6 | Crush Zone 6 at Right Side | mm | 4710 | 4359 | 351 |
| L | C1 to C6 | mm | 1541 | 1638 | -97 |

DATA SHEET NO. 14 VEHICLE INTRUSION MEASUREMENTS

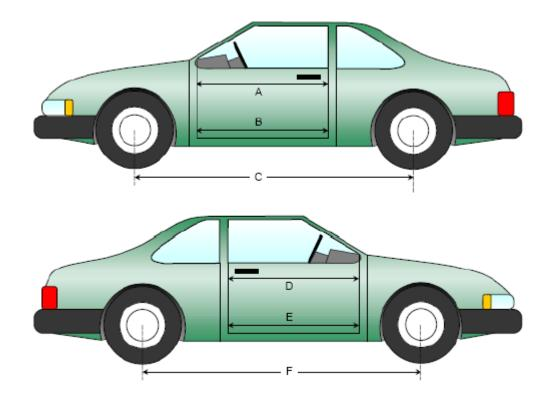
Test Vehicle:2020 Toyota Highlander SUVNHTSA No.:M20205100Test Program:NCAP Frontal Barrier Impact TestTest Date:8/10/2020

DOOR OPENING WIDTH

| Item | Description | Units | Pre-Test | Post-Test | Difference |
|------|------------------|-------|----------|-----------|------------|
| Α | Left Side Upper | mm | 975 | 973 | -2 |
| В | Left Side Lower | mm | 786 | 785 | -1 |
| D | Right Side Upper | mm | 975 | 973 | -2 |
| Е | Right Side Lower | mm | 779 | 779 | 0 |

WHEELBASE MEASUREMENTS

| Item | Description | Units | Pre-Test | Post-Test | Difference |
|------|----------------------|-------|----------|-----------|------------|
| С | Left Side Wheelbase | mm | 2854 | 2811 | -43 |
| F | Right Side Wheelbase | mm | 2854 | 2871 | 18 |



Left & Right Side Views

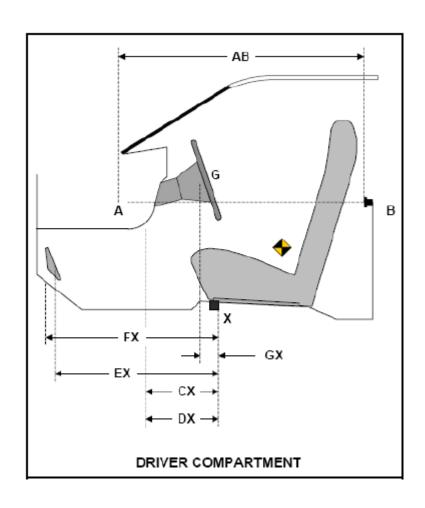
DATA SHEET NO.14 ... (CONTINUED) VEHICLE INTRUSION MEASUREMENTS

Test Vehicle:2020 Toyota Highlander SUVNHTSA No.:M20205100Test Program:NCAP Frontal Barrier Impact TestTest Date:8/10/2020

DRIVER COMPARTMENT INTRUSION

| Item | Description | Units | Pre-Test | Post-Test | Difference |
|------|--|-------|----------|-----------|------------|
| AB | Door Opening (Inside Window Jam) | mm | 772 | 771 | -1 |
| CX | Left Knee Bolster to X | mm | 319 | 321 | 2 |
| DX | Right Knee Bolster to X | mm | 304 | 296 | -8 |
| EX | Brake Pedal to X | mm | 528 | 502 | -26 |
| FX | Foot Rest to X | mm | 548 | 542 | -6 |
| GX | Center of Steering Column Wheel Hub to X | mm | 44 | 110 | 66 |

X = Front of Seat Track (Stationary)



DATA SHEET NO. 15 SUMMARY OF FMVSS 212, 219 (PARTIAL), AND 301 DATA

Test Vehicle:2020 Toyota Highlander SUVNHTSA No.:M20205100Test Program:NCAP Frontal Barrier Impact TestTest Date:8/10/2020

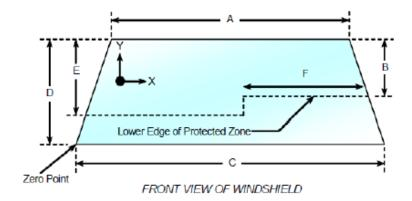
Windshield Mounting Details: A 0.8 mm trim surrounds the top and side of windshield while a plastic shroud is on the bottom.

The standard requires that the post-test retention measurement be a minimum of 75% of the pre-test total periphery measurement for vehicles not equipped with occupant passive restraints and 50% for each side of the windshield for vehicles which are equipped with occupant passive restraints.

Temperature of windshield molding during test: 21 ° C

WINDSHIELD PERIPHERY MEASUREMENTS

| Measurement | Pre-Test (mm) | Post-Test (mm) | % Retention |
|-------------|------------------|-------------------|-------------|
| Left Side | 2228 | 2228 | 100 |
| Right Side | 2228 | 2228 | 100 |
| Total | 4456 | 4465 | 100 |



| Item | Units | Value |
|------|-------|-------|
| Α | mm | 1250 |
| В | mm | 415 |
| С | mm | 1584 |
| D | mm | 811 |
| Е | mm | 469 |
| F | mm | 526 |

AREAS OF PROTECTED ZONE FAILURES

- A. Provide coordinates of the area that the protected zone was penetrated more than .25 inches by a vehicle component other than one that is normally in contact with the windshield.
 - No Penetration
- B. Provide coordinates of the area beneath the protected zone that the inner surface of the windshield was penetrated by a vehicle component.
 - Hood corners penetrated windshield

| Х | Υ |
|---|---|
| | |
| | |
| | |
| | |

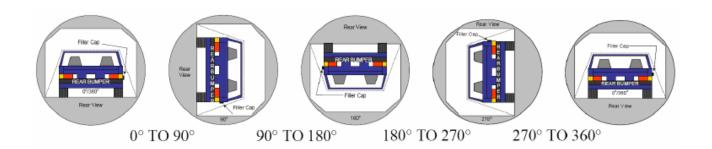
| Х | Υ |
|------|-----|
| 1485 | 95 |
| 85 | 102 |
| | |
| | |

DATA SHEET NO. 15 ... (CONTINUED) SUMMARY OF FMVSS 212, 219 (PARTIAL), AND 301 DATA

| Test Vehicle: | 2020 To | oyota Hig | hlander SUV | NHT | SA No.: | M20205100 |
|---------------|---------------------------|------------|------------------------------------|---------------------|---------|-----------|
| Test Program | n: NCAP I | Frontal Ba | arrier Impact Test | Test | Date: | 8/10/2020 |
| | FN | IVSS 301 | FUEL SYSTEM INTEG | RITY POST IMPACT DA | ΤΑ | |
| | | | . 022 0101220 | | .,, | |
| Temperature | at Time of | Impact: | 21 ° C | Test Tin | ne: 1 | 11:21 AM |
| | | STODD | ARD SOLVENT SPILLA | AGE MEASUREMENTS | | |
| | From impao (Maximum | | hicle motion ceases: is 1 oz.) | |) | OZ. |
| | For the 5-m (Maximum | | iod after motion ceases: is 5 oz.) | |) | oz. |
| C. | For the follo (Maximum | • | minutes: e is 1 oz./minute) | (|) | OZ. |
| D. | Spillage: | | No Spillage | Occurred | | |

DATA SHEET NO. 16 FMVSS 301 STATIC ROLLOVER RESULTS

Test Vehicle: 2020 Toyota Highlander SUV NHTSA No.: M20205100
Test Program: NCAP Frontal Barrier Impact Test Test Date: 8/10/2020



- 1. The specified fixture rollover rate for each 90° of rotation is 60 to 180 seconds.
- 2. The position hold time at each position is 300 seconds (minimum).

3. Details of Stoddard Solvent Spillage: No Spillage Occurred

SOLVENT COLLECTION TIME TABLE IN SECONDS

| Test Phase | Rotation Time | Hold Time | Total Time |
|--------------|---------------|-----------|------------|
| 0° to 90° | 71 | 300 | 371 |
| 90° to 180° | 68 | 300 | 368 |
| 180° to 270° | 67 | 300 | 367 |
| 270° to 360° | 73 | 300 | 373 |

FMVSS 301 SPILLAGE TABLE

| Test Phase | First 5 Minutes | Sixth Minute | Seventh Minute | Eighth Minute |
|--------------|-----------------|--------------|-----------------------|---------------|
| 0° to 90° | 0 | 0 | 0 | |
| 90° to 180° | 0 | 0 | 0 | |
| 180° to 270° | 0 | 0 | 0 | |
| 270° to 360° | 0 | 0 | 0 | |

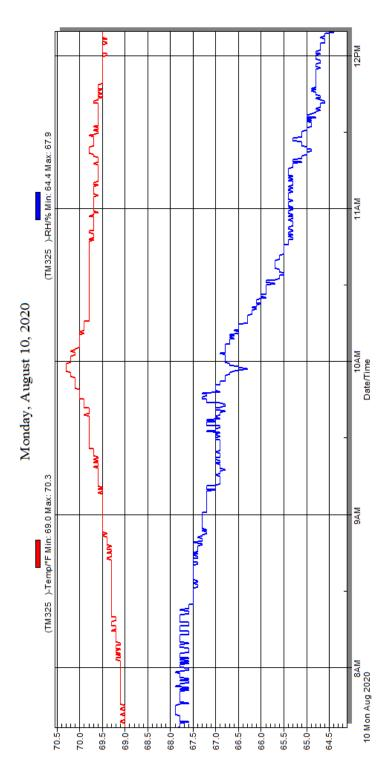
SOLVENT SPILLAGE LOCATION TABLE

| Test Phase | Spillage Location |
|--------------|-------------------|
| 0° to 90° | None |
| 90° to 180° | None |
| 180° to 270° | None |
| 270° to 360° | None |

DATA SHEET NO. 17 DUMMY / VEHICLE TEMPERATURE STABILIZATION CHART

Test Vehicle: 2020 Toyota Highlander SUV NHTSA No.: M20205100

Test Program: NCAP Frontal Barrier Impact Test Test Date: 8/10/2020



Temperature and Humidity Stabilization Chart/Data for Dummies and Test Vehicle

APPENDIX A PHOTOGRAPHS

TABLE OF PHOTOGRAPHS

| Fig. | Description | Page |
|------|--|------|
| 1 | Load Cell Location | A-5 |
| 2 | Pre-Test Load Cell Wall | A-5 |
| 3 | Post-Test Load Cell Wall | A-6 |
| 4 | Manufacturer's Label | A-6 |
| 5 | Tire Placard | A-7 |
| 6 | 2020 Toyota Highlander Frontal As Delivered | A-7 |
| 7 | Left Rear 3-4 View, as Received | A-8 |
| 8 | Pre-Test Front View of Test Vehicle | A-8 |
| 9 | Post-Test Front View of Test Vehicle | A-9 |
| 10 | Pre-Test Left View of Test Vehicle | A-9 |
| 11 | Post-Test Left View of Test Vehicle | A-10 |
| 12 | Pre-Test Right View of Test Vehicle | A-10 |
| 13 | Post-Test Right View of Test Vehicle | A-11 |
| 14 | Pre-Test Right Front 3-4 View | A-11 |
| 15 | Post-Test Right Front 3-4 View | A-12 |
| 16 | Pre-Test Left Rear 3-4 View | A-12 |
| 17 | Post-Test Left Rear 3-4 View | A-13 |
| 18 | Pre-Test Windshield View | A-13 |
| 19 | Post-Test Windshield View | A-14 |
| 20 | Pre-Test Engine Compartment View | A-14 |
| 21 | Post-Test Engine Compartment View | A-15 |
| 22 | Pre-Test Fuel Filler Cap View | A-15 |
| 23 | Post-Test Fuel Filler Cap View | A-16 |
| 24 | Pre-Test Front Underbody View ¹ | A-16 |
| 25 | Post-Test Front Underbody View ¹ | A-17 |
| 26 | Pre-Test Rear Underbody View ¹ | A-17 |
| 27 | Post-Test Rear Underbody View ¹ | A-18 |
| 28 | Pre-Test Dummy Cable Routing | A-18 |
| 29 | Post-Test Dummy Cable Routing | A-19 |
| 30 | Pre-Test Driver Dummy Front View | A-19 |
| 31 | Post-Test Driver Dummy Front View | A-20 |
| 32 | Pre-Test Driver Dummy Window View | A-20 |
| 33 | Post-Test Driver Dummy Window View | A-21 |
| 34 | Pre-Test Driver Dummy and Vehicle Interior View | A-21 |
| 35 | Post-Test Driver Dummy and Vehicle Interior View | A-22 |

| Fig. | Description | Page |
|------|---|------|
| 36 | Pre-Test Driver's Seat Fore-Aft Markings | A-22 |
| 37 | Post-Test Driver's Seat Fore-Aft Markings | A-23 |
| 38 | Pre-Test View of Belt Anchorage for Driver Dummy | A-23 |
| 39 | Post-Test View of Belt Anchorage for Driver Dummy | A-24 |
| 40 | Pre-Test View of Belt Buckle and Latch Plate for Driver Dummy | A-24 |
| 41 | Post-Test View of Belt Buckle and Latch Plate for Driver Dummy | A-25 |
| 42 | Pre-Test Driver Dummy Feet | A-25 |
| 43 | Post-Test Driver Dummy Feet | A-26 |
| 44 | Pre-Test Driver's Side Knee Bolster | A-26 |
| 45 | Post-Test Driver's Side Knee Bolster | A-27 |
| 46 | Pre-Test Driver's Side Floorpan | A-27 |
| 47 | Post-Test Driver's Side Floorpan | A-28 |
| 48 | Post-Test Driver Dummy Face | A-28 |
| 49 | Post-Test Driver Dummy Contact With Airbag | A-29 |
| 50 | Post-Test Driver Dummy Contact With Headrest | A-29 |
| 51 | Pre-Test View of the Steering Wheel | A-30 |
| 52 | Post-Test View of the Steering Wheel | A-30 |
| 53 | Pre-Test Passenger Dummy Front View | A-31 |
| 54 | Post-Test Passenger Dummy Front View | A-31 |
| 55 | Pre-Test Passenger Dummy Window View | A-32 |
| 56 | Post-Test Passenger Dummy Window View | A-32 |
| 57 | Pre-Test Passenger Dummy and Vehicle Interior View | A-33 |
| 58 | Post-Test Passenger Dummy and Vehicle Interior View | A-33 |
| 59 | Pre-Test Passenger's Seat Fore-Aft Markings | A-34 |
| 60 | Post-Test Passenger's Seat Fore-Aft Markings | A-34 |
| 61 | Pre-Test View of Belt Anchorage for Passenger Dummy | A-35 |
| 62 | Post-Test View of Belt Anchorage for Passenger Dummy | A-35 |
| 63 | Pre-Test View of Belt Buckle and Latch Plate for Passenger Dummy | A-36 |
| 64 | Post-Test View of Belt Buckle and Latch Plate for Passenger Dummy | A-36 |
| 65 | Pre-Test Passenger Dummy Feet | A-37 |
| 66 | Post-Test Passenger Dummy Feet | A-37 |
| 67 | Pre-Test Passenger's Side Knee Bolster | A-38 |
| 68 | Post-Test Passenger's Side Knee Bolster | A-38 |
| 69 | Pre-Test Passenger's Side Floorpan | A-39 |
| 70 | Post-Test Passenger's Side Floorpan | A-39 |
| 71 | Post-Test Passenger Dummy Face | A-40 |

| Fig. | Description | Page |
|------|--|------|
| | | |
| 72 | Post-Test Passenger Dummy Contact With Airbag | A-40 |
| 73 | Post-Test Passenger Dummy Contact With Headrest | A-41 |
| 74 | Photograph of Ballast Installed in Vehicle | A-41 |
| 75 | Post-Test Stoddard Solvent Spillage Location View, if Required | A-42 |
| 76 | Post-Test Speed Trap Read-Out | A-42 |
| 77 | Vehicle at 0° on Static Rollover Device | A-43 |
| 78 | Vehicle at 90° on Static Rollover Device | A-43 |
| 79 | Vehicle at 180° on Static Rollover Device | A-44 |
| 80 | Vehicle at 270° on Static Rollover Device | A-44 |
| 81 | Vehicle at 360° on Static Rollover Device | A-45 |
| 82 | 2020 Toyota Highlander Frontal Impact Event | A-45 |
| 83 | Monroney Label Photograph | A-46 |

¹**NOTE**: The underbody views should include the following vehicle components: fuel pump, fuel lines, sender unit, fuel tank filler pipe and any other visible system components.



Figure A-1: Load Cell Location



Figure A-2: Pre-Test Load Cell Wall



Figure A-3: Post-Test Load Cell Wall



Figure A-4: Manufacturer's Label



Figure A-5: Tire Placard



Figure A-6: 2020 Toyota Highlander Frontal As Delivered



Figure A-7: Left Rear 3-4 View, As Received




Figure A-8: Pre-Test Front View of Test Vehicle




Figure A-9: Post-Test Front View of Test Vehicle




Figure A-10: Pre-Test Left View of Test Vehicle



Figure A-11: Post-Test Left View of Test Vehicle



Figure A-12: Pre-Test Right View of Test Vehicle



Figure A-13: Post-Test Right View of Test Vehicle




Figure A-14: Pre-Test Right Front 3-4 View




Figure A-15: Post-Test Right Front 3-4 View



Figure A-16: Pre-Test Left Rear 3-4 View



Figure A-17: Post-Test Left Rear 3-4 View



Figure A-18: Pre-Test Windshield View



Figure A-19: Post-Test Windshield View



Figure A-20: Pre-Test Engine Compartment View



Figure A-21: Post-Test Engine Compartment View



Figure A-22: Pre-Test Fuel Filler Cap View



Figure A-23: Post-Test Fuel Filler Cap View




Figure A-24: Pre-Test Front Underbody View




Figure A-25: Post-Test Front Underbody View



Figure A-26: Pre-Test Rear Underbody View




Figure A-27: Post-Test Rear Underbody View




Figure A-28: Pre-Test Dummy Cable Routing




Figure A-29: Post-Test Dummy Cable Routing



Figure A-30: Pre-Test Driver Dummy Front View



Figure A-31: Post-Test Driver Dummy Front View



Figure A-32: Pre-Test Driver Dummy Window View



Figure A-33: Post-Test Driver Dummy Window View



Figure A-34: Pre-Test Driver Dummy and Vehicle Interior View



Figure A-35: Post-Test Driver Dummy and Vehicle Interior View



Figure A-36: Pre-Test Driver's Seat Fore-Aft Markings



Figure A-37: Post-Test Driver's Seat Fore-Aft Markings

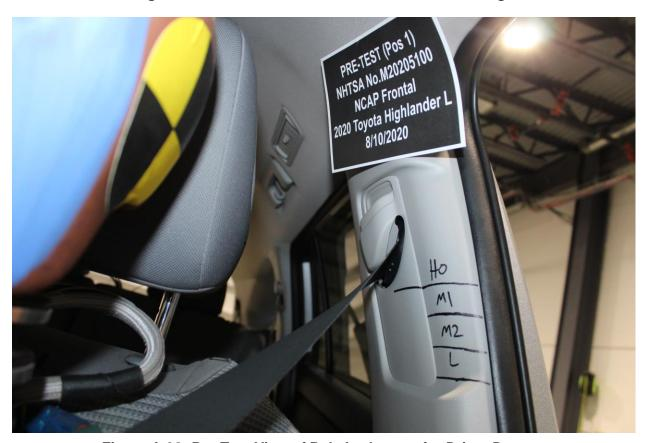


Figure A-38: Pre-Test View of Belt Anchorage for Driver Dummy



Figure A-39: Post-Test View of Belt Anchorage for Driver Dummy



Figure A-40: Pre-Test View of Belt Buckle and Latch Plate for Driver Dummy



Figure A-41: Post-Test View of Belt Buckle and Latch Plate for Driver Dummy



Figure A-42: Pre-Test Driver Dummy Feet



Figure A-43: Post-Test Driver Dummy Feet



Figure A-44: Pre-Test Driver's Side Knee Bolster



Figure A-45: Post-Test Driver's Side Knee Bolster



Figure A-46: Pre-Test Driver's Side Floorpan



Figure A-47: Post-Test Driver's Side Floorpan




Figure A-48: Post-Test Driver Dummy Face



Figure A-49: Post-Test Driver Dummy Contact With Airbag



Figure A-50: Post-Test Driver Dummy Contact With Headrest



Figure A-51: Pre-Test View of the Steering Wheel



Figure A-52: Post-Test View of the Steering Wheel




Figure A-53: Pre-Test Passenger Dummy Front View



Figure A-54: Post-Test Passenger Dummy Front View



Figure A-55: Pre-Test Passenger Dummy Window View



Figure A-56: Post-Test Passenger Dummy Window View



Figure A-57: Pre-Test Passenger Dummy and Vehicle Interior View



Figure A-58: Post-Test Passenger Dummy and Vehicle Interior View



Figure A-59: Pre-Test Passenger's Seat Fore-Aft Markings




Figure A-60: Post-Test Passenger's Seat Fore-Aft Markings



Figure A-61: Pre-Test View of Belt Anchorage for Passenger Dummy

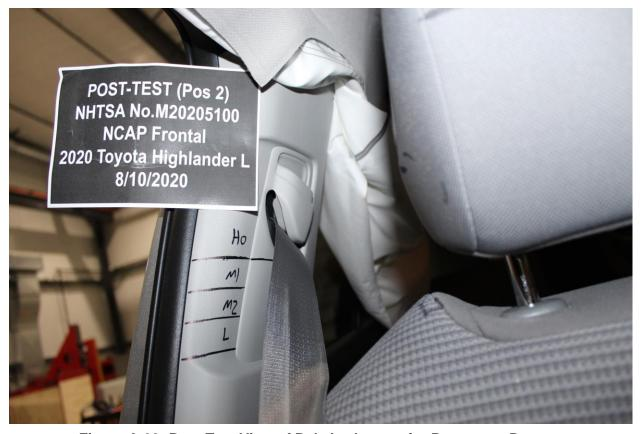


Figure A-62: Post-Test View of Belt Anchorage for Passenger Dummy



Figure A-63: Pre-Test View of Belt Buckle and Latch Plate for Passenger Dummy



Figure A-64: Post-Test View of Belt Buckle and Latch Plate for Passenger Dummy



Figure A-65: Pre-Test Passenger Dummy Feet



Figure A-66: Post-Test Passenger Dummy Feet



Figure A-67: Pre-Test Passenger's Side Knee Bolster



Figure A-68: Post-Test Passenger's Side Knee Bolster



Figure A-69: Pre-Test Passenger's Side Floorpan



Figure A-70: Post-Test Passenger's Side Floorpan



Figure A-71: Post-Test Passenger Dummy Face



Figure A-72: Post-Test Passenger Dummy Contact With Airbag



Figure A-73: Post-Test Passenger Dummy Contact With Headrest



Figure A-74: Photograph of Ballast Installed in Vehicle

Photo Not Applicable

Figure A-75: Post-Test Stoddard Solvent Spillage Location View, If Required



Figure A-76: Post-Test Speed Trap Read-Out




Figure A-77: Vehicle at 0° on Static Rollover Device



Figure A-78: Vehicle at 90° on Static Rollover Device




Figure A-79: Vehicle at 180° on Static Rollover Device




Figure A-80: Vehicle at 270° on Static Rollover Device



Figure A-81: Vehicle at 360° on Static Rollover Device



Figure A-82: 2020 Toyota Highlander Frontal Impact Event



Figure A-83: Monroney Label Photograph

APPENDIX B VEHICLE & DUMMY RESPONSE DATA TRACES

Table of Data Plots

| No. | Description | Page |
|---------|---|------|
| Plot 1 | Driver Head X Acceleration vs. Time Primary | B-5 |
| Plot 2 | Driver Head Y Acceleration vs. Time Primary | B-5 |
| Plot 3 | Driver Head Z Acceleration vs. Time Primary | B-5 |
| Plot 4 | Driver Head Resultant Acceleration vs. Time Primary | B-5 |
| Plot 5 | Driver Chest X Deflection vs. Time | B-6 |
| Plot 6 | Driver Chest X Acceleration vs. Time Primary | B-6 |
| Plot 7 | Driver Chest Y Acceleration vs. Time Primary | B-6 |
| Plot 8 | Driver Chest Z Acceleration vs. Time Primary | B-6 |
| Plot 9 | Driver Chest Resultant Acceleration vs. Time Primary | B-7 |
| Plot 10 | Driver Upper Neck Force X vs. Time Primary | B-7 |
| Plot 11 | Driver Upper Neck Force Z vs. Time Primary | B-7 |
| Plot 12 | Driver Upper Neck Moment Y vs. Time Primary | B-7 |
| Plot 13 | Driver Nij vs. Time Primary | B-8 |
| Plot 14 | Driver Left Femur Force vs. Time | B-8 |
| Plot 15 | Driver Right Femur Force vs. Time | B-8 |
| Plot 16 | Passenger Head X Acceleration vs. Time Primary | B-8 |
| Plot 17 | Passenger Head Y Acceleration vs. Time Primary | B-9 |
| Plot 18 | Passenger Head Z Acceleration vs. Time Primary | B-9 |
| Plot 19 | Passenger Head Resultant Acceleration vs. Time Primary | B-9 |
| Plot 20 | Passenger Chest X Deflection vs. Time | B-9 |
| Plot 21 | Passenger Chest X Acceleration vs. Time Primary | B-10 |
| Plot 22 | Passenger Chest Y Acceleration vs. Time Primary | B-10 |
| Plot 23 | Passenger Chest Z Acceleration vs. Time Primary | B-10 |
| Plot 24 | Passenger Chest Resultant Acceleration vs. Time Primary | B-10 |
| Plot 25 | Passenger Upper Neck Force X vs. Time Primary | B-11 |
| Plot 26 | Passenger Upper Neck Force Z vs. Time Primary | B-11 |
| Plot 27 | Passenger Upper Neck Moment Y vs. Time Primary | B-11 |
| Plot 28 | Passenger Nij vs. Time Primary | B-11 |
| Plot 29 | Passenger Left Femur Force vs. Time | B-12 |
| Plot 30 | Passenger Right Femur Force vs. Time | B-12 |

The following additional dummy and vehicle response data can be found in the R&D section of the NHTSA website at www.NHTSA.gov

Driver Head X Acceleration Redundant

Driver Head Y Acceleration Redundant

Driver Head Z Acceleration Redundant

Driver Upper Neck Force Y

Driver Upper Neck Moment X

Driver Upper Neck Moment Z

Driver Chest X Acceleration Redundant

Driver Chest Y Acceleration Redundant

Driver Chest Z Acceleration Redundant

Driver Pelvis X

Driver Pelvis Y

Driver Pelvis Z

Driver Left Femur Redundant

Driver Right Femur Redundant

Driver Left Upper Tibia Moment X

Driver Left Upper Tibia Moment Y

Driver Left Upper Tibia Force Z

Driver Left Lower Tibia Moment X

Driver Left Lower Tibia Moment Y

Driver Left Lower Tibia Force Z

Driver Right Upper Tibia Moment X

Driver Right Upper Tibia Moment Y

Driver Right Upper Tibia Force Z

Driver Right Lower Tibia Moment X

Driver Right Lower Tibia Moment Y

Driver Right Lower Tibia Force Z

Driver Left Foot Fore Z

Driver Left Foot Aft X

Driver Left Foot Aft Z

Driver Right Foot Fore Z

Driver Right Foot Aft X

Driver Right Foot Aft Z

Driver Shoulder Belt Force

Driver Lap Belt Force

Driver Head Angular Velocity X

Driver Head Angular Velocity Y

Driver Head Angular Velocity Z

Passenger Head X Acceleration Redundant

Passenger Head Y Acceleration Redundant

Passenger Head Z Acceleration Redundant

Passenger Upper Neck Force X

Passenger Upper Neck Force Z

Passenger Upper Neck Moment Y

Passenger Chest X Acceleration Redundant

Passenger Chest Y Acceleration Redundant

Passenger Chest Z Acceleration Redundant

Passenger Pelvis X

Passenger Pelvis Y

Passenger Pelvis Z

Passenger Left Femur Redundant

Passenger Right Femur Redundant

Passenger Left Upper Tibia Moment X

Passenger Left Upper Tibia Moment Y

Passenger Left Upper Tibia Force Z

Passenger Left Lower Tibia Moment X

Passenger Left Lower Tibia Moment Y

Passenger Left Lower Tibia Force Z

Passenger Right Upper Tibia Moment X

Passenger Right Upper Tibia Moment Y

Passenger Right Upper Tibia Force Z

Passenger Right Lower Tibia Moment X

Passenger Right Lower Tibia Moment Y

Passenger Right Lower Tibia Force Z

Passenger Left Foot Fore Z

Passenger Left Foot Aft X

Passenger Left Foot Aft Z

Passenger Right Food Fore Z

Passenger Right Foot Aft X

Passenger Right Foot Aft Z

Passenger Shoulder Belt Force

Passenger Lap Belt Force

Passenger Head Angular Velocity X

Passenger Head Angular Velocity Y

Passenger Head Angular Velocity Z

Left Rear Seat Crossmember X

Left Rear Seat Crossmember Z

Right Rear Seat Crossmember X

Right Rear Seat Crossmember Z

Left Rear Seat Crossmember X Redundant

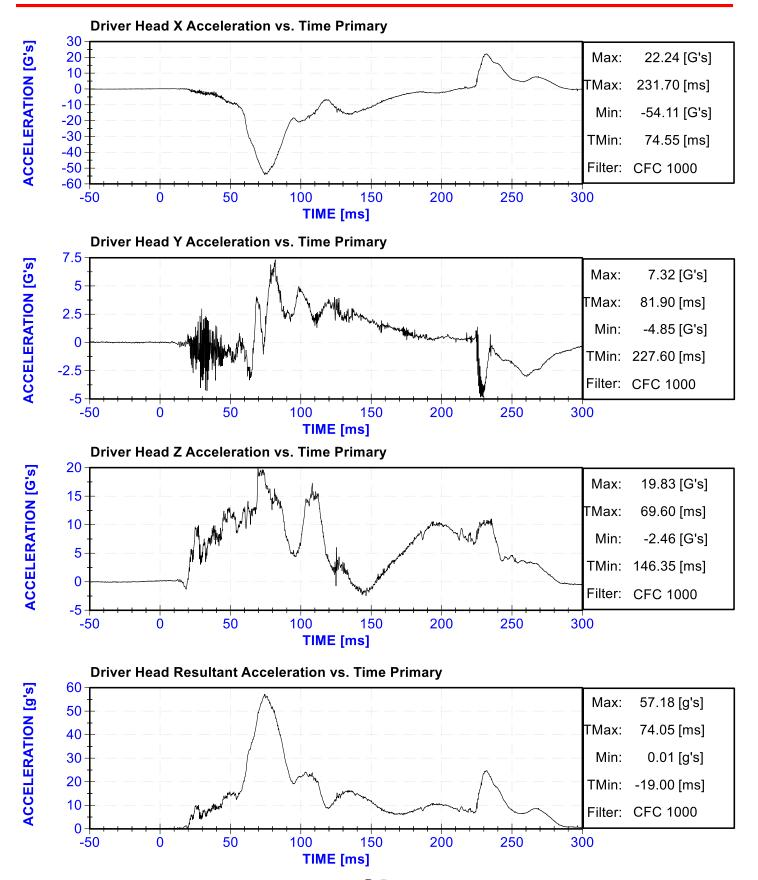
Right Rear Seat Crossmember X Redundant

Vehicle Engine Top X

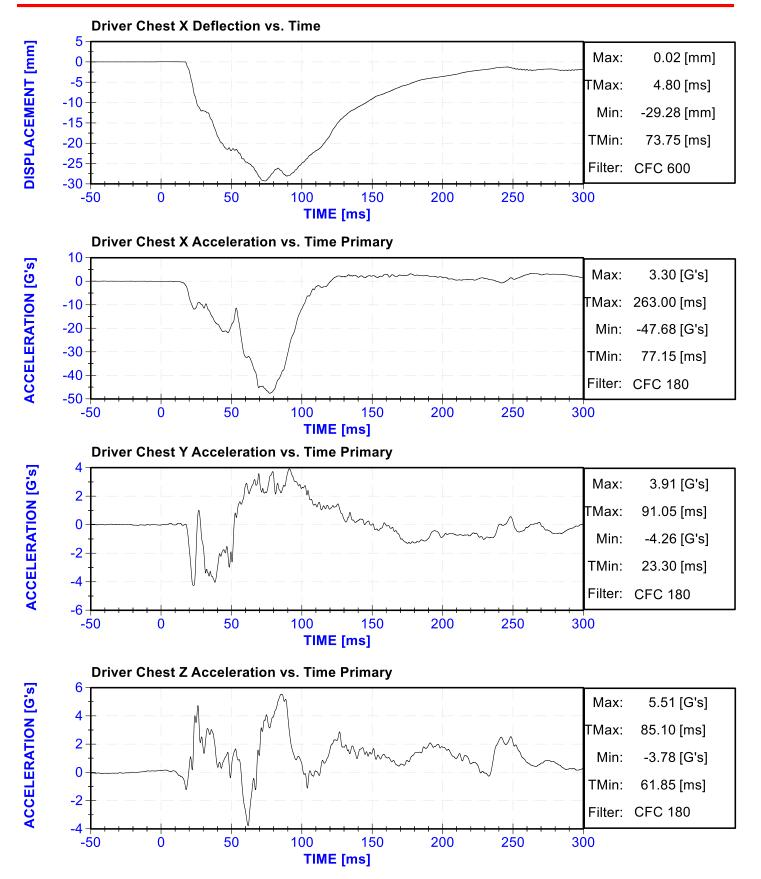
Vehicle Engine Bottom X

Load Cell Barrier Forces and Moments

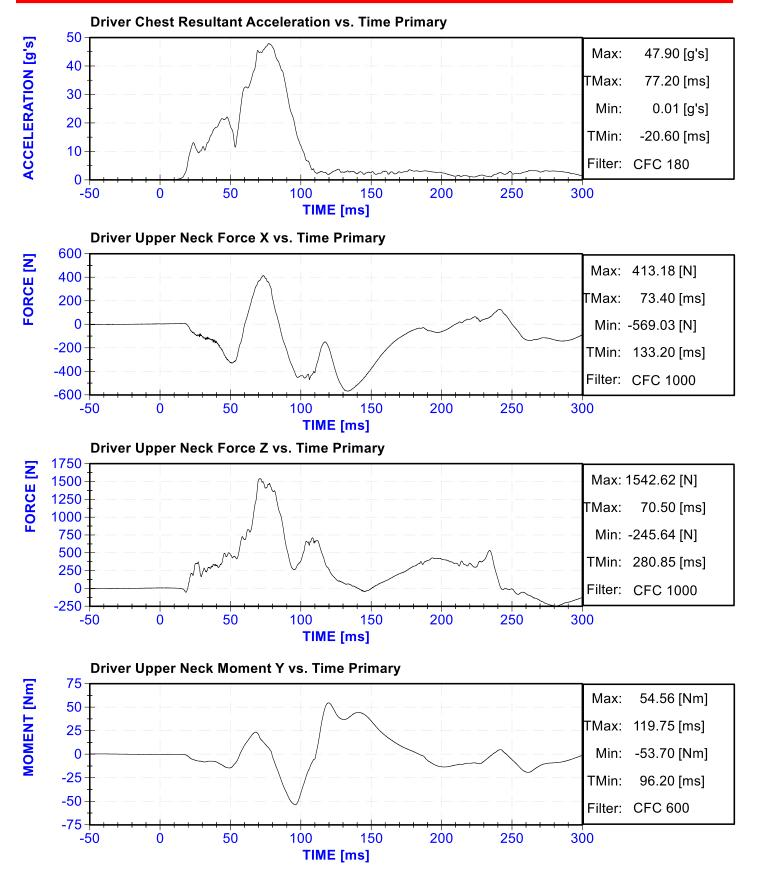




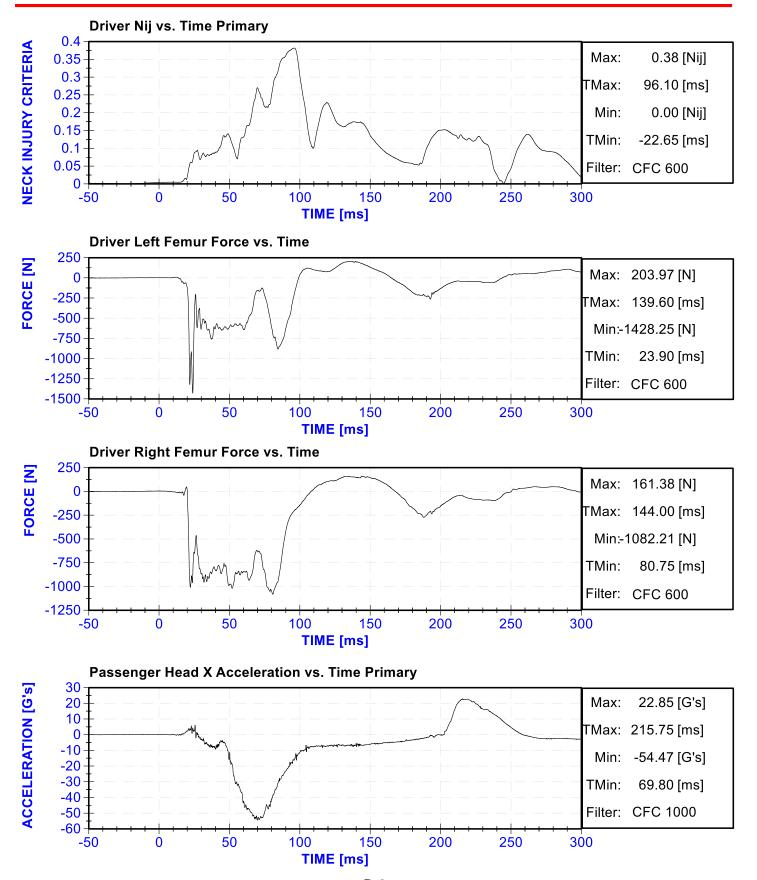




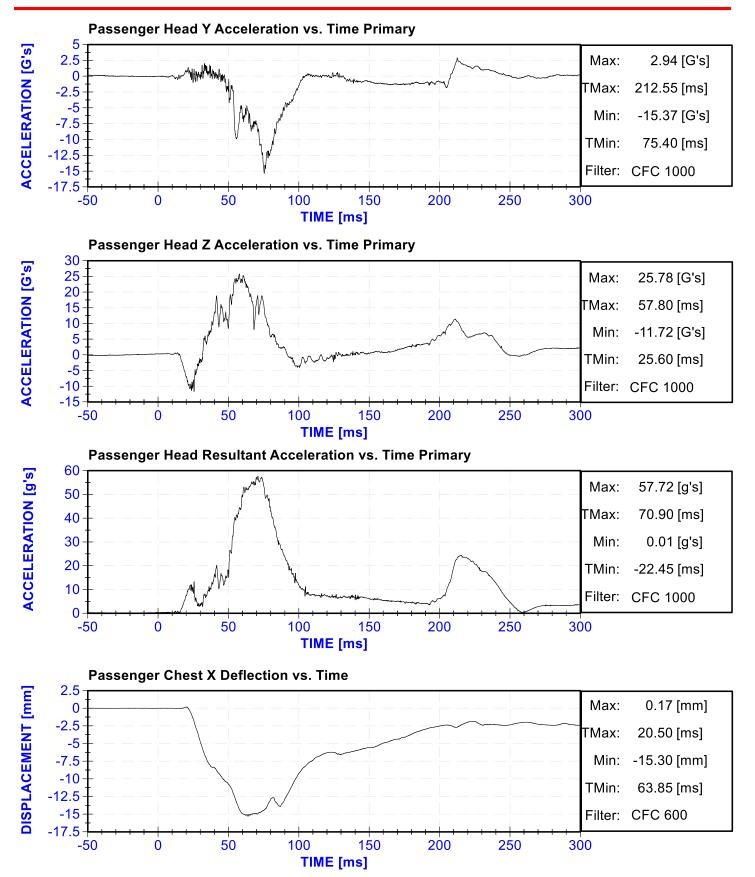




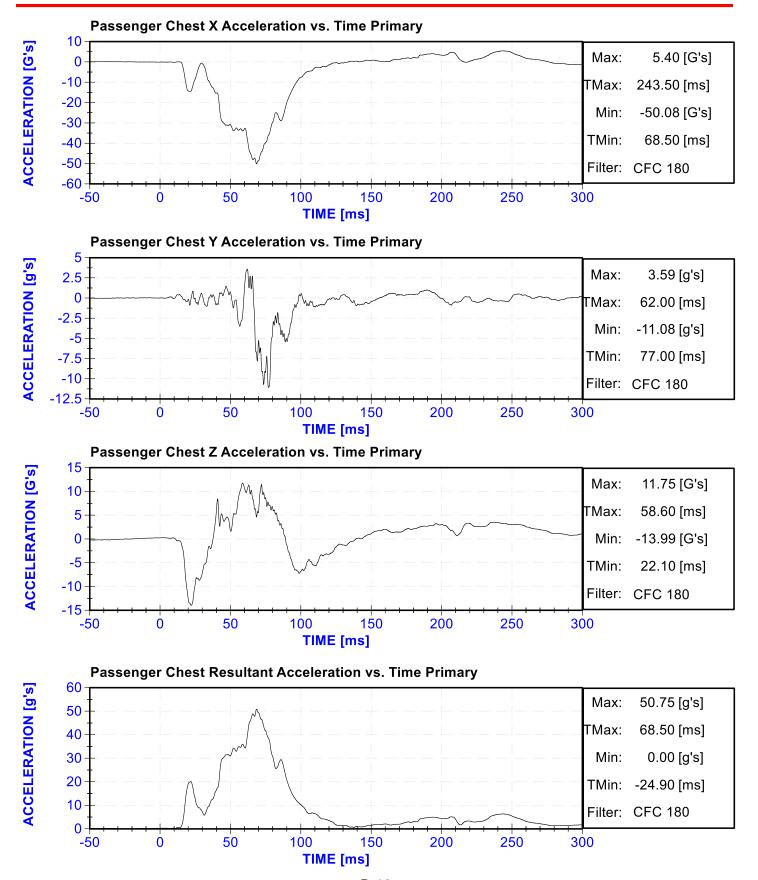




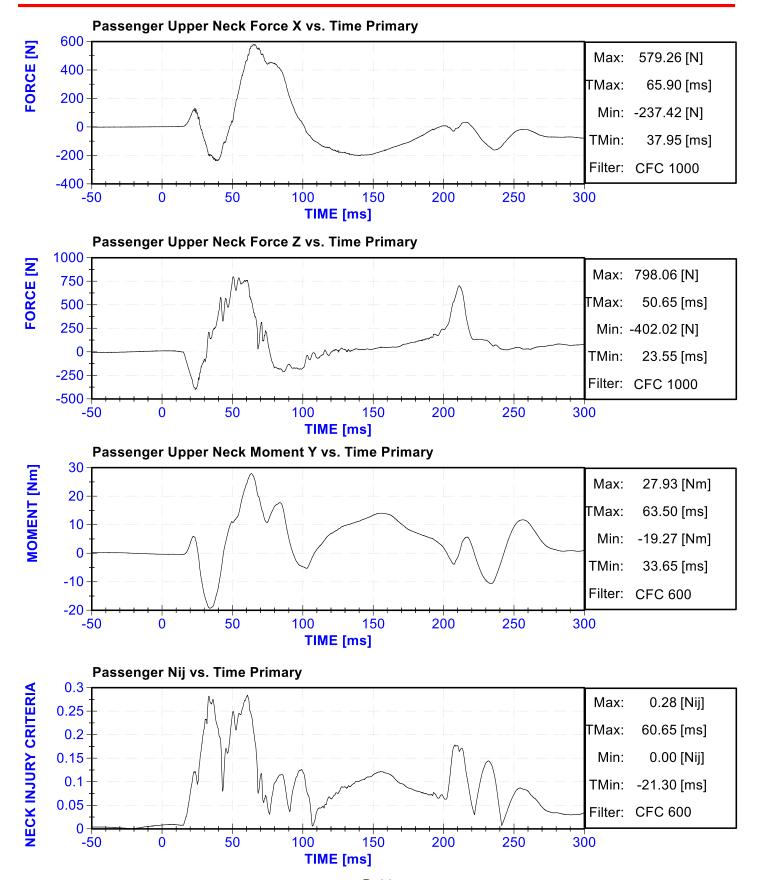




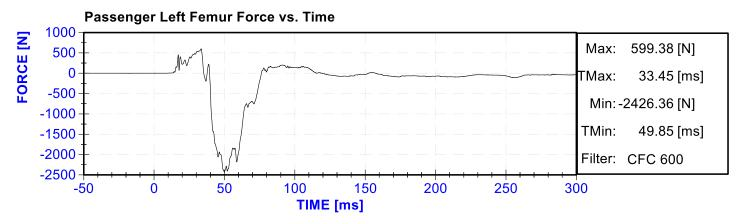


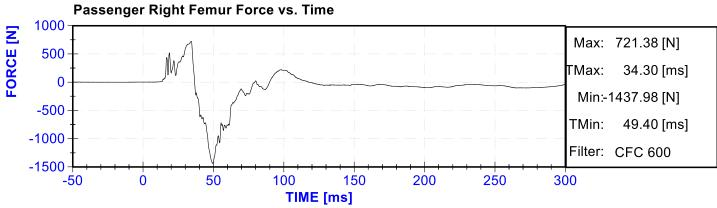












APPENDIX C

DUMMY CALIBRATION AND PERFORMANCE VERIFICATION DATA

CALIBRATION TEST RESULTS

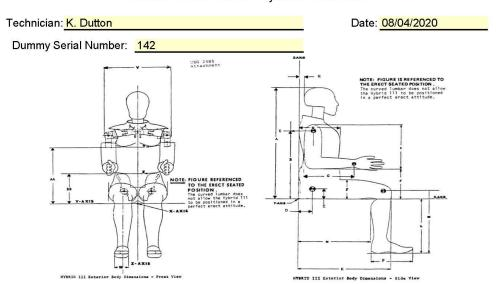
PRE-TEST

HYBRID III 50TH PERCENTILE MALE - DRIVER ATD

SERIAL NO: 142



External Measurements - Hybrid 3 - 50th Male



| Symbol | Description | | ication | Result | Pass/Fail |
|--------|--|------|---------|--------|-----------|
| Symbol | Description | | n) | (in) | ass/1 all |
| Α | Sitting Height | 34.6 | 35.0 | 34.8 | Pass |
| В | Shoulder Pivot Height | 19.9 | 20.5 | 20.2 | Pass |
| С | H-Point Height | 3.3 | 3.5 | 3.4 | Pass |
| D | H-Point from Backline | 5.3 | 5.5 | 5.4 | Pass |
| E | Shoulder Pivot from Backline | 3.3 | 3.7 | 3.6 | Pass |
| F | Thigh Clearance | 5.5 | 6.1 | 5.9 | Pass |
| G | Back of Elbow to Wrist Pivot | 11.4 | 12.0 | 11.6 | Pass |
| Н | Head Back to Backline | 1.6 | 1.8 | 1.7 | Pass |
| T | Shoulder to Elbow Length | 13.0 | 13.6 | 13.3 | Pass |
| J | Elbow Rest Height | 7.5 | 8.3 | 8.1 | Pass |
| K | Buttock to Knee Length | 22.8 | 23.8 | 23.1 | Pass |
| L | Popliteal Height | 16.9 | 17.9 | 17.4 | Pass |
| М | Knee Pivot Height | 19.1 | 19.7 | 19.5 | Pass |
| N | Buttock Popliteal Length | 17.8 | 18.8 | 18.5 | Pass |
| 0 | Chest Depth without Jacket | 8.4 | 9.0 | 8.6 | Pass |
| P | Foot Length (right) | 9.9 | 10.5 | 10.2 | Pass |
| V | Shoulder Breadth | 16.3 | 17.2 | 16.9 | Pass |
| W | Foot Breadth | 3.6 | 4.2 | 3.8 | Pass |
| Υ | Chest Circumference with Jacket | 38.2 | 39.4 | 38.8 | Pass |
| Z | Waist Circumference | 32.9 | 34.1 | 33.7 | Pass |
| AA | Reference Location (Chest Circumference) | 16.9 | 17.1 | 17.0 | Pass |
| BB | Reference Location (Waist Circumference) | 8.9 | 9.1 | 9.0 | Pass |

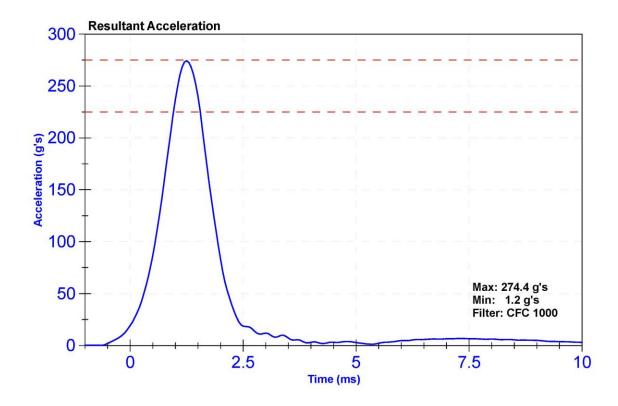
Certification Report Hybrid 3 - 50th Male Head Drop - CFR 572

| ATD Manufacturer | Humanetics | Test Technician | C. Mantell |
|-------------------|------------|-----------------------|------------|
| ATD Serial Number | 142 | Laboratory Supervisor | K. Brogan |

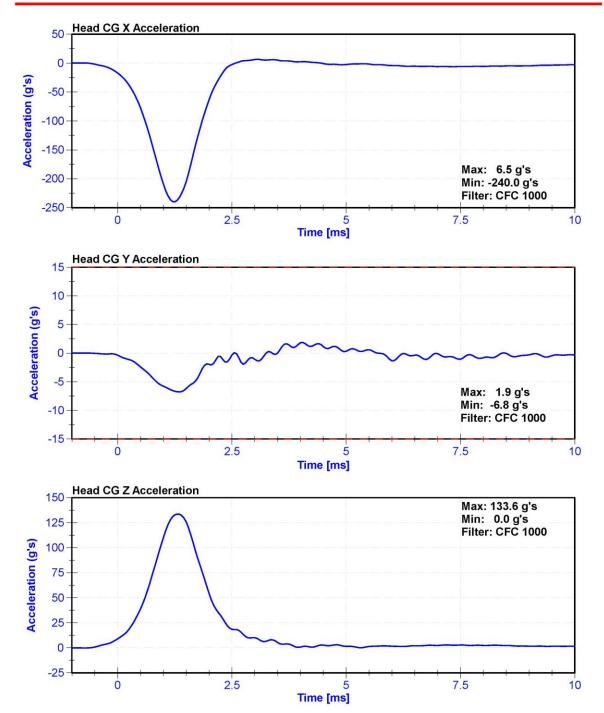
Results

| Test Parameter | Minimum Specification | Maximum Specification | Unit | Result | Pass/Fail |
|------------------------|--------------------------|--------------------------|------|--------|-----------|
| Temperature | 18.9 | 25.6 | °C | 21.4 | Pass |
| Humidity | 10 | 70 | % | 65.7 | Pass |
| Resultant Acceleration | 225 | 275 | g's | 274.4 | Pass |
| Oscillation | 0 | 10 | % | 4.3 | Pass |
| Lateral Acceleration | -15 | 15 | g's | -6.8 | Pass |

| Channel | Manufacturer | Serial Number | Calibration Date | Calibration Due Date |
|-----------------|--------------|------------------|---------------------|-------------------------|
| X Accelerometer | ENDEVCO 7264 | P51681 | 4/17/2020 | 10/16/2020 |
| Y Accelerometer | ENDEVCO 7264 | P64151 | 4/17/2020 | 10/16/2020 |
| Z Accelerometer | ENDEVCO 7264 | P52114 | 4/17/2020 | 10/16/2020 |









Certification Report Hybrid 3 - 50th Male Neck Flexion - CFR 572

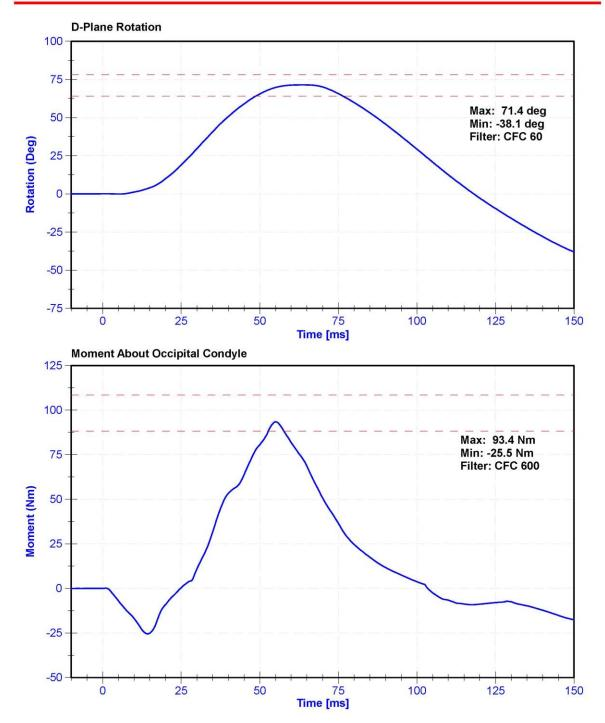
| ATD Manufacturer | Humanetics | Test Technician | C. Mantell |
|-------------------|------------|-----------------------|------------|
| ATD Serial Number | 142 | Laboratory Supervisor | K. Brogan |

Results

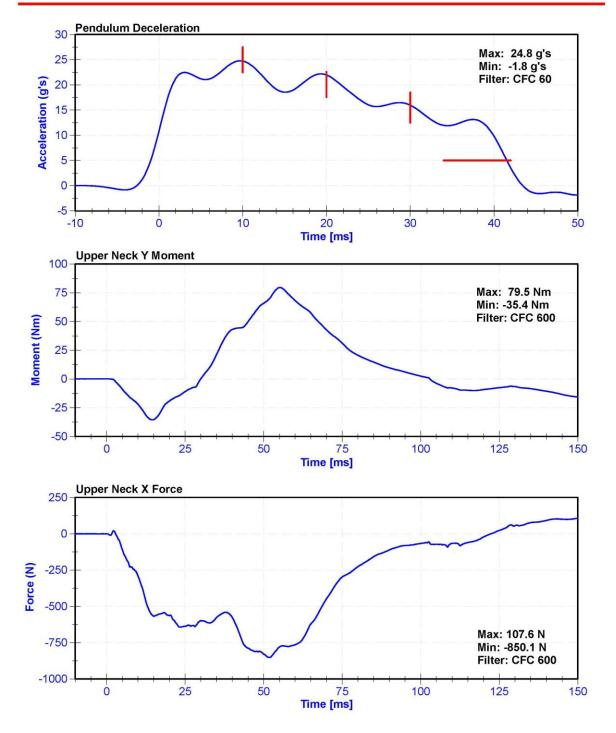
| Test Parameter | Minimum Specification | Maximum Specification | Unit | Result | Pass/Fail |
|---------------------------------------|--------------------------|--------------------------|------|--------|-----------|
| Temperature | 20.6 | 22.2 | °C | 21.5 | Pass |
| Humidity | 10 | 70 | % | 65.7 | Pass |
| Velocity | 6.89 | 7.13 | m/s | 6.903 | Pass |
| Pendulum Deceleration at 10ms | 22.5 | 27.5 | g's | 24.73 | Pass |
| Pendulum Deceleration at 20ms | 17.6 | 22.6 | g's | 21.97 | Pass |
| Pendulum Deceleration at 30ms | 12.5 | 18.5 | g's | 15.98 | Pass |
| Max. Pendulum Deceleration After 30ms | 0 | 29 | g's | 24.8 | Pass |
| Pendulum Deceleration Time to 5 g's | 34 | 42 | ms | 41.5 | Pass |
| Maximum D Plane Rotation | 64 | 78 | deg | 71.4 | Pass |
| Time to Maximum Rotation | 57 | 64 | ms | 63.6 | Pass |
| Rotation Decay to Zero | 113 | 127 | ms | 118.1 | Pass |
| Moment About Occipital Condyle | 88.1 | 108.4 | Nm | 93.38 | Pass |
| Time to Maximum Moment | 47 | 58 | ms | 55.0 | Pass |
| Moment Decay to Zero | 97 | 107 | ms | 103.4 | Pass |

| Channel | Manufacturer | Serial Number | Calibration Date | Calibration Due Date |
|------------------------|----------------|------------------|---------------------|-------------------------|
| Pendulum Accelerometer | ENDEVCO 7231CT | AC-AH5M9 Pend | 1/30/2020 | 1/29/2021 |
| Pendulum Potentiometer | ETI SP22G | DS-LABPOT1 | 9/13/2019 | 9/12/2020 |
| Condyle Potentiometer | ETI SP22G | DS-LABPOT2 | 9/13/2019 | 9/12/2020 |
| Upper Neck Load Cell | Denton IF-205 | LC-280FxGFE | 10/3/2019 | 10/2/2020 |











Certification Report Hybrid 3 - 50th Male Neck Extension - CFR 572

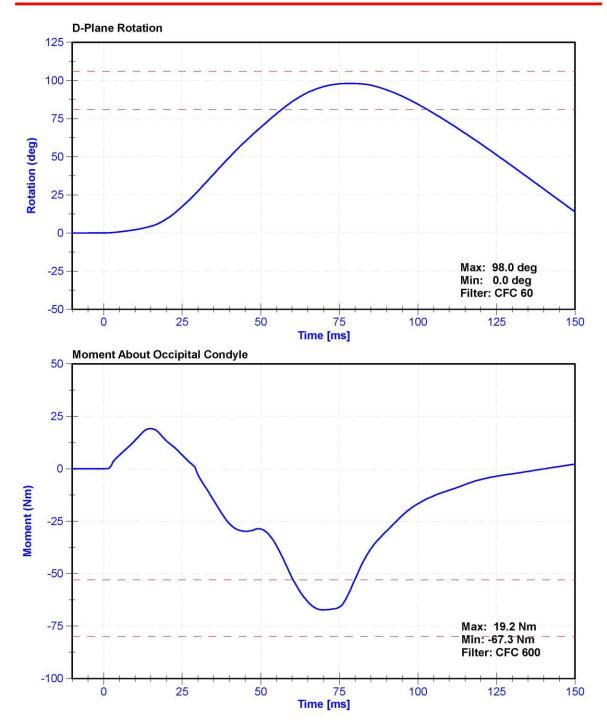
| ATD Manufacturer | Humanetics | Test Technician | C. Mantell |
|-------------------|------------|-----------------------|------------|
| ATD Serial Number | 142 | Laboratory Supervisor | K. Brogan |

Results

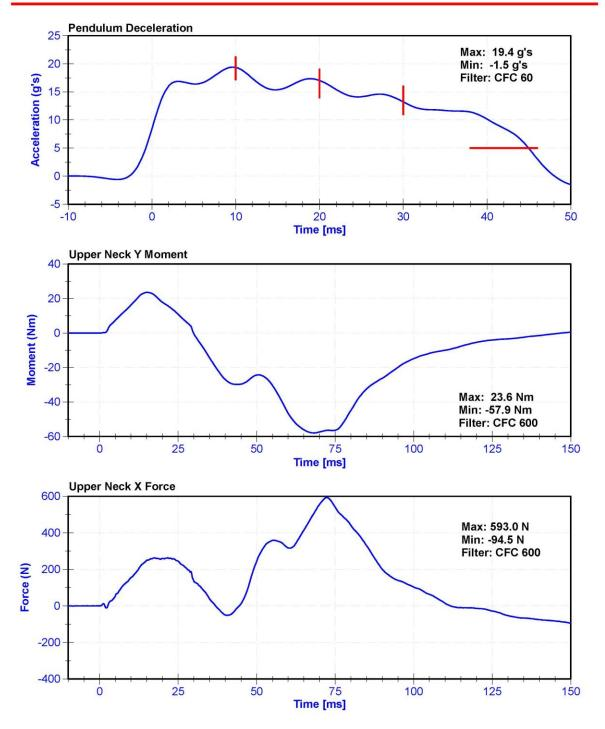
| Test Parameter | Minimum Specification | Maximum Specification | Unit | Result | Pass/Fail |
|---------------------------------------|--------------------------|--------------------------|------|--------|-----------|
| Temperature | 20.6 | 22.2 | °C | 21.4 | Pass |
| Humidity | 10 | 70 | % | 67.8 | Pass |
| Velocity | 5.94 | 6.19 | m/s | 6.005 | Pass |
| Pendulum Deceleration at 10ms | 17.2 | 21.2 | g's | 19.35 | Pass |
| Pendulum Deceleration at 20ms | 14 | 19 | g's | 17.0 | Pass |
| Pendulum Deceleration at 30ms | 11 | 16 | g's | 13.2 | Pass |
| Max. Pendulum Deceleration After 30ms | 0 | 22 | g's | 19.4 | Pass |
| Pendulum Deceleration Time to 5 g's | 38 | 46 | ms | 45.0 | Pass |
| Maximum D Plane Rotation | 81 | 106 | deg | 98.0 | Pass |
| Time to Maximum Rotation | 72 | 82 | ms | 78.1 | Pass |
| Rotation Decay to Zero | 147 | 174 | ms | 159.4 | Pass |
| Minimum Moment About OC | -80 | -52.9 | Nm | -67.28 | Pass |
| Time to Minimum Moment | 65 | 79 | ms | 69.6 | Pass |
| Moment Decay to Zero | 120 | 148 | ms | 140.5 | Pass |

| Channel | Manufacturer | Serial Number | Calibration Date | Calibration Due Date |
|------------------------|----------------|------------------|---------------------|-------------------------|
| Pendulum Accelerometer | ENDEVCO 7231CT | AC-AH5M9 Pend | 1/30/2020 | 1/29/2021 |
| Pendulum Potentiometer | ETI SP22G | DS-LABPOT1 | 9/13/2019 | 9/12/2020 |
| Condyle Potentiometer | ETI SP22G | DS-LABPOT2 | 9/13/2019 | 9/12/2020 |
| Upper Neck Load Cell | Denton IF-205 | LC-280FxGFE | 10/3/2019 | 10/2/2020 |











Certification Report Hybrid 3 - 50th Male Thorax Impact - CFR 572

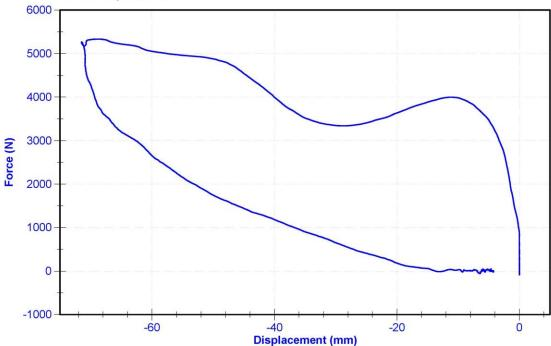
| ATD Manufacturer | Humanetics | Test Technician | C. Mantell |
|-------------------|------------|-----------------------|------------|
| ATD Serial Number | 142 | Laboratory Supervisor | K. Brogan |

Results

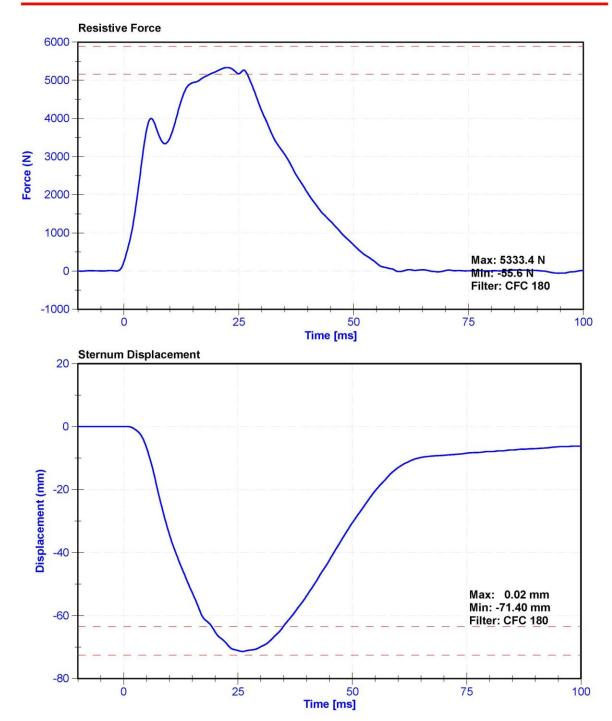
| Test Parameter | Minimum Specification | Maximum Specification | Unit | Result | Pass/Fail |
|--------------------|--------------------------|-----------------------|------|--------|-----------|
| Temperature | 20.6 | 22.2 | °C | 21.4 | Pass |
| Humidity | 10 | 70 | % | 65.8 | Pass |
| Velocity | 6.59 | 6.83 | m/s | 6.626 | Pass |
| Chest Displacement | -72.6 | -63.5 | mm | -71.40 | Pass |
| Resistive Force | 5160 | 5894 | N | 5333.4 | Pass |
| Hysteresis | 65 | 85 | % | 69.6 | Pass |

| Channel | Manufacturer | Serial Number | Calibration Date | Calibration Due Date |
|------------------------|-----------------|------------------|---------------------|-------------------------|
| Pendulum Accelerometer | MSI 64C-2000 | A286228 | 1/29/2020 | 1/28/2021 |
| Chest Potentiometer | Servo 6209-2038 | DS-142 | 6/23/2020 | 12/22/2020 |

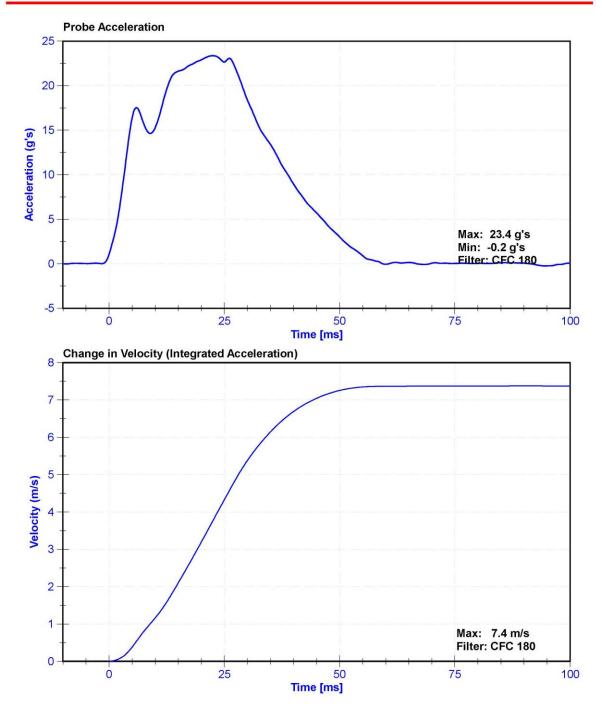














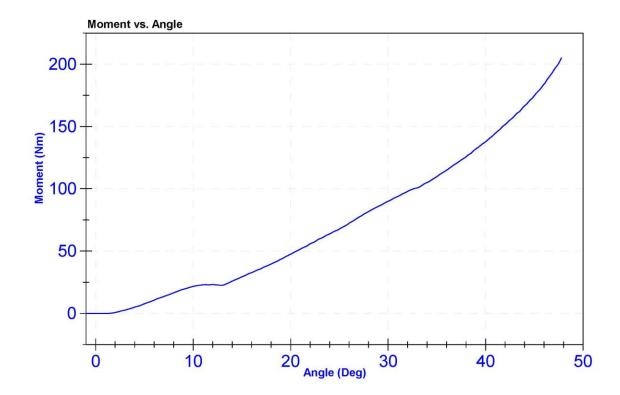
Certification Report Hybrid 3 - 50th Male Hip ROM Left - CFR 572

| ATD Manufacturer | Humanetics | Test Technician | C. Mantell |
|-------------------|------------|-----------------------|------------|
| ATD Serial Number | 142 | Laboratory Supervisor | K. Brogan |

Results

| Test Parameter | Minimum Specification | Maximum Specification | Unit | Result | Pass/Fail |
|----------------------|--------------------------|-----------------------|-------|--------|-----------|
| Temperature | 18.9 | 25.6 | °C | 21.5 | Pass |
| Humidity | 10 | 70 | % | 65.9 | Pass |
| Average Velocity | 5 | 10 | deg/s | 7.3 | Pass |
| Angle at 203Nm | 40 | 50 | deg | 47.7 | Pass |
| Moment at 30 degrees | 0 | 94.9 | Nm | 90.0 | Pass |

| Channel | Manufacturer | Serial Number | Calibration Date | Calibration Due Date |
|---------------|-------------------|------------------|---------------------|-------------------------|
| Potentiometer | ETI SP22 | DS-0008 | 9/18/2019 | 9/17/2020 |
| Load Cell | Key Trans 2301-02 | LC-115 My | 9/12/2019 | 9/11/2020 |



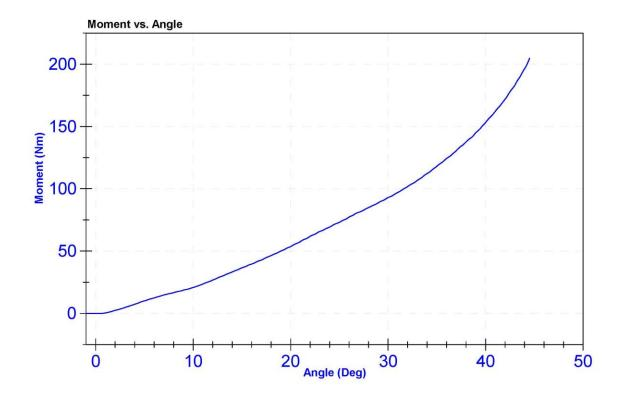
Certification Report Hybrid 3 - 50th Male Hip ROM Right - CFR 572

| ATD Manufacturer | Humanetics | Test Technician | C. Mantell |
|-------------------|------------|-----------------------|------------|
| ATD Serial Number | 142 | Laboratory Supervisor | K. Brogan |

Results

| Test Parameter | Minimum Specification | Maximum Specification | Unit | Result | Pass/Fail |
|----------------------|--------------------------|-----------------------|-------|--------|-----------|
| Temperature | 18.9 | 25.6 | °C | 21.6 | Pass |
| Humidity | 10 | 70 | % | 67.8 | Pass |
| Average Velocity | 5 | 10 | deg/s | 7.3 | Pass |
| Angle at 203Nm | 40 | 50 | deg | 44.4 | Pass |
| Moment at 30 degrees | 0 | 94.9 | Nm | 93.0 | Pass |

| Channel | Manufacturer | Serial Number | Calibration Date | Calibration Due Date |
|---------------|-------------------|------------------|---------------------|-------------------------|
| Potentiometer | ETI SP22 | DS-0008 | 9/18/2019 | 9/17/2020 |
| Load Cell | Key Trans 2301-02 | LC-115 My | 9/12/2019 | 9/11/2020 |





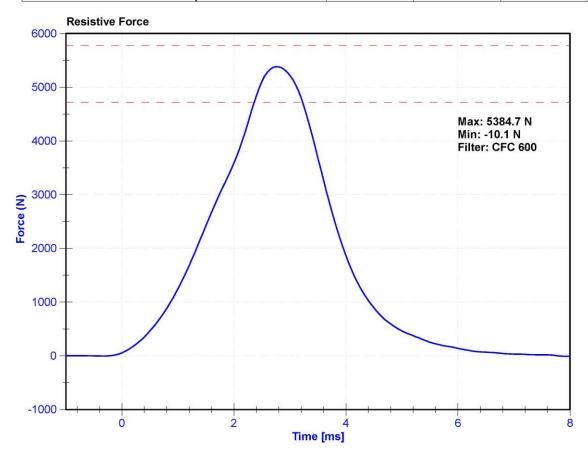
Certification Report Hybrid 3 - 50th Male Knee Impact Left - CFR 572

| ATD Manufacturer | Humanetics | Test Technician | D.Reinhard |
|-------------------|------------|-----------------------|------------|
| ATD Serial Number | 142 | Laboratory Supervisor | K. Brogan |

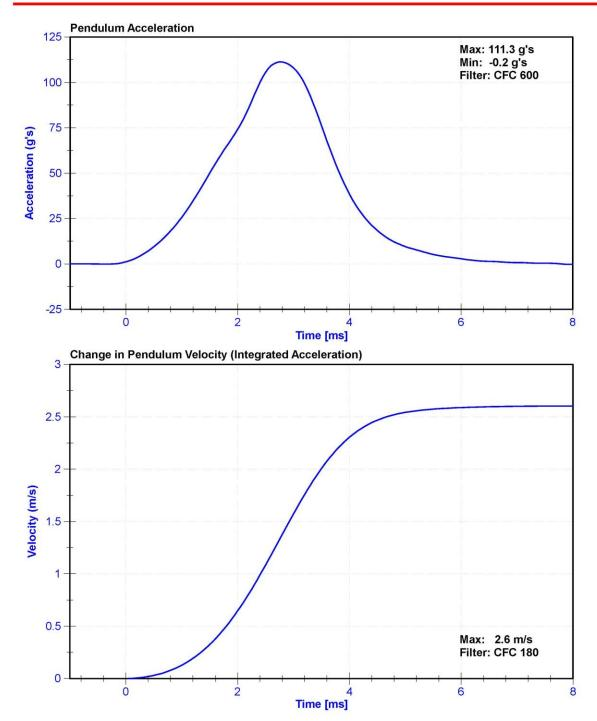
Results

| Test Parameter | Minimum Specification | Maximum Specification | Unit | Result | Pass/Fail |
|-------------------------|--------------------------|-----------------------|------|--------|-----------|
| Temperature | 18.9 | 25.6 | °C | 20.8 | Pass |
| Humidity | 10 | 70 | % | 67 | Pass |
| Velocity | 2.07 | 2.13 | m/s | 2.112 | Pass |
| Maximum Resistive Force | 4720 | 5780 | N | 5384.7 | Pass |

| Channel | Manufacturer | Serial Number | Calibration Date | Calibration Due Date |
|------------------------|--------------|------------------|---------------------|-------------------------|
| Pendulum Accelerometer | MSI 64C-2000 | A286228 | 1/29/2020 | 1/28/2021 |









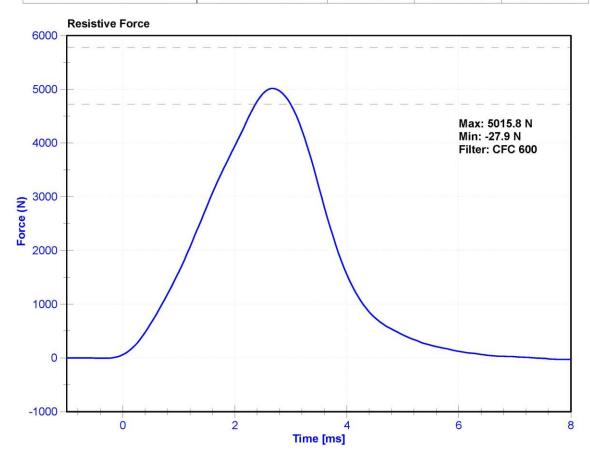
Certification Report Hybrid 3 - 50th Male Knee Impact Right - CFR 572

| ATD Manufacturer | Humanetics | Test Technician | D.Reinhard |
|-------------------|------------|-----------------------|------------|
| ATD Serial Number | 142 | Laboratory Supervisor | K. Brogan |

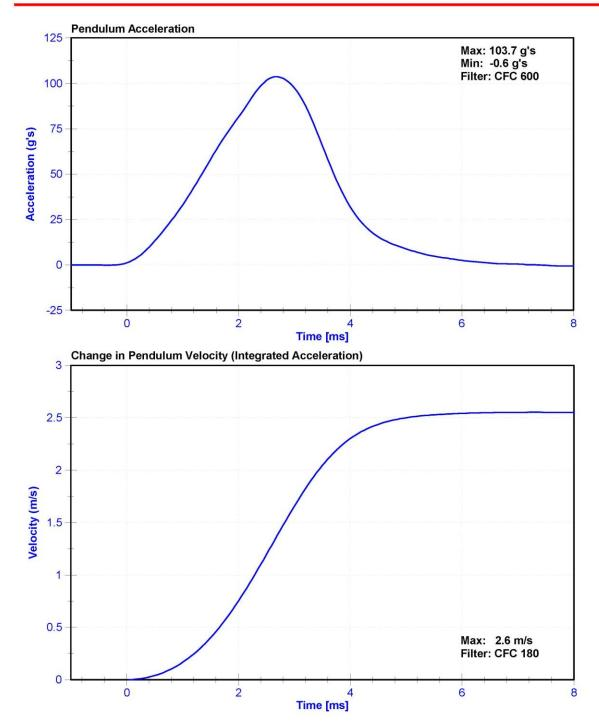
Results

| Test Parameter | Minimum Specification | Maximum Specification | Unit | Result | Pass/Fail |
|-------------------------|--------------------------|-----------------------|------|--------|-----------|
| Temperature | 18.9 | 25.6 | °C | 20.6 | Pass |
| Humidity | 10 | 70 | % | 65 | Pass |
| Velocity | 2.07 | 2.13 | m/s | 2.115 | Pass |
| Maximum Resistive Force | 4720 | 5780 | N | 5015.8 | Pass |

| Channel | Manufacturer | Serial Number | Calibration Date | Calibration Due Date |
|------------------------|--------------|------------------|---------------------|-------------------------|
| Pendulum Accelerometer | MSI 64C-2000 | A286228 | 1/29/2020 | 1/28/2021 |







CALIBRATION TEST RESULTS

PRE-TEST

HYBRID III 5TH PERCENTILE - PASSENGER ATD

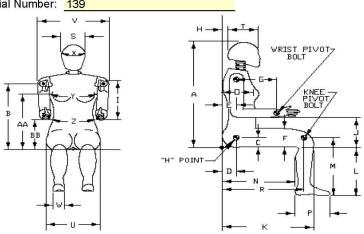
SERIAL NO: 139



External Measurements - Hybrid 3 - 5th Female

Technician: K. Brogan Date: 08/03/2020

Dummy Serial Number: 139



| Symbol | Description | | ication m) | Result (mm) | Pass/Fail |
|--------|--|------------|---------------|----------------|-----------|
| Α | Sitting Height | | 800 | 791 | Pass |
| В | Shoulder Pivot Height | 775 432 | 457 | 446 | Pass |
| C | H-Point Height | 81 | 86 | 84 | Pass |
| D | H-Point from Backline | 145 | 150 | 146 | Pass |
| E | Shoulder Pivot from Backline | 69 | 84 | 78 | Pass |
| F | Thigh Clearance | 119 | 135 | 128 | Pass |
| G | Back of Elbow to Wrist Pivot | 244 | 259 | 254 | Pass |
| Н | Head Back to Backline | 43 | 48 | 45 | Pass |
| I | Shoulder to Elbow Length | 277 | 297 | 289 | Pass |
| J | Elbow Rest Height | 183 | 203 | 195 | Pass |
| K | Buttock to Knee Length | 521 | 546 | 542 | Pass |
| L | Popliteal Height | 356 | 376 | 363 | Pass |
| М | Knee Pivot Height | 394 | 419 | 402 | Pass |
| N | Buttock Popliteal Length | 414 | 439 | 425 | Pass |
| 0 | Chest Depth without Jacket | 175 | 191 | 185 | Pass |
| Р | Foot Length (right) | 219 | 234 | 225 | Pass |
| R | Buttock To Knee Pivot Length | 457 | 483 | 473 | Pass |
| S | Head Breadth | 137 | 147 | 143 | Pass |
| Т | Head Depth | 178 | 188 | 182 | Pass |
| U | Hip Breadth | 300 | 315 | 310 | Pass |
| V | Shoulder Breadth | 351 | 366 | 362 | Pass |
| W | Foot Breadth | 79 | 94 | 87 | Pass |
| X | Head Circumference | 528 | 549 | 535 | Pass |
| Υ | Chest Circumference with Jacket | 851 | 881 | 861 | Pass |
| Z | Waist Circumference | 460 | 790 | 773 | Pass |
| AA | Reference Location (Chest Circumference) | 333 | 358 | 345 | Pass |
| BB | Reference Location (Waist Circumference) | 160 | 170 | 165 | Pass |

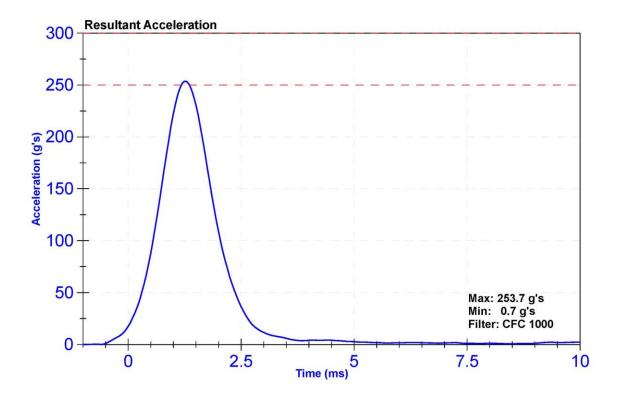
Certification Report Hybrid 3 - 5th Female Head Drop - CFR 572

| ATD Manufacturer | Denton | Test Technician | D.Reinhard |
|-------------------|--------|-----------------------|------------|
| ATD Serial Number | 139 | Laboratory Supervisor | K. Brogan |

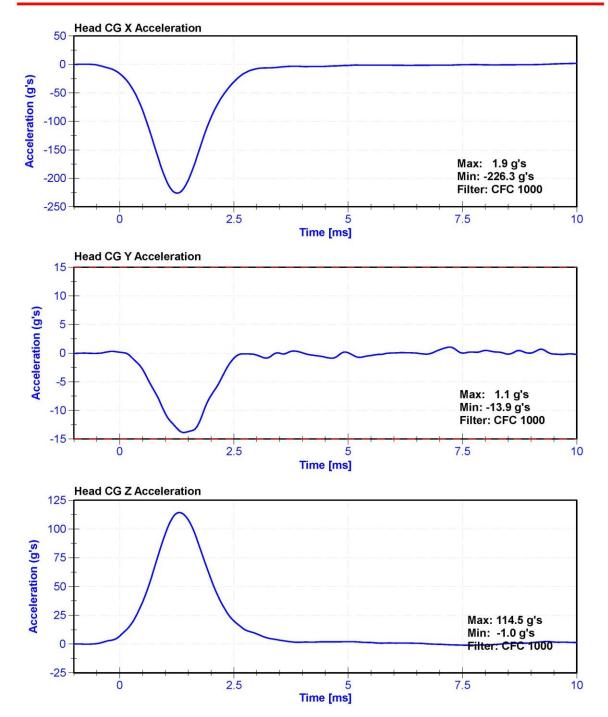
Results

| Test Parameter | Minimum Specification | Maximum Specification | Unit | Result | Pass/Fail |
|------------------------|--------------------------|--------------------------|------|--------|-----------|
| Temperature | 18.9 | 25.6 | °C | 20.6 | Pass |
| Humidity | 10 | 70 | % | 67 | Pass |
| Resultant Acceleration | 250 | 300 | g's | 253.7 | Pass |
| Oscillation | 0 | 10 | % | 1.7 | Pass |
| Lateral Acceleration | -15 | 15 | g's | -13.9 | Pass |

| Channel | Manufacturer | Serial Number | Calibration Date | Calibration Due Date |
|-----------------|----------------|------------------|---------------------|-------------------------|
| X Accelerometer | ENDEVCO 7264CT | AC-P19343 | 2/21/2020 | 8/21/2020 |
| Y Accelerometer | MSI 64C-2000 | A278994 | 5/8/2020 | 11/6/2020 |
| Z Accelerometer | ENDEVCO 7264CT | AC-P23993 | 2/21/2020 | 8/21/2020 |









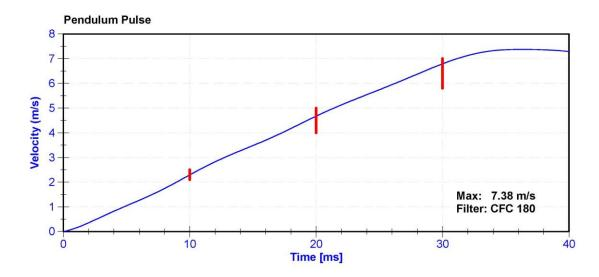
Certification Report Hybrid 3 - 5th Female Neck Flexion - CFR 572

| ATD Manufacturer | Denton | Test Technician | D.Reinhard |
|-------------------|--------|-----------------------|------------|
| ATD Serial Number | 139 | Laboratory Supervisor | K. Brogan |

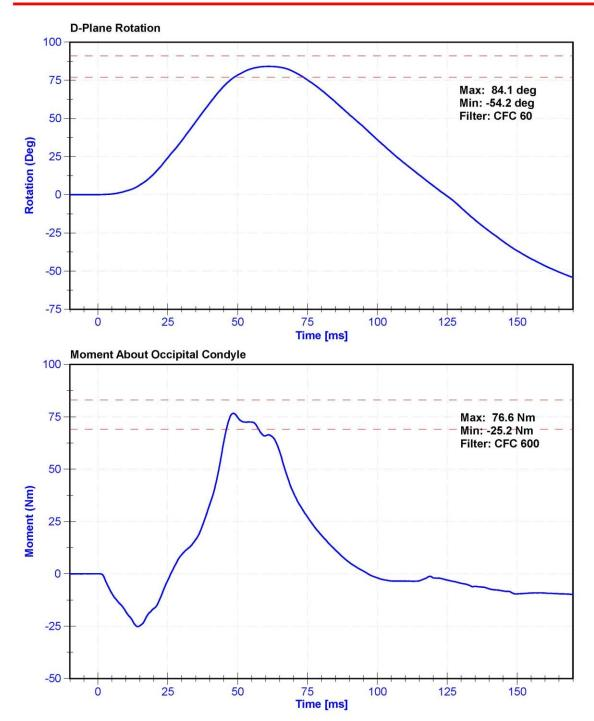
Results

| Test Parameter | Minimum Specification | Maximum Specification | Unit | Result | Pass/Fail |
|-------------------------------------|--------------------------|--------------------------|------|--------|-----------|
| Temperature | 20.6 | 22.2 | °C | 21.0 | Pass |
| Humidity | 10 | 70 | % | 69.0 | Pass |
| Velocity | 6.89 | 7.13 | m/s | 6.958 | Pass |
| Pendulum Impulse at 10ms | 2.1 | 2.5 | m/s | 2.29 | Pass |
| Pendulum Impulse at 20ms | 4.0 | 5.0 | m/s | 4.67 | Pass |
| Pendulum Impulse at 30ms | 5.8 | 7.0 | m/s | 6.79 | Pass |
| Max D Plane Rotation | 77 | 91 | deg | 84.1 | Pass |
| Max Moment During Rotation Interval | 69 | 83 | Nm | 76.6 | Pass |
| Moment Decay to 10.0 Nm | 80 | 100 | ms | 86.1 | Pass |

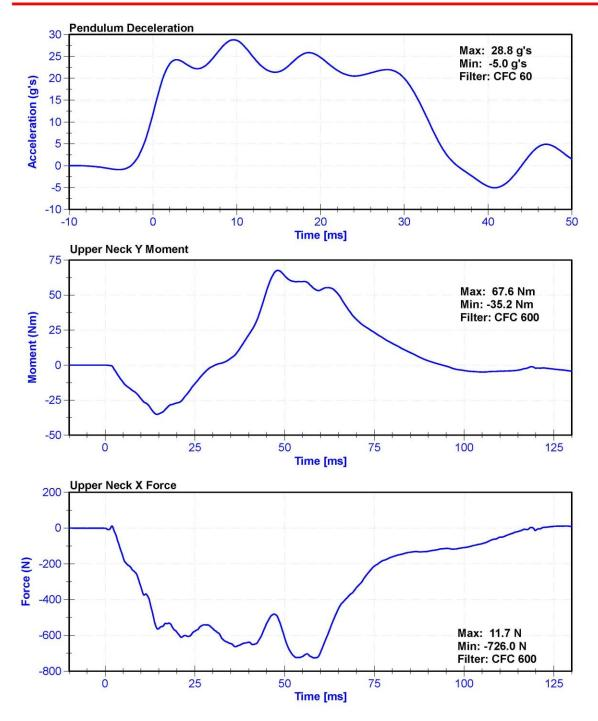
| Channel | Manufacturer | Serial Number | Calibration Date | Calibration Due Date |
|------------------------|----------------|------------------|---------------------|-------------------------|
| Pendulum Accelerometer | ENDEVCO 7231CT | AC-AH5M9 Pend | 1/30/2020 | 1/29/2021 |
| Pendulum Potentiometer | ETI SP22G | DS-LABPOT1 | 9/13/2019 | 9/12/2020 |
| Condyle Potentiometer | ETI SP22G | DS-LABPOT2 | 9/13/2019 | 9/12/2020 |
| Upper Neck Load Cell | Denton 1716A | LC-1916Fx | 10/3/2019 | 10/2/2020 |











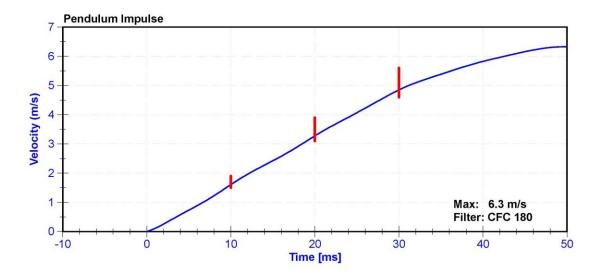
Certification Report Hybrid 3 - 5th Female Neck Extension - CFR 572

| ATD Manufacturer | Denton | Test Technician | D.Reinhard |
|-------------------|--------|-----------------------|------------|
| ATD Serial Number | 139 | Laboratory Supervisor | K. Brogan |

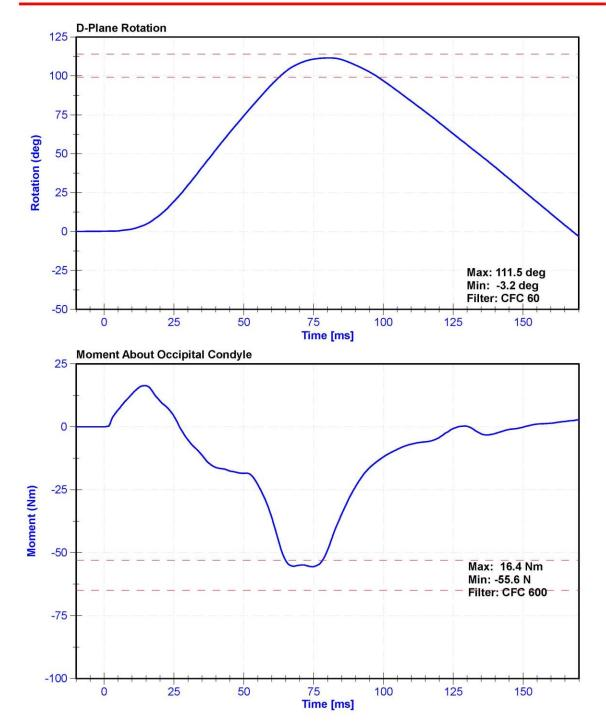
Results

| Test Parameter | Minimum Specification | Maximum Specification | Unit | Result | Pass/Fail |
|---------------------------------|--------------------------|-----------------------|------|--------|-----------|
| Temperature | 20.6 | 22.2 | °C | 20.8 | Pass |
| Humidity | 10 | 70 | % | 67.0 | Pass |
| Velocity | 5.95 | 6.19 | m/s | 6.046 | Pass |
| Pendulum Impulse at 10ms | 1.5 | 1.9 | m/s | 1.61 | Pass |
| Pendulum Impulse at 20ms | 3.1 | 3.9 | m/s | 3.28 | Pass |
| Pendulum Impulse at 30ms | 4.6 | 5.6 | m/s | 4.85 | Pass |
| D Plane Rotation | 99 | 114 | deg | 111.5 | Pass |
| Moment During Rotation Interval | -65 | -53 | Nm | -55.6 | Pass |
| Moment Decay to -10Nm | 94 | 114 | ms | 103.1 | Pass |

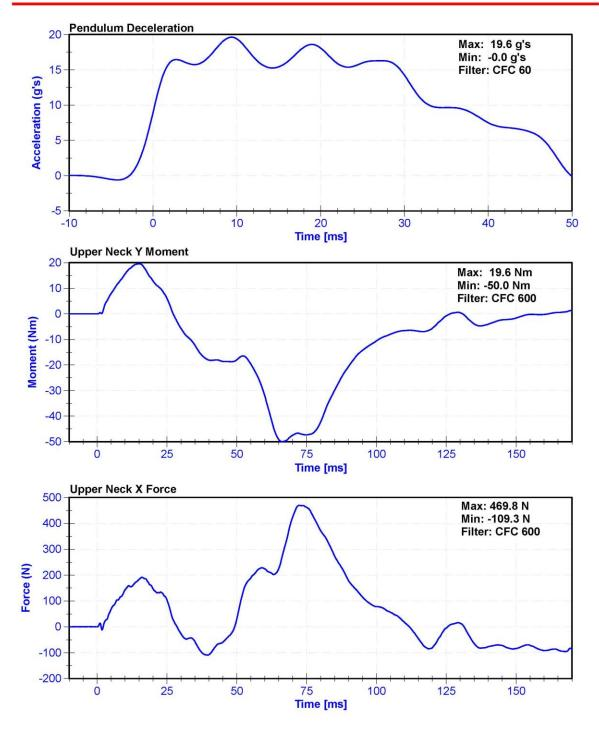
| Channel | Manufacturer | Serial Number | Calibration Date | Calibration Due Date |
|------------------------|----------------|------------------|---------------------|-------------------------|
| Pendulum Accelerometer | ENDEVCO 7231CT | AC-AH5M9 Pend | 1/30/2020 | 1/29/2021 |
| Pendulum Potentiometer | ETI SP22G | DS-LABPOT1 | 9/13/2019 | 9/12/2020 |
| Condyle Potentiometer | ETI SP22G | DS-LABPOT2 | 9/13/2019 | 9/12/2020 |
| Upper Neck Load Cell | Denton 1716A | LC-1916Fx | 10/3/2019 | 10/2/2020 |













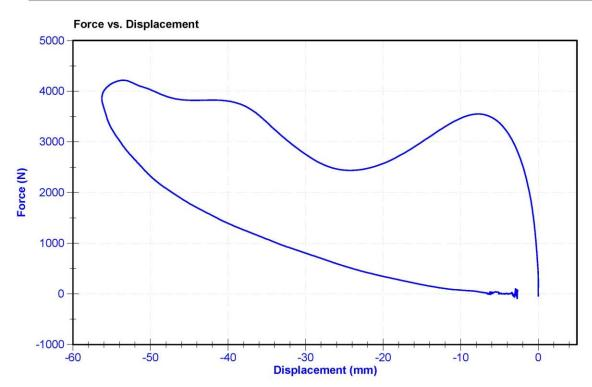
Certification Report Hybrid 3 - 5th Female Thorax Impact - CFR 572

| ATD Manufacturer | Denton | Test Technician | D.Reinhard |
|-------------------|--------|-----------------------|------------|
| ATD Serial Number | 139 | Laboratory Supervisor | K. Brogan |

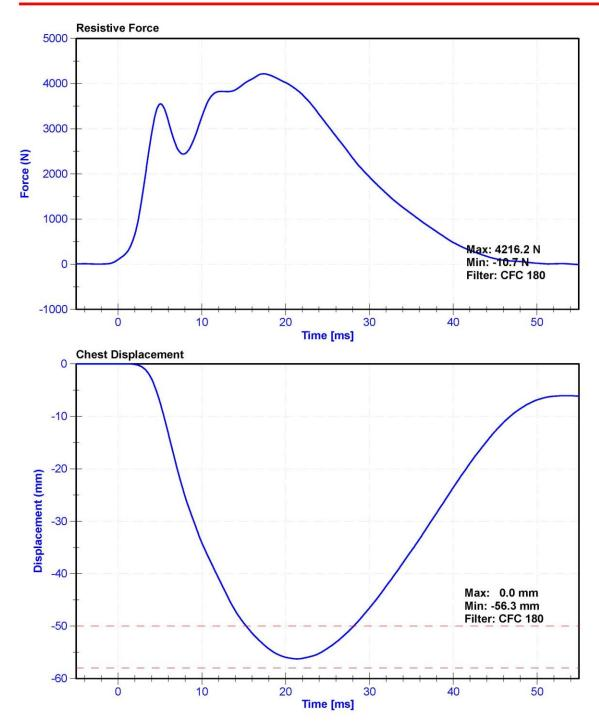
Results

| Test Parameter | Minimum Specification | Maximum Specification | Unit | Result | Pass/Fail |
|--------------------------------------|--------------------------|-----------------------|------|--------|-----------|
| Temperature | 20.6 | 22.2 | °C | 20.7 | Pass |
| Humidity | 10 | 70 | % | 65 | Pass |
| Velocity | 6.59 | 6.83 | m/s | 6.699 | Pass |
| Chest Deflection | -58 | -50 | mm | -56.3 | Pass |
| Maximum Resistive Force (50 to 58mm) | 3900 | 4400 | N | 4216.2 | Pass |
| Maximum Resistive Force (18 to 50mm) | 0 | 4600 | N | 4025.2 | Pass |
| Hysteresis | 69 | 85 | % | 70.1 | Pass |

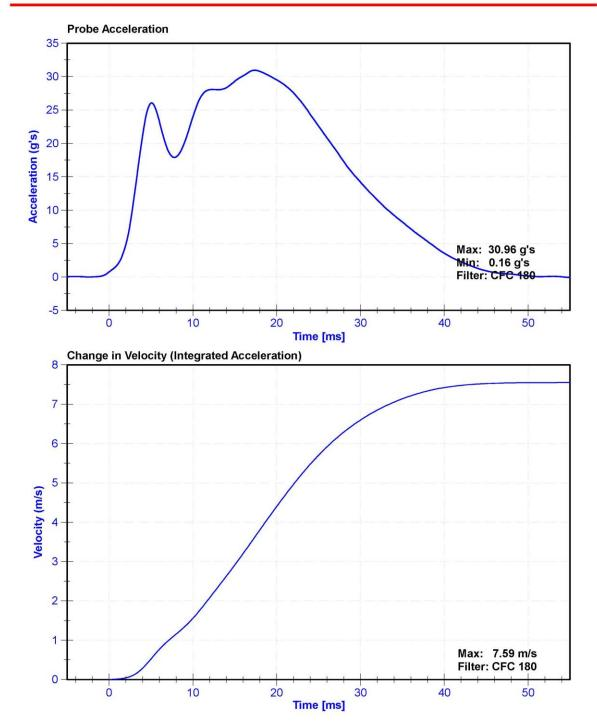
| Channel | Manufacturer | Serial Number | Calibration Date | Calibration Due Date |
|------------------------|--------------|------------------|---------------------|-------------------------|
| Pendulum Accelerometer | MSI 64C-2000 | A286228 | 1/29/2020 | 1/28/2021 |
| Chest Potentiometer | SERVO H3CD | DS-503 | 4/2/2020 | 10/1/2020 |













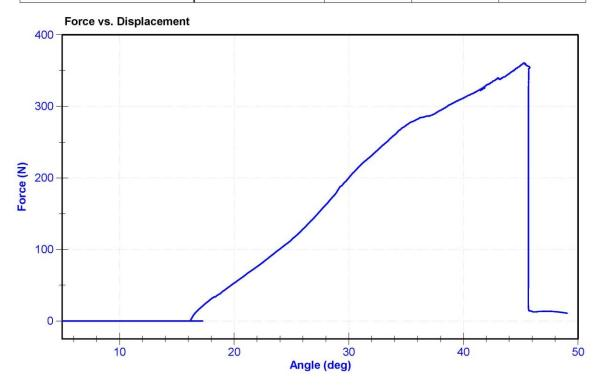
Certification Report Hybrid 3 - 5th Female Torso Flexion - CFR 572

| ATD Manufacturer | Denton | Test Technician | D.Reinhard |
|-------------------|--------|-----------------------|------------|
| ATD Serial Number | 139 | Laboratory Supervisor | K.Brogan |

Results

| Test Parameter | Minimum Specification | Maximum Specification | Unit | Result | Pass/Fail |
|----------------------------------|--------------------------|--------------------------|------|--------|-----------|
| Temperature | 18.6 | 25.6 | °C | 21 | Pass |
| Humidity | 10 | 70 | % | 62 | Pass |
| Initial Angle | 0 | 20 | deg | 15.9 | Pass |
| Force at 45 Degrees | 320 | 390 | N | 360.7 | Pass |
| Return Angle Relative to Initial | 0 | 8 | deg | 2.0 | Pass |

| Channel | nel Manufacturer Seria Numb | | Calibration Date | Calibration Due Date | |
|---------------|--------------------------------|-------------|---------------------|-------------------------|--|
| Potentiometer | Rieker N4C-1 | DS-13051548 | 2019-12-09 | 2020-12-08 | |
| Load Cell | Interface SML-200 | LC-493319 | 2020-01-10 | 2021-01-09 | |





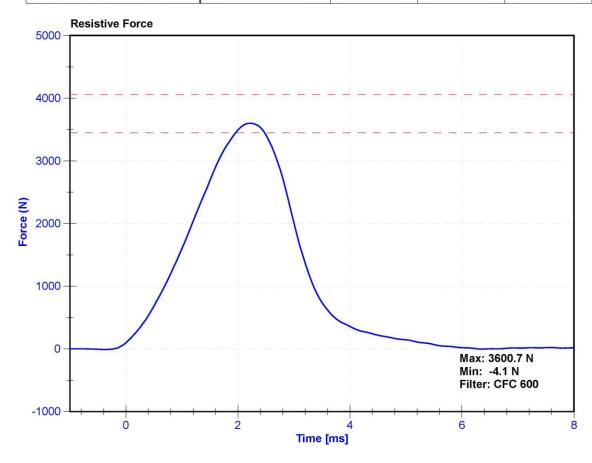
Certification Report Hybrid 3 - 5th Female Knee Impact Left - CFR 572

| ATD Manufacturer | Denton | Test Technician | D.Reinhard |
|-------------------|--------|-----------------------|------------|
| ATD Serial Number | 139 | Laboratory Supervisor | K.Brogan |

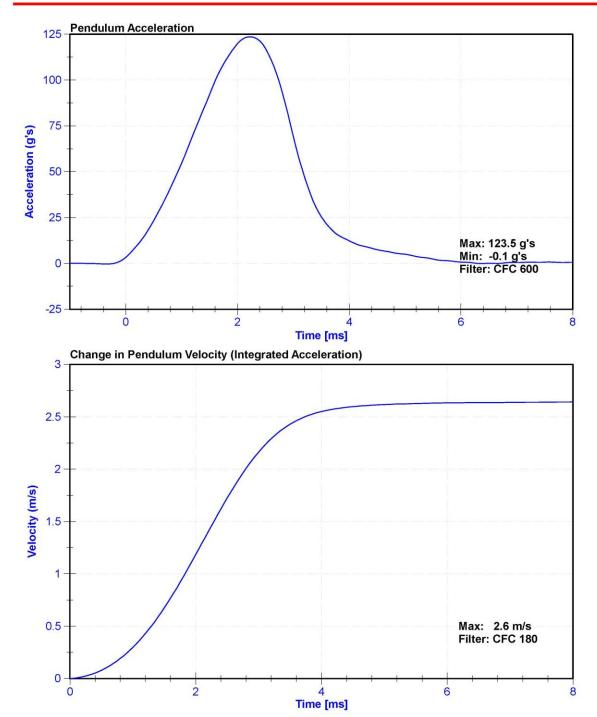
Results

| Test Parameter | Minimum Specification | Maximum Specification | Unit | Result | Pass/Fail |
|-----------------|--------------------------|-----------------------|------|--------|-----------|
| Temperature | 18.9 | 25.6 | °C | 20.8 | Pass |
| Humidity | 10 | 70 | % | 67.0 | Pass |
| Velocity | 2.07 | 2.13 | m/s | 2.111 | Pass |
| Resistive Force | 3450 | 4060 | N | 3600.7 | Pass |

| Channel | Manufacturer | Serial Number | Calibration Date | Calibration Due Date |
|------------------------|--------------|------------------|---------------------|-------------------------|
| Pendulum Accelerometer | MSI 64C-2000 | A286228 | 1/29/2020 | 1/28/2021 |









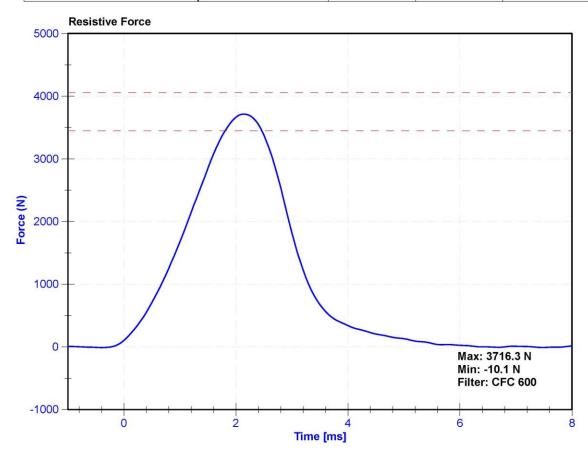
Certification Report Hybrid 3 - 5th Female Knee Impact Right - CFR 572

| ATD Manufacturer | Denton | Test Technician | D.Reinhard |
|-------------------|--------|-----------------------|------------|
| ATD Serial Number | 139 | Laboratory Supervisor | K. Brogan |

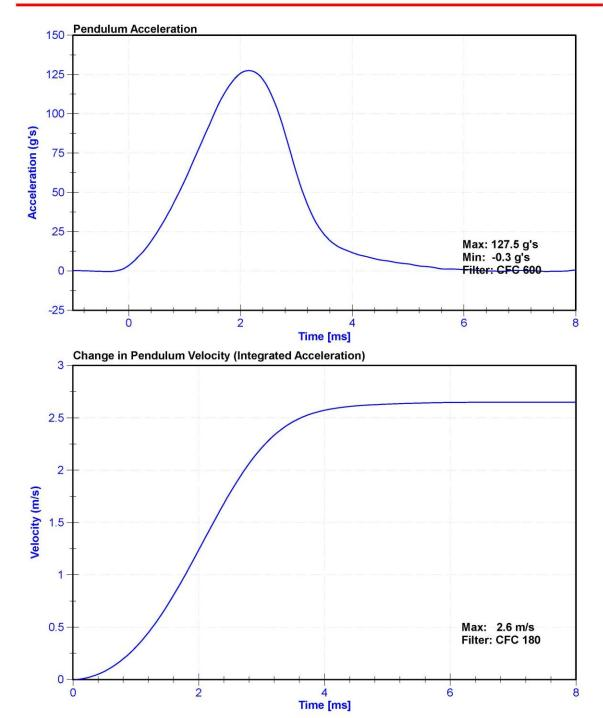
Results

| Test Parameter | Minimum Specification | Maximum Specification | Unit | Result | Pass/Fail |
|-----------------|--------------------------|--------------------------|------|--------|-----------|
| Temperature | 18.9 | 25.6 | °C | 20.6 | Pass |
| Humidity | 10 | 70 | % | 67.0 | Pass |
| Velocity | 2.07 | 2.13 | m/s | 2.105 | Pass |
| Resistive Force | 3450 | 4060 | N | 3716.3 | Pass |

| Channel | Manufacturer | Serial Number | Calibration Date | Calibration Due Date |
|------------------------|--------------|------------------|---------------------|-------------------------|
| Pendulum Accelerometer | MSI 64C-2000 | A286228 | 1/29/2020 | 1/28/2021 |







CALIBRATION TEST RESULTS

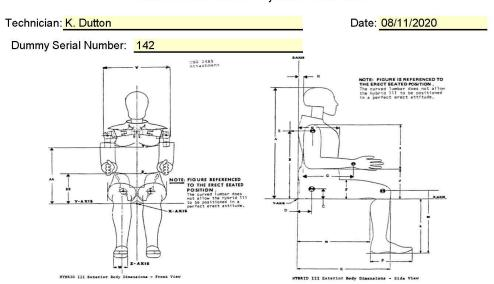
POST-TEST

HYBRID III 50TH PERCENTILE MALE - DRIVER ATD

SERIAL NO: 142



External Measurements - Hybrid 3 - 50th Male



| Symbol | Description | | ication | Result | Pass/Fail |
|--------|--|------|---------|--------|-----------|
| Symbol | Description | (i | n) | (in) | ass/ all |
| Α | Sitting Height | 34.6 | 35.0 | 34.8 | Pass |
| В | Shoulder Pivot Height | 19.9 | 20.5 | 20.2 | Pass |
| С | H-Point Height | 3.3 | 3.5 | 3.4 | Pass |
| D | H-Point from Backline | 5.3 | 5.5 | 5.4 | Pass |
| E | Shoulder Pivot from Backline | 3.3 | 3.7 | 3.6 | Pass |
| F | Thigh Clearance | 5.5 | 6.1 | 5.9 | Pass |
| G | Back of Elbow to Wrist Pivot | 11.4 | 12.0 | 11.6 | Pass |
| Н | Head Back to Backline | 1.6 | 1.8 | 1.7 | Pass |
| T | Shoulder to Elbow Length | 13.0 | 13.6 | 13.4 | Pass |
| J | Elbow Rest Height | 7.5 | 8.3 | 8.1 | Pass |
| K | Buttock to Knee Length | 22.8 | 23.8 | 23.1 | Pass |
| L | Popliteal Height | 16.9 | 17.9 | 17.4 | Pass |
| М | Knee Pivot Height | 19.1 | 19.7 | 19.5 | Pass |
| N | Buttock Popliteal Length | 17.8 | 18.8 | 18.4 | Pass |
| 0 | Chest Depth without Jacket | 8.4 | 9.0 | 8.6 | Pass |
| Р | Foot Length (right) | 9.9 | 10.5 | 10.2 | Pass |
| V | Shoulder Breadth | 16.3 | 17.2 | 16.9 | Pass |
| W | Foot Breadth | 3.6 | 4.2 | 3.8 | Pass |
| Υ | Chest Circumference with Jacket | 38.2 | 39.4 | 38.8 | Pass |
| Z | Waist Circumference | 32.9 | 34.1 | 33.7 | Pass |
| AA | Reference Location (Chest Circumference) | 16.9 | 17.1 | 17.0 | Pass |
| BB | Reference Location (Waist Circumference) | 8.9 | 9.1 | 9.0 | Pass |

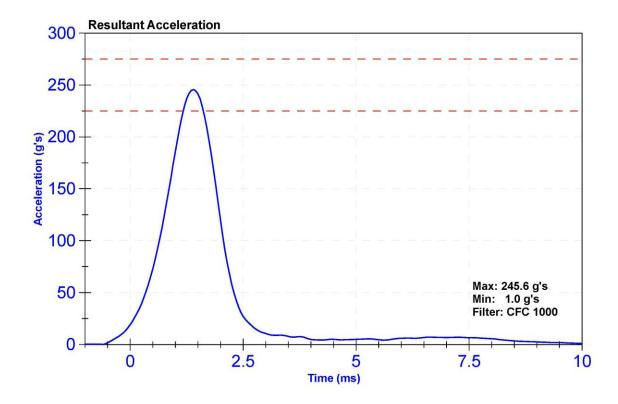
Certification Report Hybrid 3 - 50th Male Head Drop - CFR 572

| ATD Manufacturer | Humanetics | Test Technician | C. Mantell |
|-------------------|------------|-----------------------|------------|
| ATD Serial Number | 142 | Laboratory Supervisor | K. Brogan |

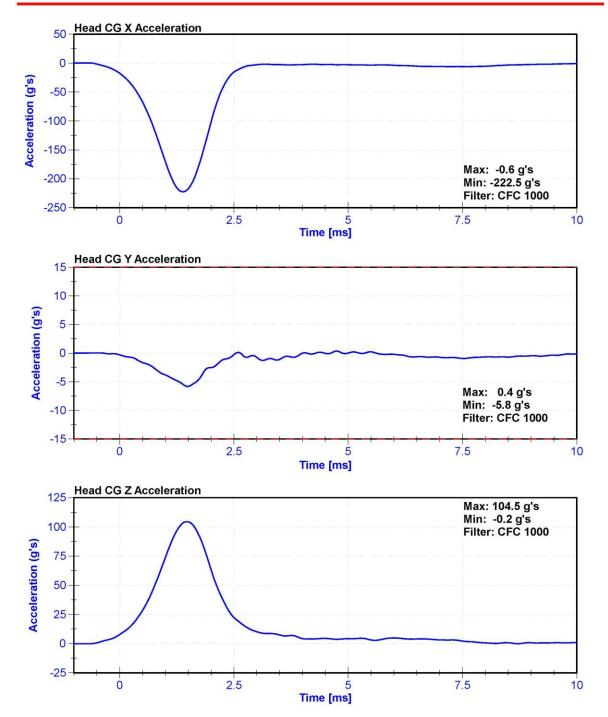
Results

| Test Parameter | Minimum Specification | Maximum Specification | Unit | Result | Pass/Fail |
|------------------------|--------------------------|--------------------------|------|--------|-----------|
| Temperature | 18.9 | 25.6 | °C | 21.3 | Pass |
| Humidity | 10 | 70 | % | 55.6 | Pass |
| Resultant Acceleration | 225 | 275 | g's | 245.6 | Pass |
| Oscillation | 0 | 10 | % | 3.6 | Pass |
| Lateral Acceleration | -15 | 15 | g's | -5.8 | Pass |

| Channel | Manufacturer | Serial Number | Calibration Date | Calibration Due Date |
|-----------------|--------------|------------------|---------------------|-------------------------|
| X Accelerometer | ENDEVCO 7264 | P51681 | 4/17/2020 | 10/16/2020 |
| Y Accelerometer | ENDEVCO 7264 | P64151 | 4/17/2020 | 10/16/2020 |
| Z Accelerometer | ENDEVCO 7264 | P52114 | 4/17/2020 | 10/16/2020 |









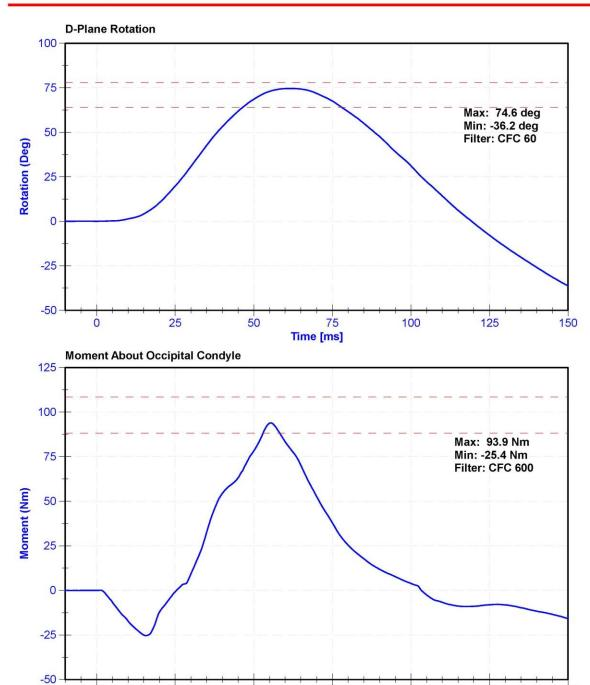
Certification Report Hybrid 3 - 50th Male Neck Flexion - CFR 572

| ATD Manufacturer | Humanetics | Test Technician | E. Helenbrook |
|-------------------|------------|-----------------------|---------------|
| ATD Serial Number | 142 | Laboratory Supervisor | K. Brogan |

Results

| Test Parameter | Minimum Specification | Maximum Specification | Unit | Result | Pass/Fail |
|---------------------------------------|--------------------------|-----------------------|------|--------|-----------|
| Temperature | 20.6 | 22.2 | °C | 21.5 | Pass |
| Humidity | 10 | 70 | % | 65.7 | Pass |
| Velocity | 6.89 | 7.13 | m/s | 6.958 | Pass |
| Pendulum Deceleration at 10ms | 22.5 | 27.5 | g's | 25.91 | Pass |
| Pendulum Deceleration at 20ms | 17.6 | 22.6 | g's | 21.34 | Pass |
| Pendulum Deceleration at 30ms | 12.5 | 18.5 | g's | 14.03 | Pass |
| Max. Pendulum Deceleration After 30ms | 0 | 29 | g's | 26.0 | Pass |
| Pendulum Deceleration Time to 5 g's | 34 | 42 | ms | 42.0 | Pass |
| Maximum D Plane Rotation | 64 | 78 | deg | 74.6 | Pass |
| Time to Maximum Rotation | 57 | 64 | ms | 61.5 | Pass |
| Rotation Decay to Zero | 113 | 127 | ms | 119.3 | Pass |
| Moment About Occipital Condyle | 88.1 | 108.4 | Nm | 93.86 | Pass |
| Time to Maximum Moment | 47 | 58 | ms | 55.4 | Pass |
| Moment Decay to Zero | 97 | 107 | ms | 103.4 | Pass |

| Channel | Manufacturer | Serial Number | Calibration Date | Calibration Due Date |
|------------------------|----------------|------------------|---------------------|-------------------------|
| Pendulum Accelerometer | ENDEVCO 7231CT | AC-AH5M9 Pend | 1/30/2020 | 1/29/2021 |
| Pendulum Potentiometer | ETI SP22G | DS-LABPOT1 | 9/13/2019 | 9/12/2020 |
| Condyle Potentiometer | ETI SP22G | DS-LABPOT2 | 9/13/2019 | 9/12/2020 |
| Upper Neck Load Cell | Denton IF-205 | LC-280FxGFE | 10/3/2019 | 10/2/2020 |



75 **Time [ms]** 100

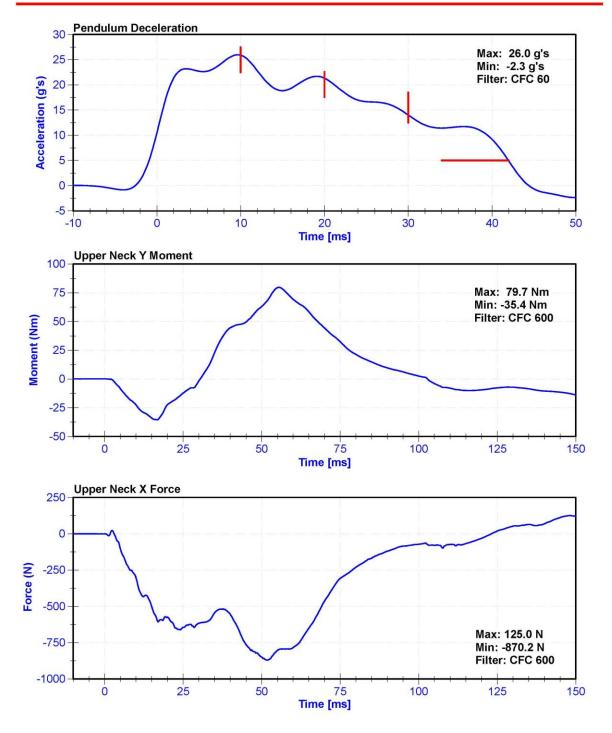
125

150

25

50







Certification Report Hybrid 3 - 50th Male Neck Extension - CFR 572

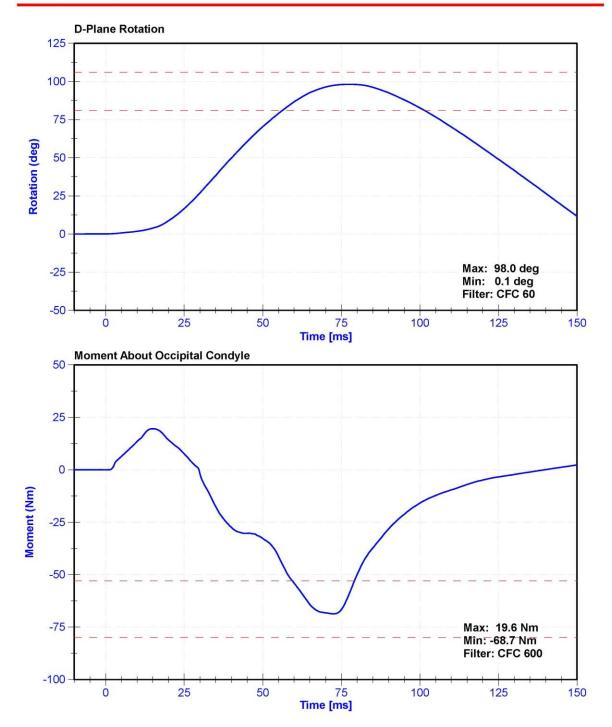
| ATD Manufacturer | Humanetics | Test Technician | C. Mantell |
|-------------------|------------|-----------------------|------------|
| ATD Serial Number | 142 | Laboratory Supervisor | K. Brogan |

Results

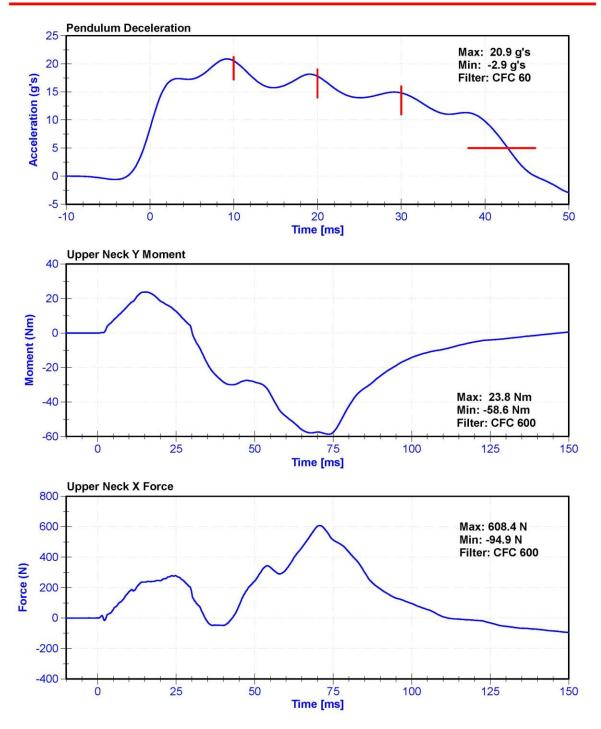
| Test Parameter | Minimum Specification | Maximum Specification | Unit | Result | Pass/Fail |
|---------------------------------------|--------------------------|--------------------------|------|--------|-----------|
| Temperature | 20.6 | 22.2 | °C | 21.5 | Pass |
| Humidity | 10 | 70 | % | 67 | Pass |
| Velocity | 5.94 | 6.19 | m/s | 6.005 | Pass |
| Pendulum Deceleration at 10ms | 17.2 | 21.2 | g's | 20.52 | Pass |
| Pendulum Deceleration at 20ms | 14 | 19 | g's | 17.8 | Pass |
| Pendulum Deceleration at 30ms | 11 | 16 | g's | 14.8 | Pass |
| Max. Pendulum Deceleration After 30ms | 0 | 22 | g's | 20.9 | Pass |
| Pendulum Deceleration Time to 5 g's | 38 | 46 | ms | 42.8 | Pass |
| Maximum D Plane Rotation | 81 | 106 | deg | 98.0 | Pass |
| Time to Maximum Rotation | 72 | 82 | ms | 77.5 | Pass |
| Rotation Decay to Zero | 147 | 174 | ms | 158.1 | Pass |
| Minimum Moment About OC | -80 | -52.9 | Nm | -68.71 | Pass |
| Time to Minimum Moment | 65 | 79 | ms | 72.5 | Pass |
| Moment Decay to Zero | 120 | 148 | ms | 139.8 | Pass |

| Channel | Manufacturer | Serial Number | Calibration Date | Calibration Due Date |
|------------------------|----------------|------------------|---------------------|-------------------------|
| Pendulum Accelerometer | ENDEVCO 7231CT | AC-AH5M9 Pend | 1/30/2020 | 1/29/2021 |
| Pendulum Potentiometer | ETI SP22G | DS-LABPOT1 | 9/13/2019 | 9/12/2020 |
| Condyle Potentiometer | ETI SP22G | DS-LABPOT2 | 9/13/2019 | 9/12/2020 |
| Upper Neck Load Cell | Denton IF-205 | LC-280FxGFE | 10/3/2019 | 10/2/2020 |











Certification Report Hybrid 3 - 50th Male Thorax Impact - CFR 572

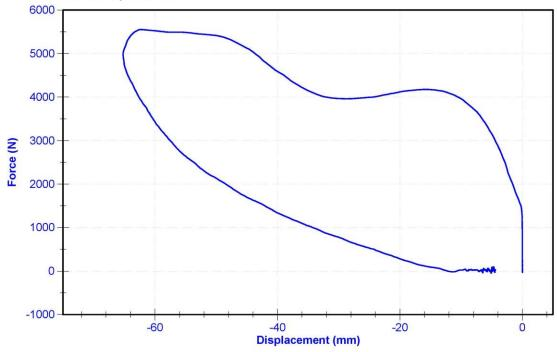
| ATD Manufacturer | Humanetics | Test Technician | D.Reinhard |
|-------------------|------------|-----------------------|------------|
| ATD Serial Number | 142 | Laboratory Supervisor | K. Brogan |

Results

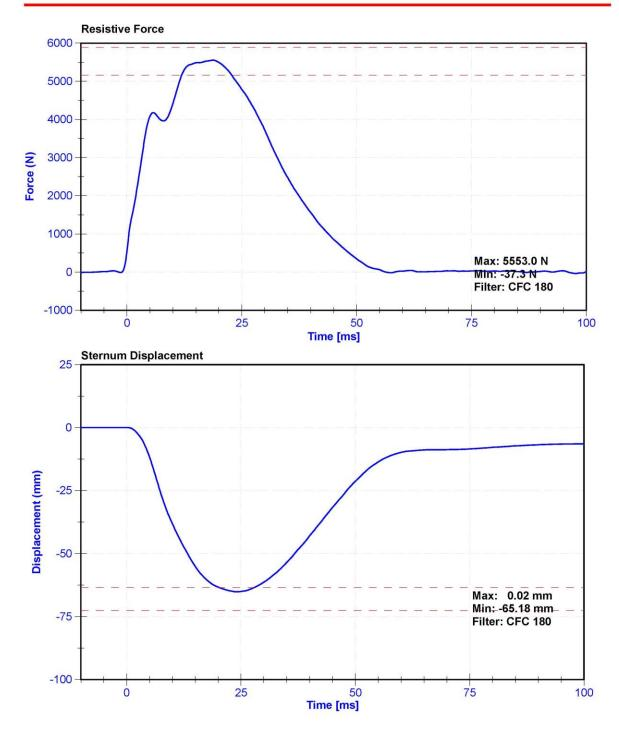
| Test Parameter | Minimum Specification | Maximum Specification | Unit | Result | Pass/Fail |
|--------------------|--------------------------|--------------------------|------|--------|-----------|
| Temperature | 20.6 | 22.2 | °C | 20.7 | Pass |
| Humidity | 10 | 70 | % | 56 | Pass |
| Velocity | 6.59 | 6.83 | m/s | 6.597 | Pass |
| Chest Displacement | -72.6 | -63.5 | mm | -65.18 | Pass |
| Resistive Force | 5160 | 5894 | N | 5553.0 | Pass |
| Hysteresis | 65 | 85 | % | 71.5 | Pass |

| Channel | Manufacturer | Serial Number | Calibration Date | Calibration Due Date |
|------------------------|-----------------|------------------|---------------------|-------------------------|
| Pendulum Accelerometer | MSI 64C-2000 | A286228 | 1/29/2020 | 1/28/2021 |
| Chest Potentiometer | Servo 6209-2038 | DS-142 | 6/23/2020 | 12/22/2020 |

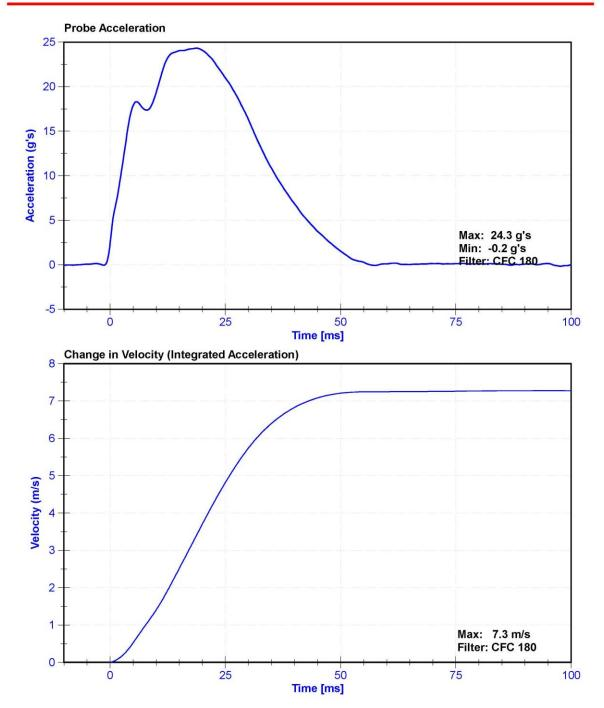














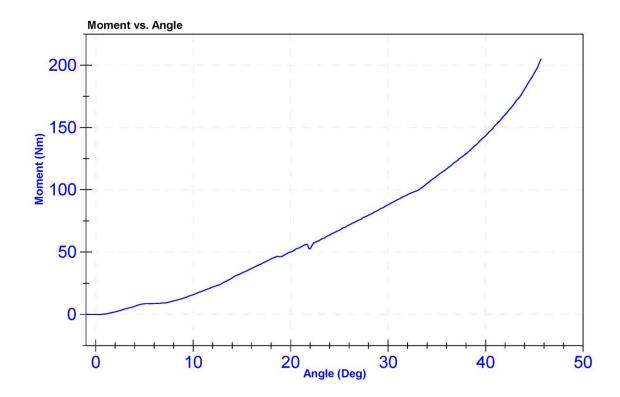
Certification Report Hybrid 3 - 50th Male Hip ROM Left - CFR 572

| ATD Manufacturer | Humanetics | Test Technician | D.Reinhard |
|-------------------|------------|-----------------------|------------|
| ATD Serial Number | 142 | Laboratory Supervisor | K. Brogan |

Results

| Test Parameter | Minimum Specification | Maximum Specification | Unit | Result | Pass/Fail |
|----------------------|--------------------------|-----------------------|-------|--------|-----------|
| Temperature | 18.9 | 25.6 | °C | 21.5 | Pass |
| Humidity | 10 | 70 | % | 65.9 | Pass |
| Average Velocity | 5 | 10 | deg/s | 7.2 | Pass |
| Angle at 203Nm | 40 | 50 | deg | 45.6 | Pass |
| Moment at 30 degrees | 0 | 94.9 | Nm | 88.1 | Pass |

| Channel | Manufacturer | Serial Number | Calibration Date | Calibration Due Date |
|---------------|-------------------|------------------|---------------------|-------------------------|
| Potentiometer | ETI SP22 | DS-0008 | 9/18/2019 | 9/17/2020 |
| Load Cell | Key Trans 2301-02 | LC-115 My | 9/12/2019 | 9/11/2020 |



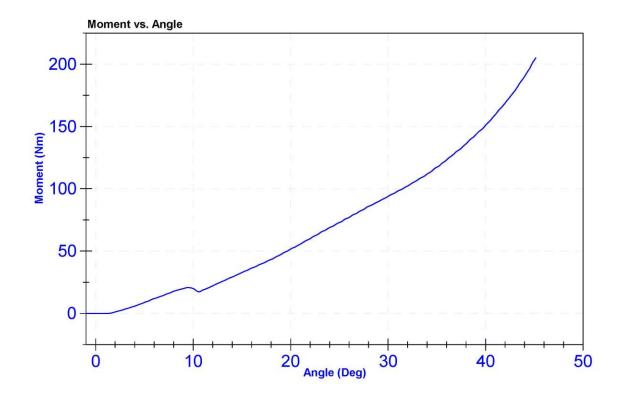
Certification Report Hybrid 3 - 50th Male Hip ROM Right - CFR 572

| ATD Manufacturer | Humanetics | Test Technician | D.Reinhard |
|-------------------|------------|-----------------------|------------|
| ATD Serial Number | 142 | Laboratory Supervisor | K. Brogan |

Results

| Test Parameter | Minimum Specification | Maximum Specification | Unit | Result | Pass/Fail |
|----------------------|-----------------------|-----------------------|-------|--------|-----------|
| Temperature | 18.9 | 25.6 | °C | 20.7 | Pass |
| Humidity | 10 | 70 | % | 57.0 | Pass |
| Average Velocity | 5 | 10 | deg/s | 7.3 | Pass |
| Angle at 203Nm | 40 | 50 | deg | 45.0 | Pass |
| Moment at 30 degrees | 0 | 94.9 | Nm | 94.0 | Pass |

| Channel | Manufacturer | Serial Number | Calibration Date | Calibration Due Date |
|---------------|-------------------|------------------|---------------------|-------------------------|
| Potentiometer | ETI SP22 | DS-0008 | 9/18/2019 | 9/17/2020 |
| Load Cell | Key Trans 2301-02 | LC-115 My | 9/12/2019 | 9/11/2020 |



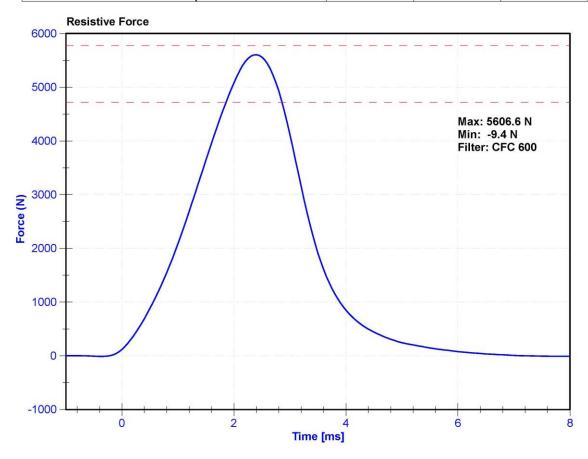
Certification Report Hybrid 3 - 50th Male Knee Impact Right - CFR 572

| ATD Manufacturer | Humanetics | Test Technician | D.Reinhard |
|-------------------|------------|-----------------------|------------|
| ATD Serial Number | 142 | Laboratory Supervisor | K. Brogan |

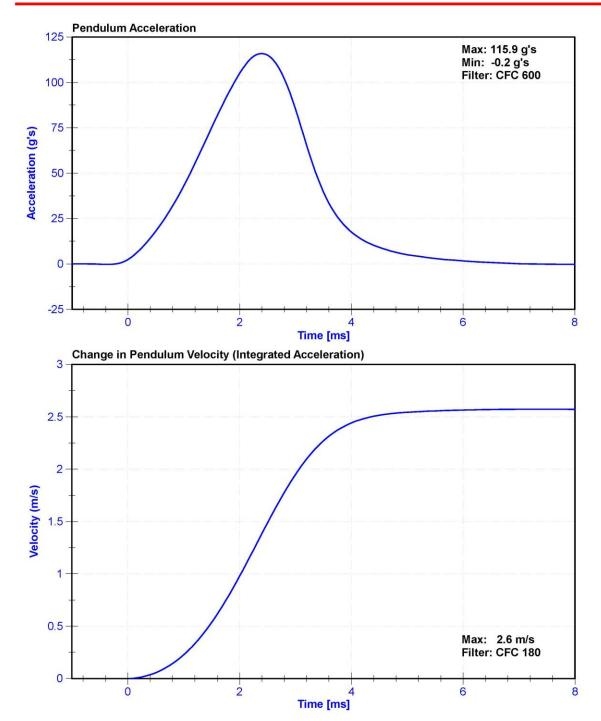
Results

| Test Parameter | Minimum Specification | Maximum Specification | Unit | Result | Pass/Fail |
|-------------------------|--------------------------|-----------------------|------|--------|-----------|
| Temperature | 18.9 | 25.6 | °C | 20.7 | Pass |
| Humidity | 10 | 70 | % | 57 | Pass |
| Velocity | 2.07 | 2.13 | m/s | 2.104 | Pass |
| Maximum Resistive Force | 4720 | 5780 | N | 5606.6 | Pass |

| Channel | Manufacturer | Serial Number | Calibration Date | Calibration Due Date |
|------------------------|--------------|------------------|---------------------|-------------------------|
| Pendulum Accelerometer | MSI 64C-2000 | A279031 | 5/8/2020 | 5/8/2021 |







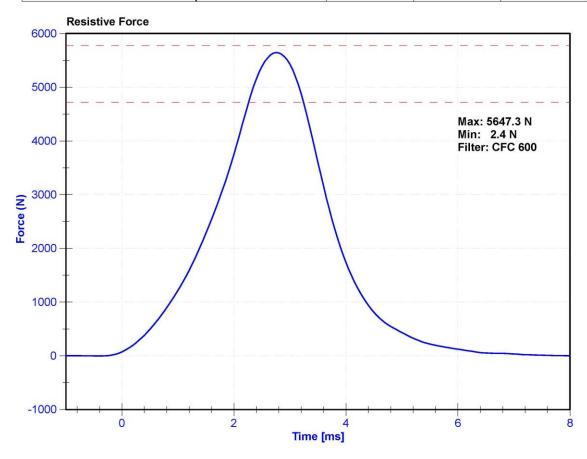
Certification Report Hybrid 3 - 50th Male Knee Impact Left - CFR 572

| ATD Manufacturer | Humanetics | Test Technician | D.Reinhard |
|-------------------|------------|-----------------------|------------|
| ATD Serial Number | 142 | Laboratory Supervisor | K. Brogan |

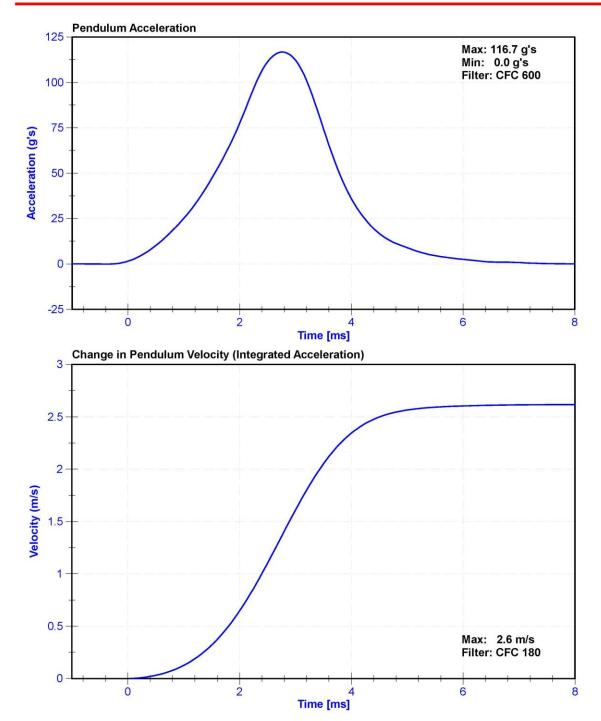
Results

| Test Parameter | Minimum Specification | Maximum Specification | Unit | Result | Pass/Fail |
|-------------------------|--------------------------|-----------------------|------|--------|-----------|
| Temperature | 18.9 | 25.6 | °C | 20.6 | Pass |
| Humidity | 10 | 70 | % | 53 | Pass |
| Velocity | 2.07 | 2.13 | m/s | 2.105 | Pass |
| Maximum Resistive Force | 4720 | 5780 | N | 5647.3 | Pass |

| Channel | Manufacturer | Serial Number | Calibration Date | Calibration Due Date |
|------------------------|--------------|------------------|---------------------|-------------------------|
| Pendulum Accelerometer | MSI 64C-2000 | A279031 | 5/8/2020 | 5/8/2021 |







CALIBRATION TEST RESULTS

POST-TEST

HYBRID III 5TH PERCENTILE FEMALE - PASSENGER ATD

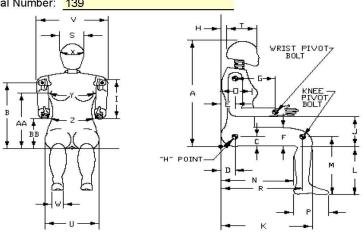
SERIAL NO: 139



External Measurements - Hybrid 3 - 5th Female

Technician: K. Brogan Date: 08/11/2020

Dummy Serial Number: 139



| Symbol | Description | | ication m) | Result (mm) | Pass/Fail |
|--------|--|-----|---------------|----------------|-----------|
| Α | Sitting Height | 775 | 800 | 791 | Pass |
| В | Shoulder Pivot Height | 432 | 457 | 446 | Pass |
| С | H-Point Height | 81 | 86 | 84 | Pass |
| D | H-Point from Backline | 145 | 150 | 146 | Pass |
| E | Shoulder Pivot from Backline | 69 | 84 | 78 | Pass |
| 16 | Thigh Clearance | 119 | 135 | 128 | Pass |
| G | Back of Elbow to Wrist Pivot | 244 | 259 | 254 | Pass |
| Н | Head Back to Backline | 43 | 48 | 45 | Pass |
| Ī | Shoulder to Elbow Length | 277 | 297 | 289 | Pass |
| J | Elbow Rest Height | 183 | 203 | 195 | Pass |
| K | Buttock to Knee Length | 521 | 546 | 542 | Pass |
| L | Popliteal Height | 356 | 376 | 363 | Pass |
| М | Knee Pivot Height | 394 | 419 | 402 | Pass |
| N | Buttock Popliteal Length | 414 | 439 | 425 | Pass |
| 0 | Chest Depth without Jacket | 175 | 191 | 185 | Pass |
| Р | Foot Length (right) | 219 | 234 | 225 | Pass |
| R | Buttock To Knee Pivot Length | 457 | 483 | 475 | Pass |
| S | Head Breadth | 137 | 147 | 143 | Pass |
| Т | Head Depth | 178 | 188 | 182 | Pass |
| U | Hip Breadth | 300 | 315 | 309 | Pass |
| V | Shoulder Breadth | 351 | 366 | 362 | Pass |
| W | Foot Breadth | 79 | 94 | 87 | Pass |
| Х | Head Circumference | 528 | 549 | 535 | Pass |
| Υ | Chest Circumference with Jacket | 851 | 881 | 861 | Pass |
| Z | Waist Circumference | 460 | 790 | 773 | Pass |
| AA | Reference Location (Chest Circumference) | 333 | 358 | 345 | Pass |
| BB | Reference Location (Waist Circumference) | 160 | 170 | 165 | Pass |



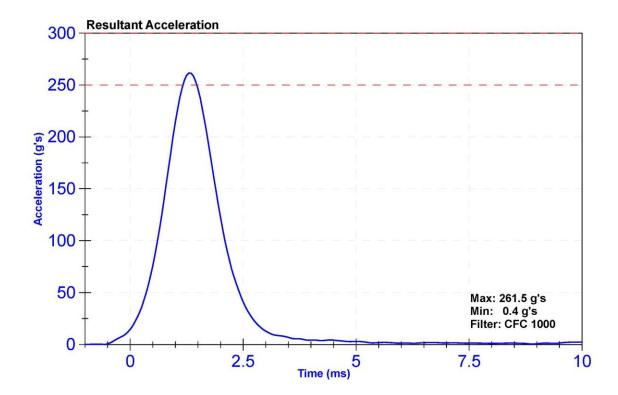
Certification Report Hybrid 3 - 5th Female Head Drop - CFR 572

| ATD Manufacturer | Denton | Test Technician | D.Reinhard |
|-------------------|--------|-----------------------|------------|
| ATD Serial Number | 139 | Laboratory Supervisor | K. Brogan |

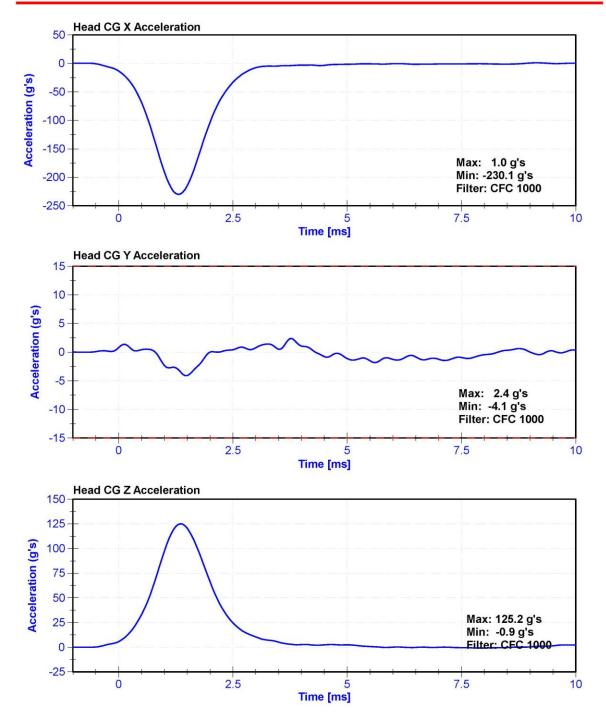
Results

| Test Parameter | Minimum Specification | Maximum Specification | Unit | Result | Pass/Fail |
|------------------------|--------------------------|--------------------------|------|--------|-----------|
| Temperature | 18.9 | 25.6 | °C | 20.6 | Pass |
| Humidity | 10 | 70 | % | 67 | Pass |
| Resultant Acceleration | 250 | 300 | g's | 261.5 | Pass |
| Oscillation | 0 | 10 | % | 2.1 | Pass |
| Lateral Acceleration | -15 | 15 | g's | -4.1 | Pass |

| Channel | Manufacturer | Serial Number | Calibration Date | Calibration Due Date |
|-----------------|----------------|------------------|---------------------|-------------------------|
| X Accelerometer | ENDEVCO 7264CT | AC-P58780 | 4/17/2020 | 10/16/2020 |
| Y Accelerometer | ENDEVCO 7264 | AC-P83320 | 4/17/2020 | 10/16/2020 |
| Z Accelerometer | ENDEVCO 7264CT | AC-P58997 | 4/17/2020 | 10/16/2020 |









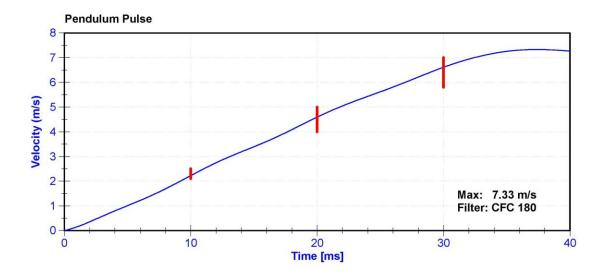
Certification Report Hybrid 3 - 5th Female Neck Flexion - CFR 572

| ATD Manufacturer | Denton | Test Technician | D.Reinhard |
|-------------------|--------|-----------------------|------------|
| ATD Serial Number | 139 | Laboratory Supervisor | K. Brogan |

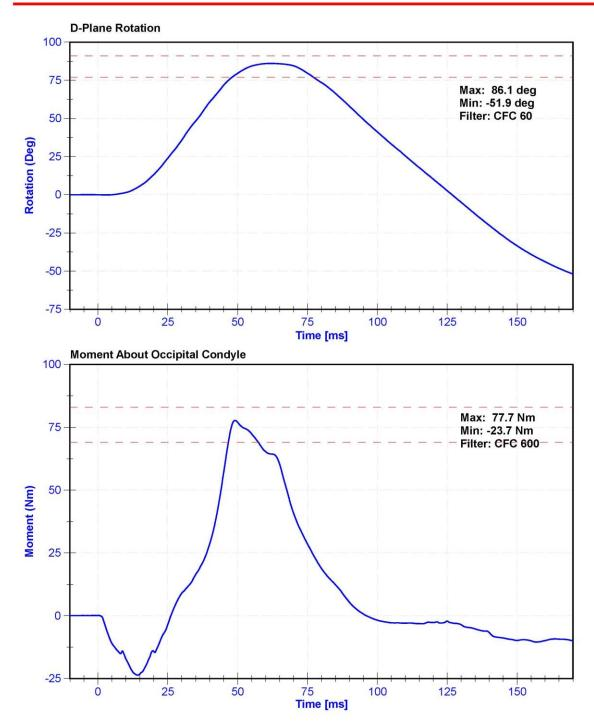
Results

| Test Parameter | Minimum Specification | Maximum Specification | Unit | Result | Pass/Fail |
|-------------------------------------|--------------------------|-----------------------|------|--------|-----------|
| Temperature | 20.6 | 22.2 | °C | 20.8 | Pass |
| Humidity | 10 | 70 | % | 56.0 | Pass |
| Velocity | 6.89 | 7.13 | m/s | 6.958 | Pass |
| Pendulum Impulse at 10ms | 2.1 | 2.5 | m/s | 2.22 | Pass |
| Pendulum Impulse at 20ms | 4.0 | 5.0 | m/s | 4.59 | Pass |
| Pendulum Impulse at 30ms | 5.8 | 7.0 | m/s | 6.61 | Pass |
| Max D Plane Rotation | 77 | 91 | deg | 86.1 | Pass |
| Max Moment During Rotation Interval | 69 | 83 | Nm | 77.7 | Pass |
| Moment Decay to 10.0 Nm | 80 | 100 | ms | 86.8 | Pass |

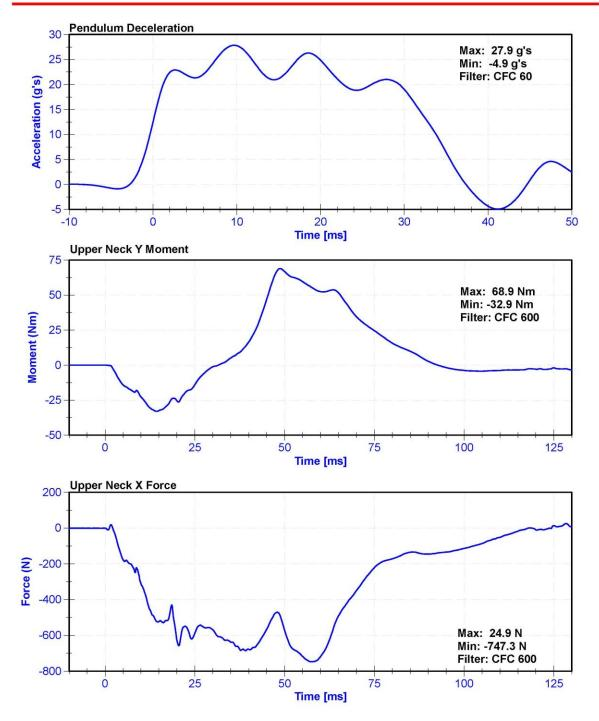
| Channel | Manufacturer | Serial Number | Calibration Date | Calibration Due Date |
|------------------------|----------------|------------------|---------------------|-------------------------|
| Pendulum Accelerometer | ENDEVCO 7231CT | AC-AH5M9 Pend | 1/30/2020 | 1/29/2021 |
| Pendulum Potentiometer | ETI SP22G | DS-LABPOT1 | 9/13/2019 | 9/12/2020 |
| Condyle Potentiometer | ETI SP22G | DS-LABPOT2 | 9/13/2019 | 9/12/2020 |
| Upper Neck Load Cell | Denton 1716A | LC-1916Fx | 10/3/2019 | 10/2/2020 |











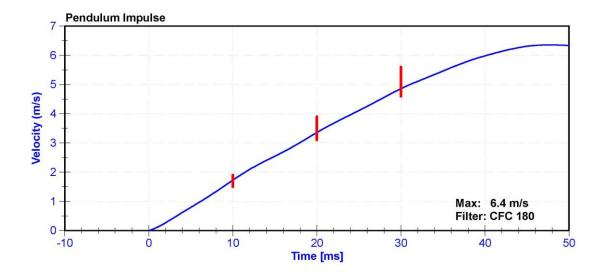
Certification Report Hybrid 3 - 5th Female Neck Extension - CFR 572

| ATD Manufacturer | Denton | Test Technician | D.Reinhard |
|-------------------|--------|-----------------------|------------|
| ATD Serial Number | 139 | Laboratory Supervisor | K. Brogan |

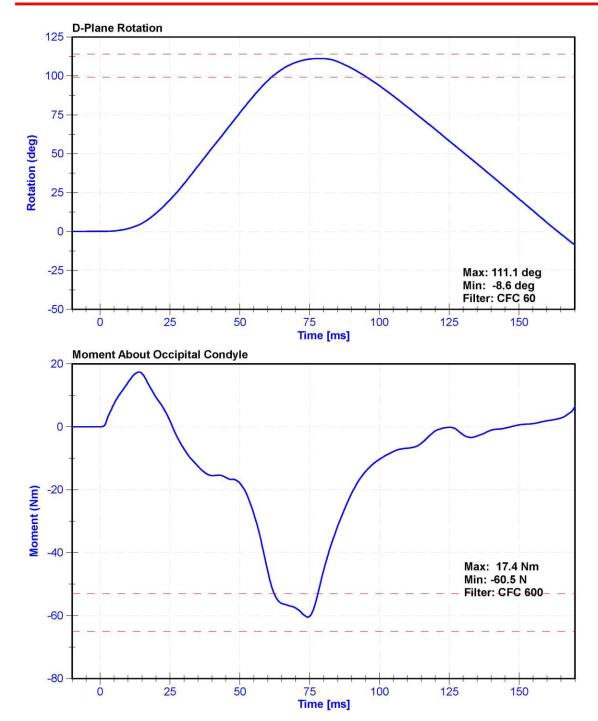
Results

| Test Parameter | Minimum Specification | Maximum Specification | Unit | Result | Pass/Fail |
|---------------------------------|--------------------------|-----------------------|------|--------|-----------|
| Temperature | 20.6 | 22.2 | °C | 20.8 | Pass |
| Humidity | 10 | 70 | % | 57.0 | Pass |
| Velocity | 5.95 | 6.19 | m/s | 6.046 | Pass |
| Pendulum Impulse at 10ms | 1.5 | 1.9 | m/s | 1.73 | Pass |
| Pendulum Impulse at 20ms | 3.1 | 3.9 | m/s | 3.36 | Pass |
| Pendulum Impulse at 30ms | 4.6 | 5.6 | m/s | 4.86 | Pass |
| D Plane Rotation | 99 | 114 | deg | 111.1 | Pass |
| Moment During Rotation Interval | -65 | -53 | Nm | -60.5 | Pass |
| Moment Decay to -10Nm | 94 | 114 | ms | 100.6 | Pass |

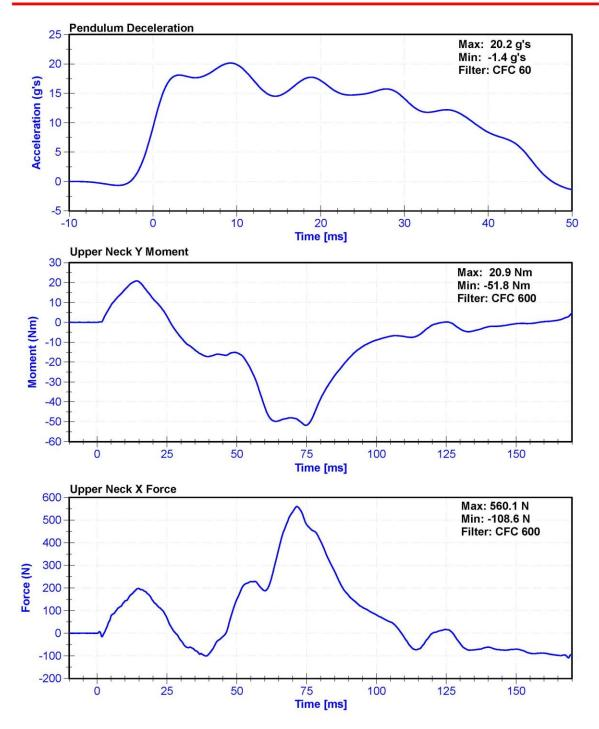
| Channel | Manufacturer | Serial Number | Calibration Date | Calibration Due Date |
|------------------------|----------------|------------------|---------------------|-------------------------|
| Pendulum Accelerometer | ENDEVCO 7231CT | AC-AH5M9 Pend | 1/30/2020 | 1/29/2021 |
| Pendulum Potentiometer | ETI SP22G | DS-LABPOT1 | 9/13/2019 | 9/12/2020 |
| Condyle Potentiometer | ETI SP22G | DS-LABPOT2 | 9/13/2019 | 9/12/2020 |
| Upper Neck Load Cell | Denton 1716A | LC-1916Fx | 10/3/2019 | 10/2/2020 |











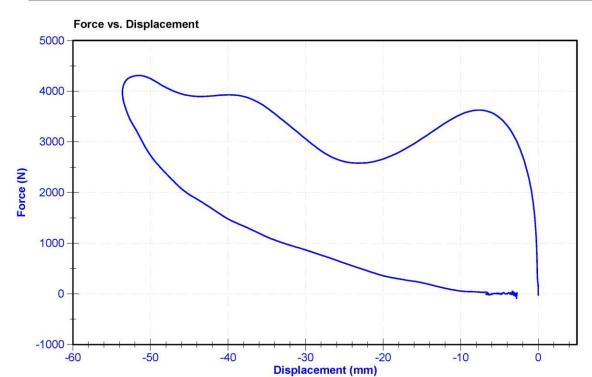
Certification Report Hybrid 3 - 5th Female Thorax Impact - CFR 572

| ATD Manufacturer | Denton | Test Technician | D.Reinhard |
|-------------------|--------|-----------------------|------------|
| ATD Serial Number | 139 | Laboratory Supervisor | K. Brogan |

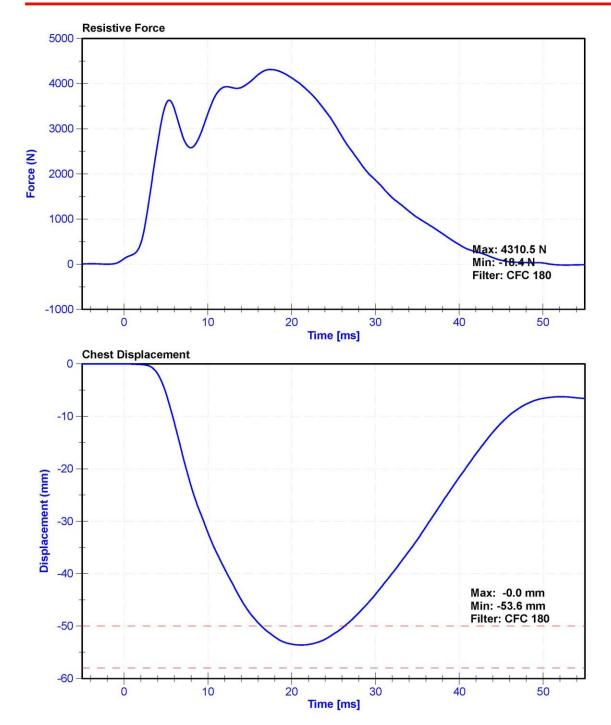
Results

| Test Parameter | Minimum Specification | Maximum Specification | Unit | Result | Pass/Fail |
|--------------------------------------|--------------------------|-----------------------|------|--------|-----------|
| Temperature | 20.6 | 22.2 | °C | 20.8 | Pass |
| Humidity | 10 | 70 | % | 64 | Pass |
| Velocity | 6.59 | 6.83 | m/s | 6.641 | Pass |
| Chest Deflection | -58 | -50 | mm | -53.6 | Pass |
| Maximum Resistive Force (50 to 58mm) | 3900 | 4400 | N | 4310.5 | Pass |
| Maximum Resistive Force (18 to 50mm) | 0 | 4600 | N | 4243.6 | Pass |
| Hysteresis | 69 | 85 | % | 71.4 | Pass |

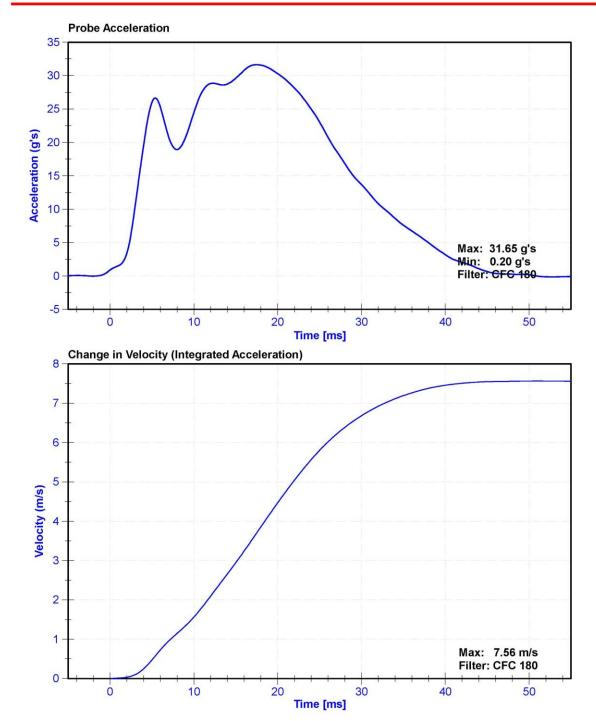
| Channel | Manufacturer | Serial Number | Calibration Date | Calibration Due Date |
|------------------------|--------------|------------------|---------------------|-------------------------|
| Pendulum Accelerometer | MSI 64C-2000 | A279031 | 5/8/2020 | 5/8/2021 |
| Chest Potentiometer | SERVO H3CD | DS-503 | 8/3/2020 | 2/1/2021 |













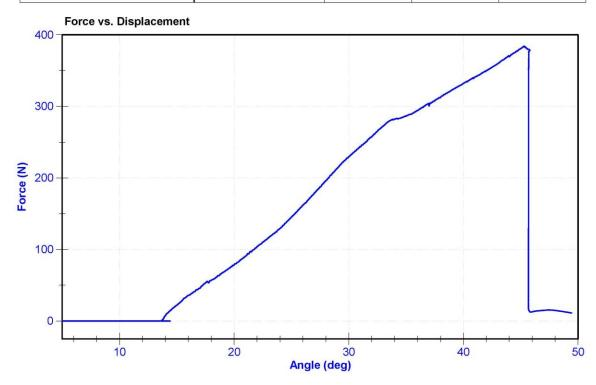
Certification Report Hybrid 3 - 5th Female Torso Flexion - CFR 572

| ATD Manufacturer | Denton | Test Technician | D.Reinhard |
|-------------------|--------|-----------------------|------------|
| ATD Serial Number | 139 | Laboratory Supervisor | K.Brogan |

Results

| Test Parameter | Minimum Specification | Maximum Specification | Unit | Result | Pass/Fail |
|----------------------------------|--------------------------|--------------------------|------|--------|-----------|
| Temperature | 18.6 | 25.6 | °C | 20.8 | Pass |
| Humidity | 10 | 70 | % | 58 | Pass |
| Initial Angle | 0 | 20 | deg | 13.4 | Pass |
| Force at 45 Degrees | 320 | 390 | N | 384.1 | Pass |
| Return Angle Relative to Initial | 0 | 8 | deg | 2.6 | Pass |

| Channel | Manufacturer | Serial Number | Calibration Date | Calibration Due Date |
|---------------|-------------------|------------------|---------------------|-------------------------|
| Potentiometer | Rieker N4C-1 | DS-13051548 | 2019-12-09 | 2020-12-08 |
| Load Cell | Interface SML-200 | LC-493319 | 2020-01-10 | 2021-01-09 |



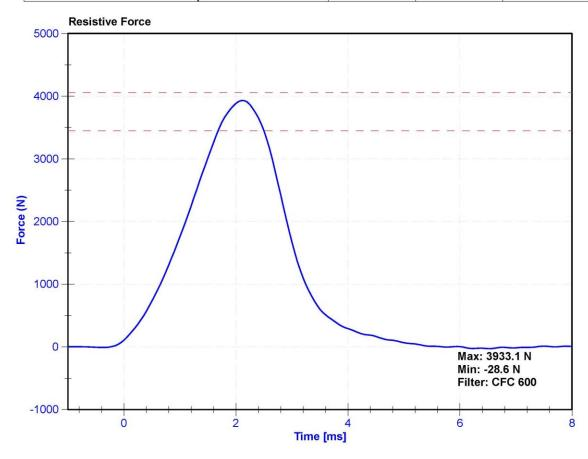
Certification Report Hybrid 3 - 5th Female Knee Impact Left - CFR 572

| ATD Manufacturer | Denton | Test Technician | D.Reinhard |
|-------------------|--------|-----------------------|------------|
| ATD Serial Number | 139 | Laboratory Supervisor | K.Brogan |

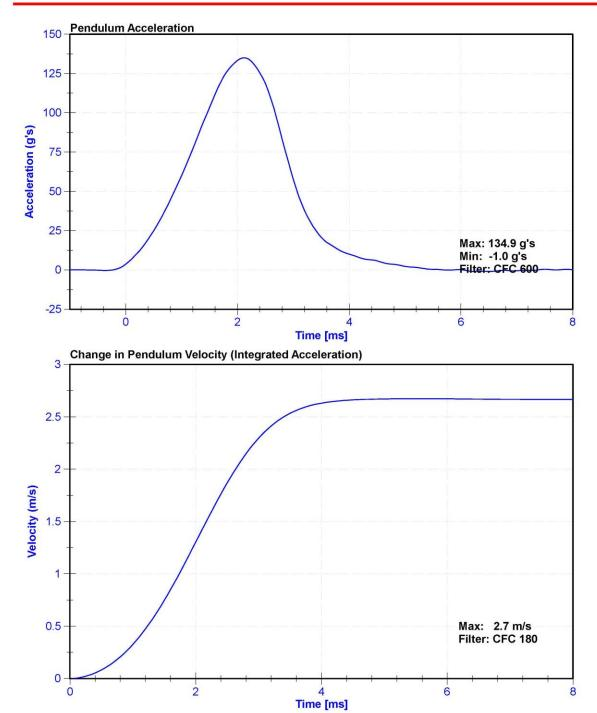
Results

| Test Parameter | Minimum Specification | Maximum Specification | Unit | Result | Pass/Fail |
|-----------------|--------------------------|--------------------------|------|--------|-----------|
| Temperature | 18.9 | 25.6 | °C | 20.7 | Pass |
| Humidity | 10 | 70 | % | 57.0 | Pass |
| Velocity | 2.07 | 2.13 | m/s | 2.126 | Pass |
| Resistive Force | 3450 | 4060 | N | 3933.1 | Pass |

| Channel | Manufacturer | Serial Number | Calibration Date | Calibration Due Date |
|------------------------|--------------|------------------|---------------------|-------------------------|
| Pendulum Accelerometer | MSI 64C-2000 | A279031 | 5/8/2020 | 5/8/2021 |







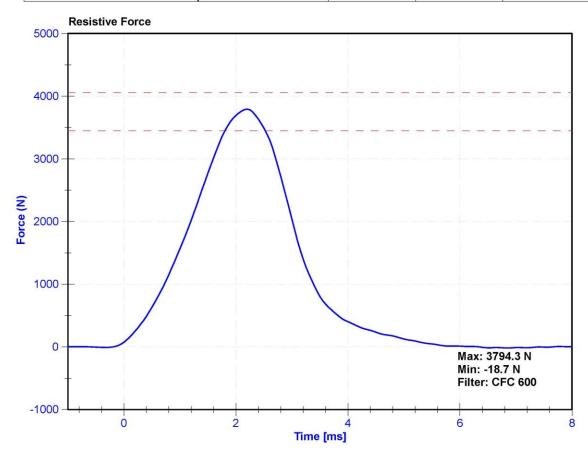
Certification Report Hybrid 3 - 5th Female Knee Impact Right - CFR 572

| ATD Manufacturer | Denton | Test Technician | D.Reinhard |
|-------------------|--------|-----------------------|------------|
| ATD Serial Number | 139 | Laboratory Supervisor | K. Brogan |

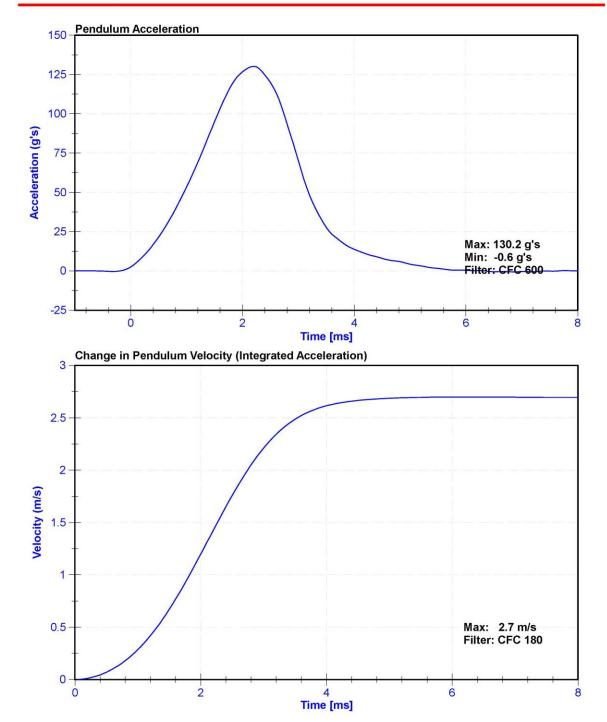
Results

| Test Parameter | Minimum Specification | Maximum Specification | Unit | Result | Pass/Fail |
|-----------------|--------------------------|--------------------------|------|--------|-----------|
| Temperature | 18.9 | 25.6 | °C | 20.7 | Pass |
| Humidity | 10 | 70 | % | 57.0 | Pass |
| Velocity | 2.07 | 2.13 | m/s | 2.124 | Pass |
| Resistive Force | 3450 | 4060 | N | 3794.3 | Pass |

| Channel | Manufacturer | Serial Number | Calibration Date | Calibration Due Date | |
|------------------------|--------------|------------------|---------------------|----------------------|--|
| Pendulum Accelerometer | MSI 64C-2000 | A279031 | 5/8/2020 | 5/8/2021 | |







APPENDIX D

DUMMY CALIBRATION AND PERFORMANCE VERIFICATION DATA

Table 1 – Driver Dummy Instrumentation

| Instrumentation | | Axis/Location | Hybrid III 50 th S/N: | | | |
|----------------------------|---------------------|-------------------------|----------------------------------|----------------------|------------------|--|
| | | | Serial Number | Manufacturer | Calibration Date | |
| | | Х | P51681 | ENDEVCO | 4/17/2020 | |
| | Primary | Y | P64151 | ENDEVCO | 4/17/2020 | |
| Lload Appelaramentara | | Z | P52114 | ENDEVCO | 4/17/2020 | |
| Head Accelerometers | | X | P58833 | ENDEVCO | 4/17/2020 | |
| | Redundant | Y | P58905 | ENDEVCO | 4/17/2020 | |
| | | Z | P63996 | ENDEVCO | 4/17/2020 | |
| Head Angular Rate Sensors | | Х | ARS15217 | DTS PRO-8K 2KHz | 2/21/2020 | |
| | | Y | ARS15697 | DTS PRO- 18K 2KHz | 2/21/2020 | |
| | | Z | ARS15696 | DTS PRO- 18K 2KHz | 2/21/2020 | |
| Upper Neck Load Cell | | FX, Fy, Fz MX,MY, MZ | LC-280FxGFE | Denton | 10/3/2019 | |
| | | X | AC-P51994 | ENDEVCO | 5/15/2020 | |
| | Primary | Y | AC-P51991 | ENDEVCO | 5/15/2020 | |
| Chest Accelerometers | | Z | AC-P49185 | ENDEVCO | 5/15/2020 | |
| Chest Accelerometers | Redundant | X | AC-P51713 | ENDEVCO | 5/15/2020 | |
| | | Y | AC-P68059 | ENDEVCO | 5/15/2020 | |
| | | Z X | AC-P78824 | ENDEVCO | 5/15/2020 | |
| Chest Potentiome | Chest Potentiometer | | DS-142 | Servo | 6/23/2020 | |
| | | X | AC-P58800 | ENDEVCO | 4/17/2020 | |
| Pelvis Accelerome | ter | Y | AC-P52157 | ENDEVCO | 4/17/2020 | |
| | | Z | AC-P52156 | ENDEVCO | 4/17/2020 | |
| Femur Load Cells - Left | Primary | Z | LC-115-1 Fz | Denton | 10/3/2019 | |
| Femul Load Cells - Left | Redundant | Z | LC-115-2 Fz | Denton | 10/3/2019 | |
| Femur Load Cells - Right | Primary | Z | LC-DI4210FZ1 | Denton | 10/3/2019 | |
| | Redundant | Z | LC-DI4210FZ2 | Denton | 10/3/2019 | |
| Tibia Load Cells - Left | Upper | MX, MY, FZ | LC-404Fx | Denton | 9/25/2019 | |
| | Lower | MX, MY, FZ | LC-396Fz | Denton | 9/25/2019 | |
| Tibia Load Cells – Right | Upper | MX, MY, FZ | LC-364Fz | Denton | 10/3/2019 | |
| | Lower | MX, MY, FZ | 36440364 FZ | Denton | 9/25/2019 | |
| Foot Accelerometers - Left | Rear | Х | AC-P50084 | ENDEVCO | 4/20/2020 | |
| | Front | Z | AC-P58779 | ENDEVCO | 4/20/2020 | |
| Foot Accelerometers - | Rear | Х | AC-P51872 | ENDEVCO | 4/20/2020 | |
| Right | Front | Z | AC-P58893 | ENDEVCO | 4/20/2020 | |
| • | Lap | | NA | NA | NA | |
| Seat belt Load Cells | Shoulder | | NA | NA | NA | |

Table 2 – Front Passenger Dummy Instrumentation

| Instrumentation | | Axis/Location | Hybrid III 5 th S/N: | | | |
|-----------------------------|---------------------|-------------------------|---------------------------------|----------------------|------------------|--|
| | | | Serial Number | Manufacturer | Calibration Date | |
| | | X | AC-P58780 | ENDEVCO | 4/17/2020 | |
| Head Assalansastans | Primary | Υ | AC-P83320 | ENDEVCO | 4/17/2020 | |
| | | Z | AC-P58997 | ENDEVCO | 4/17/2020 | |
| Head Accelerometers | | Х | AC-P58998 | ENDEVCO | 4/17/2020 | |
| | Redundant | Y | AC-P58749 | ENDEVCO | 4/17/2020 | |
| | | Z | AC-P71292 | ENDEVCO | 4/17/2020 | |
| Head Angular Rate Sensors | | Х | ARS15684 | DTS PRO- 18K 2KHz | 2/21/2020 | |
| | | Y | ARS15691 | DTS PRO- 18K 2KHz | 2/21/2020 | |
| | | Z | ARS15220 | DTS PRO- 8K 2KHz | 2/21/2020 | |
| Upper Neck Load Cell | | FX, Fy, Fz MX,MY, MZ | LC-1916Fx | Denton | 10/3/2019 | |
| | | Χ | AC-P51965 | ENDEVCO | 4/15/2020 | |
| | Primary | Y | AC-P23904 | ENDEVCO | 4/15/2020 | |
| Chest Accelerometers | | Z | AC-P50062 | ENDEVCO | 4/15/2020 | |
| Chest Accelerometers | Redundant | X | AC-P52007 | ENDEVCO | 4/15/2020 | |
| | | Υ | AC-P51259 | ENDEVCO | 4/15/2020 | |
| | | Z X | AC-P58981 | ENDEVCO | 4/14/2020 | |
| Chest Potentiomet | Chest Potentiometer | | DS-503 | SERVO | 8/3/2020 | |
| | | Х | AC-P58912 | ENDEVCO | 4/14/2020 | |
| Pelvis Acceleromet | ter | Υ | AC-P51220 | ENDEVCO | 4/14/2020 | |
| | | Z | AC-P82759 | ENDEVCO | 4/14/2020 | |
| Femur Load Cells - Left | Primary | Z | LC-118Fz1 | Denton | 10/3/2019 | |
| Femul Load Cells - Left | Redundant | Z | LC-118Fz2 | Denton | 10/3/2019 | |
| Femur Load Cells - Right | Primary | Z | LC-117Fz1 | Denton | 10/3/2019 | |
| | Redundant | Z | LC-117Fz2 | Denton | 10/3/2019 | |
| Tibia Load Cells - Left | Upper | MX, MY, FZ | 36430362-FZ | Denton | 10/3/2019 | |
| | Lower | MX, MY, FZ | 36440674-FZ | Denton | 10/3/2019 | |
| Tibia Load Cells – Right | Upper | MX, MY, FZ | 36430486-FX | Denton | 10/3/2019 | |
| | Lower | MX, MY, FZ | 36440495-FZ | Denton | 10/3/2019 | |
| Foot Accelerometers - Left | Rear | X | AC-P82750 | ENDEVCO | 5/19/2020 | |
| | Front | Z | AC-P64006 | ENDEVCO | 4/15/2020 | |
| Foot Appelonomentum Divisi | Rear | X | AC-P78669 | ENDEVCO | 4/15/2020 | |
| Foot Accelerometers - Right | Front | Z | AC-P52054 | ENDEVCO | 4/15/2020 | |
| Coot holt I and Calla | Lap | | NA | NA | NA | |
| Seat belt Load Cells | Shoulder | | NA | NA | NA | |

Table 3 – Vehicle Instrumentation

| Instrumentation | | | Axis | Serial Number | Manufacturer | Calibration Date |
|---|--------|-----------|------|---------------|---------------|---------------------|
| Crossmember/Rear Seat Accelerometers | Left | Primary | Х | A280965 | MSI 1201-1000 | 5/5/2020 |
| | | | Z | A315882 | MSI 1201-1000 | 5/1/2020 |
| | | Redundant | Х | A281003 | MSI 1201-1000 | 5/6/2020 |
| | Right | Primary | Х | A315101 | MSI 1201-1000 | 3/30/2020 |
| | | | Z | A315998 | MSI 1201-1000 | 3/31/2020 |
| | | Redundant | Х | A315125 | MSI 1201-1000 | 4/1/2020 |
| Engine Accelerometers | Тор | | Х | A315798 | MSI 1201-1000 | 3/31/2020 |
| | Bottom | | Х | A315738 | MSI 1201-1000 | 3/30/2020 |